




Internship Program











55+ Hours of Online Training



1:1 Live Mentoring



Career,Interview and Internship guidance



Learn 8+ Technologies



Learn from Industry Experts




Create your own hands-on Project



Intern with us









Salient Features of This Internship Program

- 1 55+ Hours of Live Intensive Training
- 2 15+ Hours of Hands-on Assignments and Projects
- 3 Career, interview, internship and Placement guidance
- 4 Lifetime Access to Latest Content
- Learn from the Experts
- 6 24X7 Support through Discussion form





Who are we?

TCR Innovation is a career platform for Students and Learners where they are provided with practical opportunities, Industrial Training Programs and Internships.

Mentor

Mentor is an Industrial Expert with an experience of more than 15+ Years and his students are part of Reputed Companies such as:



Android App Development with Kotlin

Part 1

Introduction to Mobile Apps

Why we Need Mobile Apps

- Different Kinds of Mobile Apps
- · What is Android?
- Android Features
- Brief Discussion on Java Programming
- · Configuring Android Stack
- Setting up Android Studio

Android Architecture


Overview of Android Stack

- Android Features
- Introduction to OS layers
- Overview of Android Stack
- Linux Kernel
- Libraries
- · Android Runtime
- · Application Framework
- Dalvik VM

Creating Android Application

Creating Android Project

- Debugging Application through DDMS
- Setting up environment
- AVD Creation
- · Executing Project on Android Screen
- Creating your first project
- · The manifest file
- · Layout resource
- Running your app on Emulator



Android App Development with Kotlin

Part 2

Android Components

- Activities
- Services
- Broadcast Receivers
- Content Providers

Building UI with Activities


- Activities Views, layouts and Common UI components
- Creating UI through code and XML
- Activity lifecycle
- Intents
- · Communicating data among Activities

Advanced UI

- Selection components (GridView, ListView, Spinner)
- · Adapters, Custom Adapters
- Complex UI components
- Menus

Notifications

- Toast, Custom Toast
- Dialogs
- · Status bar Notifications



Android App Development with Kotlin

Part 3

Styles And Themes

- · Creating and Applying simple Style
- Inheriting built-in Style and User defined style
- · Using Styles as themes
- · Resources and Assets
- Android Resource
- Using resources in XML and code

Multithreading


- Using Kotlin Multithreading classes
- AsyncTask

Data Storage

- Shared Preferences
- · Android File System
- Internal storage
- External storage
- SQLite
- o Introducing SQLite
- o SQLiteOpenHelper and creating a database
- o Opening and closing a database
- o Working with cursors Inserts, updates, and deletes

Services

- · Overview of services in Android
- Implementing a Service
- Service lifecycle



Android App Development with Kotlin

Part 4

Intent, Intent Filters and Broadcast Receivers

- · Role of filters
- Intent-matching rules
- · Filters in your manifest
- · Filters in dynamic Broadcast Receivers
- · Creating Broadcast receiver
- Receiving System Broadcast
- · Registering Broadcast receiver through

Content Providers

- · Accessing built in content providers
- · Content provider MIME types
- Searching for content
- · Adding, changing, and removing content
- Creating content provider
- Working with content files

Multimedia in Android

- · Multimedia Supported audio formats
- · Simple media playback
- · Supported video formats
- · Simple video playback

Location Based Services and Google Maps

- Using Location Based Services
- Finding current location and listening for changes in location
- · Working with Google Maps
- · Showing google map in an Activity




Android App Development with Kotlin

Part 5

Deployment of App Play Store

- Creating and deployment
- Analysing app
- Android Market/App Store
- Securing Android app





Additional skills You will learn






Improved communication skills

Interview cracking

Resume building

Leadership skills



Intership Project report

You will create a project report on your final internship project

- What have we learnt
- How can be these applied in realtime
- Projects

CERTIFICATION& REGISTRATION



CERTIFICATE

Training Completion Certificate

Internship Certificate

Letter of recommendation

Appreciation certificate

Internship Program Registration

Duration of the internship program: 2 Months

How to Register & Fees:

Step 1: Attend the free orientation to get the detailed information about our internship program.

Step 2: Final Registration Form will be provided and fees will be disclosed in the orientation itself.