Location Facts & Demographics

Demographics are determined by a 10 minute drive from 151 SW 24th Ave, Owatonna, MN 55060



Owatonna, MN

POPULATION

26,614

AVG. HHSIZE

2.50

MEDIAN HHINCOME

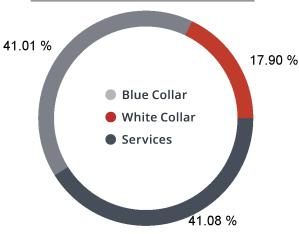
\$55,179

HOME OWNERSHIP



8,051 Owners:

EMPLOYMENT



49.70 % **Employed**

Unemployed

EDUCATION

33.58 % High School Grad:

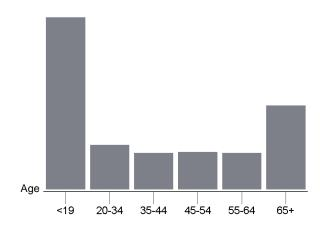
> 24.01 % Some College:

> > 7.17 % Associates:

23.53 % Bachelors:

GENDER & AGE



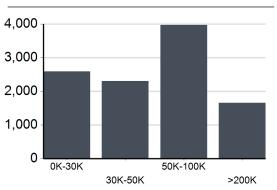


RACE & ETHNICITY

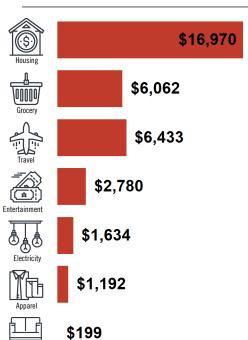
| 77.16 % | White: |
|---------------|--------------------|
| 0.21 % | Asian: |
| 0.21 % | Native American: |
| 0.02 % | Pacific Islanders: |
| 6.36 % | African-American: |
| 10.78 % | Hispanic: |
| 5.26 % | Two or More Races: |

Catylist Research

INCOME BY HOUSEHOLD



HH SPENDING



| 77.16 % | White: |
|---------|--------------------|
| 0.21 % | Asian: |
| 0.21 % | Native American: |
| 0.02 % | Pacific Islanders: |
| 6.36 % | African-American: |
| 10.78 % | Hispanic: |
| 5 26 % | Two or Moro Pacce: |

\$375