# EPMCPA - OneStream SQL Data Integration, Reporting & Dashboards

OneStream SQL Data Integration & Reporting	2
OneStream SQL Experience Overview	
OneStream SQL Reports & Dashboard Illustrations	3
SQL Summary / Detail Dashboard Reports	3
Account & Project Mapping Reports	4
Financial Close - Data Load Mapping Exception Report	4
Journal Entry Reports	5
Intercompany Elimination Matching Reports	5
BI Contribution Margin Report Package	6

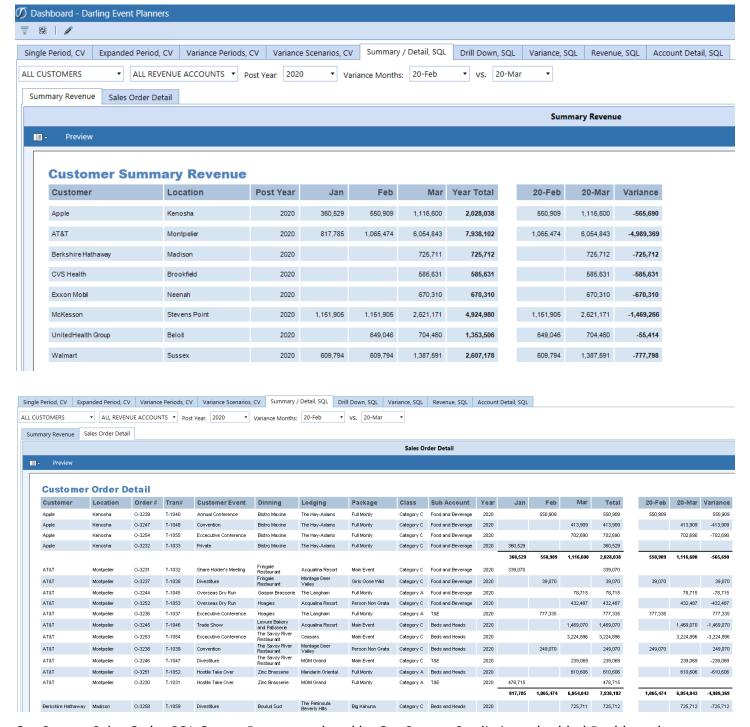
# **OneStream SQL Data Integration & Reporting**

## OneStream SQL Experience Overview

Database	Data Source	OneStream SQL Component	OneStream User Reporting			
<ul><li>SQL Server</li></ul>	JD Edwards ERP Tables	AR, AP & GL Transactions OneStream SQL Query	OneStream Report Studio Dashboard Reports. Alternative to Cube View Drill- Down.			
	Sales Order Data Warehouse	Pivot Periods into Columns	OneStream Report Studio Dashboard Reports. Variance Reports. Single-Click Drill-Down to Detail rows and attribute columns.			
			(see Illustration on following page)			
	OneStream SQL Tables	Complex OneStream SQL Query joining OneStream Stage Source & Target Tables	OneStream Sys Admin Data Validation & Mapping Exception Report. Key Financial Close Component for automated Data Load. Summary & Detail Report for trouble shooting GL Issues.			
		Data Mapping OneStream SQL Query	OneStream Account Mapping report for Controllers			
		Journal Entry Header & Detail complex OneStream SQL Query	OneStream Journal Entry Reports / Internal & Audit			
		OneStream Intercompany Method SQL Query	Formatted Intercompany Matching Report			
		OneStream Relational Blend People Planning SQL Query	Employee Utilization BI Report Package and Charts			
SQL Server (Azure)	Data Warehouse	OneStream SQL Business Rule: MS Dynamics, SAP & JD Edwards GL Data Load	OneStream Cube Views, drill-down to transaction detail			
■ Oracle	Oracle EBS ERP Tables	OneStream SQL Business Rule: GL Data Load and	OneStream Cube Views, drill-down to transaction detail.			
		Sales Order Detail Load				
	Oracle Data Warehouse	OneStream SQL Business Rule: SQL Transaction Data Load to OneStream	OneStream Standard Cost vs. Actual Costs Variance Cube Views			

### **OneStream SQL Reports & Dashboard Illustrations**

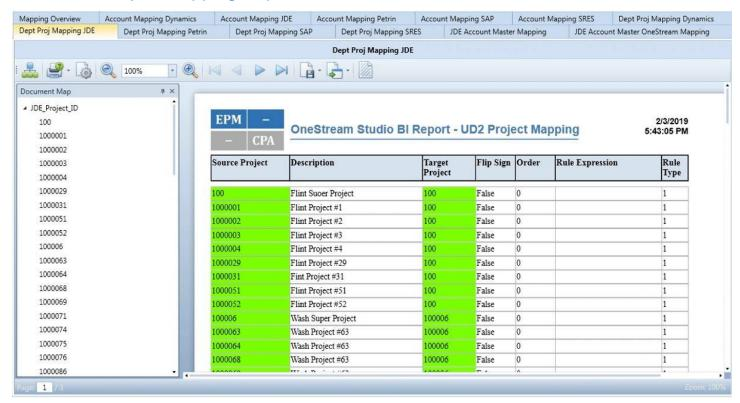
#### SQL Summary / Detail Dashboard Reports



OneStream Sales Order SQL Query: Report rendered by OneStream Studio in embedded Dashboards.

- The OneStream Summary Revenue Report returns a single summary Revenue row for All Customers, for Periods in the Year 2020 and Variance Periods 20-Feb vs. 20-Mar.
- The Sales Order Detail Report shares the data filter with the Summary Revenue Report. Selecting the Order Detail Tab essentially performs a single-click data drill-down.
- As Illustrated above, the Order Detail has many rows for All Customers, for Periods in the Year 2020 and Variance Periods 20-Feb vs. 20-Mar. The additional detail in rows and attribute columns provide Insight into the Feb vs. Mar Variance.

#### **Account & Project Mapping Reports**



SQL Query of OneStream Mapping. Report rendered by OneStream Studio in embedded Dashboards.

- Developed to provide insight into all mapping. Requested by subsidiary controllers to understand how their financials were mapped in OneStream.
- Primary benefit was to replace system admin static mapping exports to Excel. Realtime insight helped correct mapping errors and improve end user acceptance by non-corporate users.

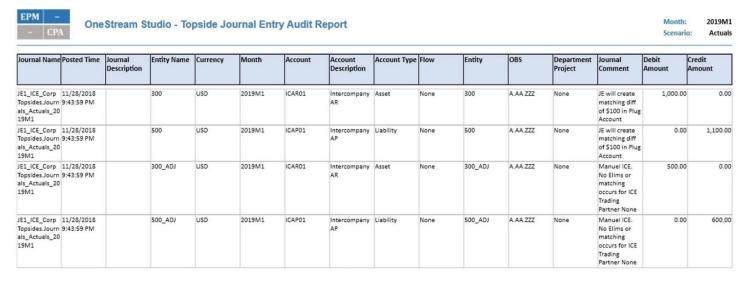
### Financial Close - Data Load Mapping Exception Report

OneStream Studio BI Report - Data Mapping Exceptions											2/1/2019 8:55
Source ERP Data Load  OneStream Mapped Data Load											
		GL Object Account.Subsidiary	Business Unit	Trading Partner	OBS Code	Department / Project	Account	Entity	Trading Partner	UD1	UD2
1/12/2019	JDE	231010.KY	110A	None	A.AA.XXX	None	Missing	110A	None	A.AA.XXX	None
1/12/2019	JDE	4001111.NY	11000090A	None	A.AA.XXX	903A	GWB01	11000A	None	A.AA.XXX	Missing
1/13/2019	JDE	400111.ID	800000001A	None	c.oc.ccc	100A	IWB01	Missing	None	c.oc.ccc	100A
1/13/2019	JDE	300001.CA	700A	None	S.IC.XXX	999A	Rev01	700A	None	Missing	999A
1/13/2019	JDE	300002.CA	8000001101A	None	S.IN.SSS		Rev01	Missing	None	S.IN.SSS	Missing

OneStream SQL Query joining OneStream Stage Source & Target Tables: Report rendered by OneStream Studio in embedded Dashboards.

- Provide all users with insight into overnight data load exceptions. I.e. Illustrated is the summary version that shows source data members that have no mapping in OneStream.
- The detail version shows individual records with balances that did not load. Proved to be very helpful to research GL issues.

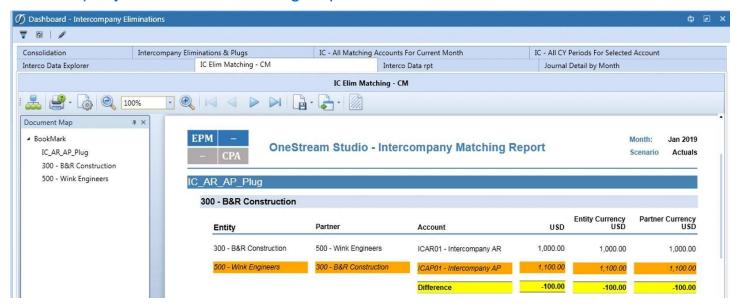
#### Journal Entry Reports



OneStream SQL (Method) Query: Report rendered by OneStream Studio in embedded Dashboards.

Multiple versions; internal / external (audit)

## Intercompany Elimination Matching Reports

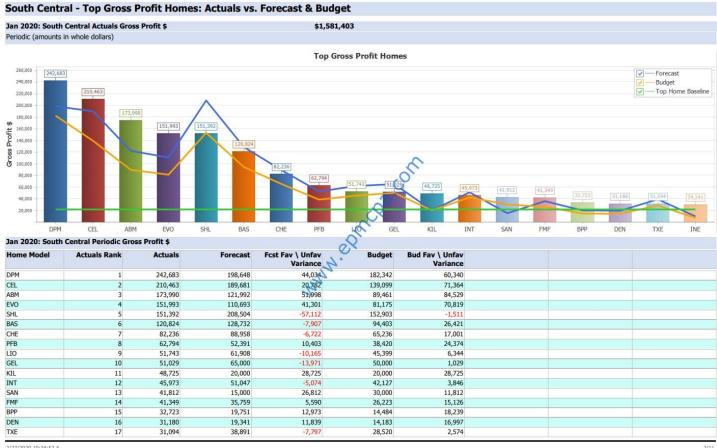


OneStream SQL (Method) Query: Report rendered by OneStream Studio in embedded Dashboards.

- Supplement the OneStream default report with an exception matching report. I.e. No records if all transactions are matched.
- Trading partners highlighted in amber.
- Differences highlighted in yellow.
- Document Bookmark navigation control enables uses to select page by Entity.

#### BI Contribution Margin Report Package





OneStream Studio Report Package: SQL and OneStream Cube View data integration.

- 1. Darling Modular Homes Total Margin \$ & %
  - o Top Margin \$ Modular Homes
- 2. South Central Division
  - Chart All projects exceeding baseline Gross Profit
  - Variance Report All South Central Projects Ranked by Actuals Gross Profit \$.

2/1