Enterprise Performance Management





Hyperion Enterprise Performance Management - Overview

Users Log into One System for Financial Consolidation, Planning and Reporting.

- ✓ Legal Entity Consolidation.
- Multi-Dimensional Intercompany Eliminations.
- GAPP Financial Statements and Operational Reporting.
- ✓ Real-Time Forecast Input and Consolidation.
- ✓ Rolling Forecasts with Versioning and Budget \ Forecast Variance Reporting.
- ✓ Pre-Defined Metric Calculations.
- ✓ Self-Serve Reporting & Analysis.
- ✓ Archive Options for Re-Orgs.
- ✓ Automated Hyperion Process Re-Loads Current & Prior Year GL Balances Every Hour.
 - ✓ Adds New Accounts, Entities, Divisions, etc...
 - ✓ Five Minute Load and Consolidation Process.
 - ✓ No IT or System Administration Required.
 - ✓ Optional Load of Balances from Multiple GLs. (Mergers and Acquisitions).
- ✓ MS Excel Reporting with Hyperion Smart View Add-in.
- ✓ MS Word & PowerPoint Integration (Hyperion Queries; Not Embedded Excel Links).
- ✓ BI Reporting Integration Drill Up and Down Analysis.
- ✓ SOX Compliant Microsoft Active Directory Integration for End User Authentication.

APPLICATION \ DIMENSIONS:

Accounts & Metrics (3,000+)	Entities (5,000+)	Divisions (1,000+)	Periods (30+)
Intercompany Partners (500+)	Scenarios (30+)	Years (15+)	Versions (5+)

Accounts and Metrics:

- Includes All GL Accounts and Subsidiaries.
- Pre-Defined Financial Statement and Metric Calculations.

Entities:

✓ Includes all ERP Financial Business Units. Rolled up into Companies and Legal Entities.

Divisions:

✓ Includes all ERP Financial Projects. Rolled up into Management Reporting Structure(s).

Periods:

✓ Month-To-Date and Year-To-Date (Hyperion Essbase).

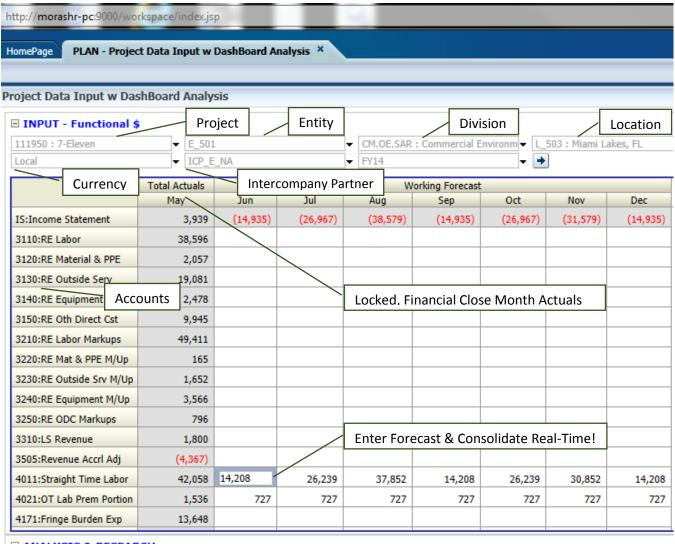
Intercompany Trading Partners (ICP):

✓ All Companies that have Intercompany Transactions.

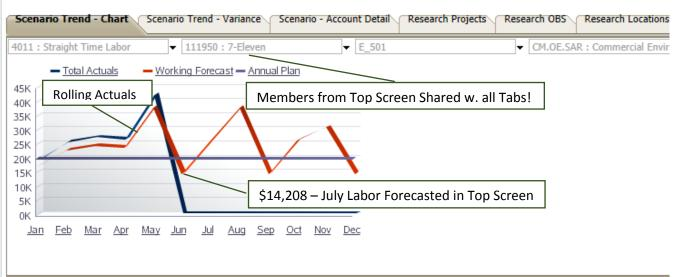
Scenarios. Years and Versions:

- ✓ Five Years Actuals. Annual Budgets. Ten Years Rolling Forecasts.
- ✓ Pre-built In-Memory Dynamic Variances Calculations.
- Default Version, plus Q2, Q3 and Q4 Forecast versions.

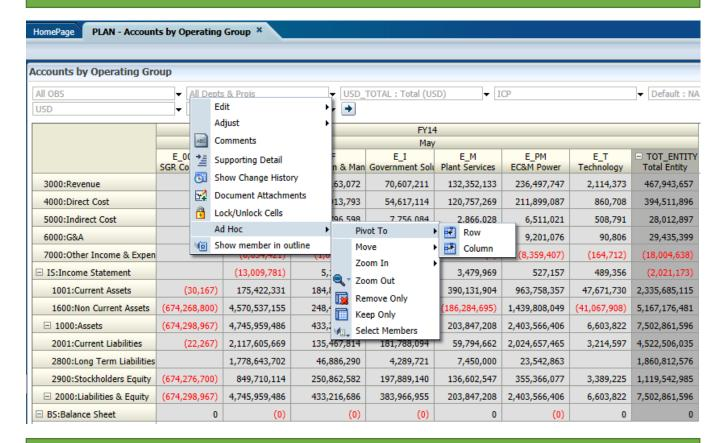
Hyperion Planning 11.1.2.4 – Rolling Forecast – Input, Research & Analysis



■ ANALYSIS & RESEARCH



Hyperion Planning 11.1.2.4 – Web Grids (End-User Self-Serve Reporting)



Intercompany – Entity Receivables Match (ICP) Trading Partner Payables

