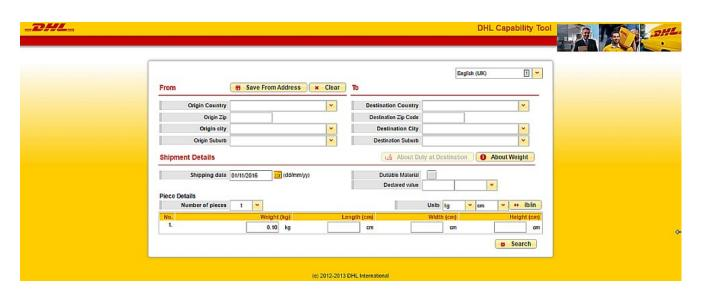
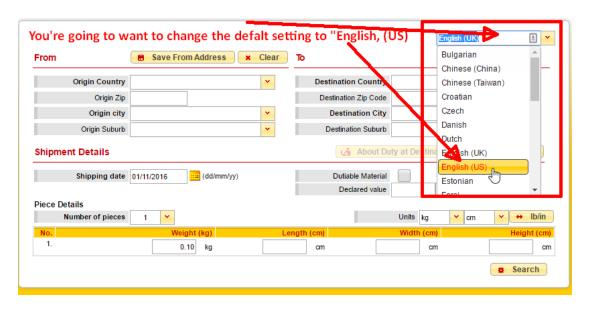


First you'll go to the Capability Tool by clicking on the link above. This is what the page will look like.





Once you are there you will want to change the Default setting from English (UK) to English (US) at the top right side of the window. This will change the default setting to inches for the dimensions and US pounds for the weight and USD as the currency for the declared value.





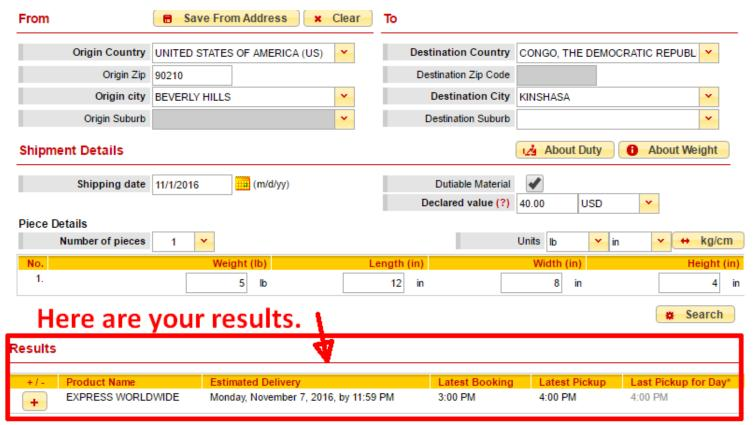
Then just fill in the information in the order shown below.

- 1. Origin Info
- 2. Destination Country Info
- 3. Expected shipping date
- 4. Dutiable Material? If so how much is the total declared value?
- 5. Weight, Length, Width, & Height
- 6. Click the "Search" button





This page shows you the results: It provides the Estimated Delivery Date and Time, it also tells you the latest time it can be booked and picked up in order to make this estimated delivery time.



Transit times are indicative. Your final transit time may differ based on the actual pick up time, service requested, characteristics of the shipment tendered, and/or regulatory clearance requirements. DHL Express has no liability or responsibility for differences between the indicative and the actual transit time.