ADHIKAANSH ACADEMY (IITJEE NEET IX X XI XII)

RUN BY:

DEEPAK SAINI SIR

B.TECH, M.TECH (N.S.I.T. DELHI UNIVERSITY)

Ex. Faculty of

Resonance Kota, Career Point Kota

Aakash Institute Mumbai

BIOLOGY NOTES (CLASS 11TH)



FOR MORE FREE QUESTION BANKS AND SAMPLE PAPER WT'S UP ON: 7665186856

A Best Faculty Group in Meerut....

ADHIKAANSH X ACADEMY

सही समय और सही दिशा में कड़ी मेहनत, तो सफलता पक्की!

So why to wait..

और $Class\ 11^m$ से ही शुरू करें,Board के साथ-साथ,NEET और IITJEE की तैयारी

Special Classes For Students Studying in std. 9th & 10th.

DIRECTOR
DEEPAK SAINI (DSA SIR)
B.TECH, M.TECH
NSIT DELHI UNIVERSITY

EX. FACULTY OF RESONANCE KOTA, AAKASH INSTITUTE MUMBAI

225/5, 1ST FLOOR, PANCHSHEEL COLONY, BEHIND PINNACLE TOWER, GARH ROAD, MEERUT. @ 8057870069

www.adhikanshiitjeemedical.com | Sadhikanshiitjeemedical@gmail.com

Take Dummy Admission in Class 11th & Prepare For..

IITJEE & NEET

For Free Counselling & Career Guidance contact on:

7665186856

CBSE Quick Revision Notes (Class-11 Biology) CHAPTER-05 MORPHOLOGY OF FLOWERING PLANTS

Morphology is the branch of biological science that deals with the study of form, size, colour, structure and relative position of various parts of organisms.

Importance of morphology-

- a. Knowledge of morphology is essential for recognition or identification of plants.
- b. It gives information about the range of variations found in a species.
- c. Deficiency and toxicity symptoms are morphological changes that occur in response to shortage or excess of minerals.

Parts of Flowering Plants-

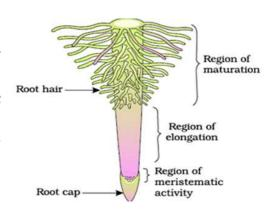
All the flowering plants have roots, stem, leaves, flower and fruits. The underground parts of flowering plant are the **root system** and the portion above the ground forms the **shoot system**.

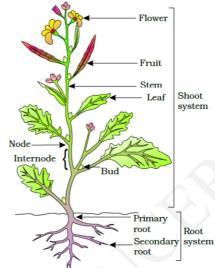
The Root

- In Dicotyledons, elongation of radicle forms the primary roots which bears lateral roots of several orders called secondary roots, tertiary roots etc. primary roots along with lateral roots forms the **Tap root system**. Mustard, Gram etc.
- In monocotyledons, primary root is replaced by large number of roots at its base of stem to constitute the **Fibrous root system**. Wheat, rice
- The roots that arise from other parts of plant beside radicle are called **adventitious roots**. Example- Grass, Banyan tree, Maize etc.
- The main function of root system are absorption of water and minerals from soil, providing proper anchorage to the plant parts and storing reserve food materials.

Regions of Roots-

- The apex of root is covered by a thimble like structure called **root cap**, it protect the tender apex of root while making way through soil.
- Above the root cap is region of meristematic activity having small cells with dense cytoplasm.
- The cells above the region of meristematic activity is region of elongation where cells under elongation and enlargement to increase the length of root.

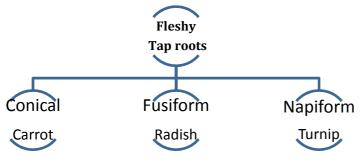




• **Region of maturation** contain root hairs that help in absorption of water and minerals.

<u>Modification of roots</u>- Roots are modified for storage, nitrogen fixation, aeration and support.

- Tap root of carrot, turnip and adventitious root of sweet potato get swollen to store food.
- Prop root of Banyan and Stilt root of maize and sugarcane have supporting root coming out from lower node of stems.
- In Rhizophora, Pneumatophores help to get oxygen for respiration as it grows in swampy areas.

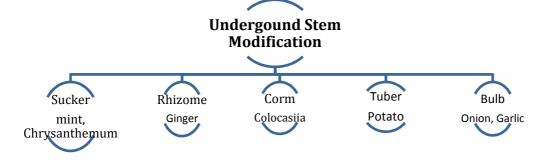


The Stem

- The ascending part of axis bearing branches, leaves, flowers and fruits. It develops from Plumule of the embryo.
- Stem bears nodes and internodes. The region of stem where leaves are born called nodes and portion between two nodes are called internodes.
- The main function of stem is spreading branches, bearing leaves, flowers and fruits. It also conducts water and minerals from root to leaves and product of photosynthesis.
- Some stem perform special functions like storage of food, support, protection and vegetative propagation.

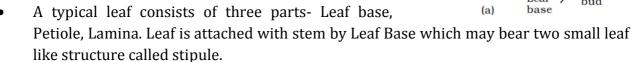
Modification of stems-

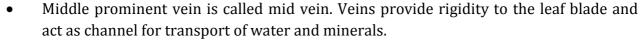
- Underground stem of potato, ginger and turmeric are modified to store food. They also act as organ of perennation in unfavorable conditions.
- Stem tendril help plants to climb as in cucumber, pumpkins, and grapes.
- Axillary buds of stem may modify into woody, straight and pointed thorns as in Citrus and Bougainvillea.
- Plants of arid regions modify their stem to flatted (Opuntia), fleshy cylindrical (Euphorbia) having chlorophyll for photosynthesis.



The Leaf -

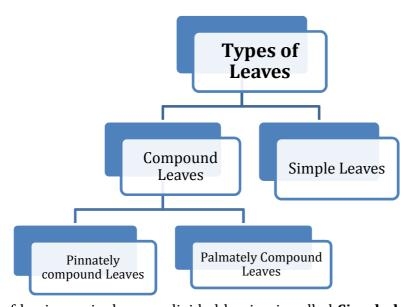
- Leaf is a green, dissimilar exogenous lateral flattened outgrowth which is borne on the node of a stem or its branches is specialized to perform photosynthesis.
- Leaves originate from shoot apical meristem and are arranged in an acropetal order.





• The arrangement of vein and veinlets in the lamina is called venation.

a.	Veinlets form a near network.	a.	A
b.	Veins are irregularly distributed.	b.	Veins are parallel to on another.
c.	It is present in all Dicotyledons	c.	It is present in Monocotyledons
	like Gram, Pea, Beans, and Mango		like Grass, Banana, Rice etc.
	etc.		



- A leaf having a single or undivided lamina is called **Simple leaf**. The incisions do not touch the mid rib. Example- Mango, Guava etc.
- When the incision of lamina reach up to the midrib and breaking it into a number of leaflets called **Compound leaves**.
- In a **Pinnately compound leaves**, a number of leaflets are present on common axis called rachis. Example- Neem.



- In **Palmately compound leaves**, the leaflets are attached at common point. Example-Silk cotton.
- The pattern of arrangement of leaves on the stem or branch is called **Phyllotaxy**.
- In **alternate type of phyllotaxy** single leaf arise at each node as in China rose.
- In **opposite types of phyllotaxy** a pair of leaves arise from each node opposite to each other as in Guava.
- If more than two leaves arise at a node and form a whorl is called **whorled type** of phyllotaxy as in Alastonia.
- Leaves are modified to perform other function like converted to tendril for climbing as in Peas and spines for defence in Cactus.

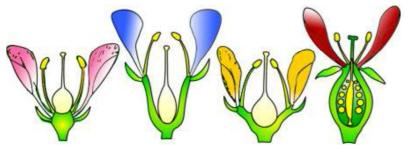
Inflorescence

The arrangement of flowers on the floral axis is termed as inflorescence. Two main types of inflorescence are racemose and cymose.

		Cymose	
a.	The main axis continuous to	a.	Main axis terminates in flower
	grow.		having limited growth.
b.	Flowers are borne laterally in	b.	Flowers are borne in a basipetal
	an acropetal succession.		succession.
c.	Example- Radish, Mustard.	c.	Example- Jasmine, Bougainvillea.

The flower

- Flower is the reproductive part of angiospermic plants for sexual means of reproduction. A typical flower has four whorls arranged on a swollen end of stalk or pedicel called **thalamus**. They are **Calyx**, **Corolla**, **Androecium and Gynoecium**.
- When a flower have both androecium and gynoecium, the flower is called bisexual and flower having either androecium or gynoecium only is called unisexual.
- When flower can be divided into two equal radial halves in any radii passing through center the symmetry of flower is called **actinomorphic** (radical symmetry) as in Mustard, Datura, and Chili.
- When flower can be divided into two similar parts only in one vertical plane it is **zygomorphic** as in Pea, Gulmohar, Cassia etc.
- Floral appendages are in multiple of 3,4 or 5 they are called **trimerous**, **tetramerous** and **pentrmerous** respectively. Flower with reduced small leaf at the base of pedicel are called **bracteates** and without it **ebrateate**.
- Based on the position of ovary with respect to other floral part on thalamus flowers are of following types-



Hypogynous P

Perigynous

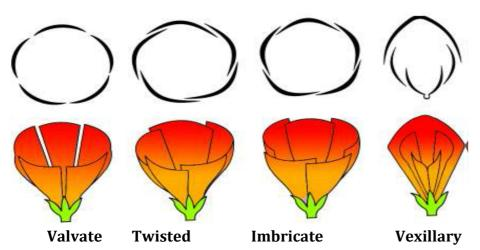
Epigynous

- **a. Hypogynous flower** Ovary occupies the highest position. The ovary in such case is called superior. Eg. Mustard, brinjal and china rose.
- **b. Perigynous flowers** If the gynoecium is situated at the centre and other parts are on the rim at same height. Ovary is called half-inferior.
- **c. Epigynous flowers-** The margin of thalamus grows to completely cover the ovary. Ovary is said to be inferior.

<u>Calyx</u> is the outermost whorls of the flower; its members are called sepals. They are generally green and leafy; protect the flower in bud stage. It may be **gamosepalous** (sepals united) or **polysepalous** (sepals free).

<u>Corolla</u> consists of petals, brightly coloured to attract the insects for pollination. They may be gamopetalous or polypetalous.

- The mode of arrangement of sepals or petals in floral bud with respect to the other members of same whorl is called aestivation. In **valvate**, the whorls of sepals or petals touch each other as in Calotropis. In **Twisted** aestivation, the whorls overlap each other as in China rose.
- ❖ In **Imbricate** aestivation, margin overlap each other but not in particular fashion as in Gulmohur. In **Vaxillary** aestivation, in five petals largest overlap the other two laterally and in turn two smaller are overlapped by the two above as in Pea and Bean flowers.



The Androecium

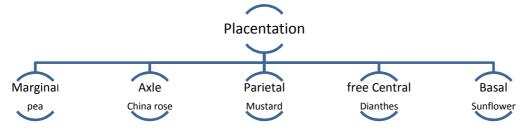
 Androecium represent the male reproductive parts of flower, consists of stamens. Each stamen consists of filament and anther. Pollen grains are produced in pollen sac. Sterile stamen is called **Stemenode**. • When stamens are attached with petals it is called epipetalous (Brinjal). Stamen may be free (polyandrous) or may be united in one bundle (monoadelphous), two bundles (diadelphous), more than two (polyadelphous).

The Gynoecium

- Female reproductive part of flower consists of one or more carpels. Each carpel is made up of stigma style and ovary.
- When more than one carpel is present, it may be free (**apocarpous**) as in lotus and rose or fused together (**syncarpous**) as in mustard and tomato.
- After fertilisation, ovules change into seeds and ovary mature into fruits.

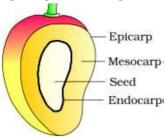
Placentation

The arrangement of ovules within the ovary is called placentation.

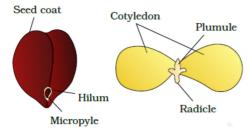


The fruit

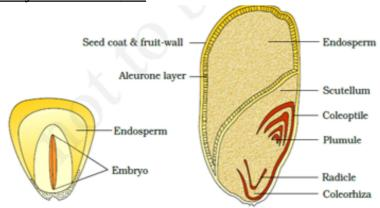
- Mature and ripened ovary developed after fertilisation is fruit. If a fruit is formed without fertilisation of ovary it is called parthenocarpic fruit.
- Fruit consists of seeds and pericarp. Thick and fleshy pericarp is three layered called epicarp, mesocarp and endocarp.



- Dicotyledonous Seed is made up of a seed coat and an embryo. Embryo is made up of embryonal axis, radicle and cotyledons.
- Seed coat has two layers outer **testa** and inner **tegmen**. Hilum is scar through which seed is attached to the ovary. Small pore above the hilum is called micropyle.



Monocotyledonous seeds



- In monocotyledonous seed, outer covering of endosperm separate the embryo by a protienous layer called **aleurone layer**.
- Single cotyledon is called as scutellum having a short axis bearing Plumule and radicle.
- Plumule and radicle are closed inside sheaths called as coleoptile and coleorhiza respectively.

Family Fabaceae-

This family was earlier known as Papilionoideae. Herbs, shrubs or trees root with root nodules. Pinnately compound leaves with reticulate venation.

Floral Formula:
$$\% \cancel{Q}^{7} K_{(5)} C_{1+2+(2)} A_{(9)+1} \underline{G}_{1}$$

Plants belonging to this family are sources of pulses like Gram, Arhar, Bean. Pea etc. edible oils, like groundnut, soybean etc.

Family Solanaceae-

Plant body herbs or shrubs, rarely small trees, commonly known as potato family. Leaves simple or pinnately compound. Reticulate venation.

Floral Formula:
$$\bigoplus \overrightarrow{Q}^T K_{(5)} \widehat{C_{(5)}} A_5 \underline{G_{(2)}}$$

Many of them are source of food (potato, tomato, Brinjal etc.), spices (Chilli) etc.

Family Liliaceae

- Commonly known as Lily family. Monocots, perennial herbs. Leaves alternate with parallel venation.
- Underground bulbs, corms or rhizomes.
- Flower bisexual, actinomorphic, sepals and petals are absent, having perianth.

Floral Formula: Br
$$\oplus Q^{7}\widehat{P_{(3+3)}A_{3+3}}$$
 $G_{(3)}$

It includes ornamental plants (Tulip), Medicine (aloe) and vegetable (colchicine).

FOR MORE FREE QUESTION BANKS AND SAMPLE PAPER WT'S UP ON: 7665186856

A Best Faculty Group in Meerut....

ADHIKAANSH X ACADEMY

सही समय और सही दिशा में कड़ी मेहनत, तो सफलता पक्की!

So why to wait..

और $Class\ 11^m$ से ही शुरू करें,Board के साथ-साथ,NEET और IITJEE की तैयारी

Special Classes For Students Studying in std. 9th & 10th.

DIRECTOR
DEEPAK SAINI (DSA SIR)
B.TECH, M.TECH
NSIT DELHI UNIVERSITY

EX. FACULTY OF RESONANCE KOTA, AAKASH INSTITUTE MUMBAI

225/5, 1ST FLOOR, PANCHSHEEL COLONY, BEHIND PINNACLE TOWER, GARH ROAD, MEERUT. @ 8057870069

www.adhikanshiitjeemedical.com | Sadhikanshiitjeemedical@gmail.com

Take Dummy Admission in Class 11th & Prepare For..

IITJEE & NEET

For Free Counselling & Career Guidance contact on:

7665186856