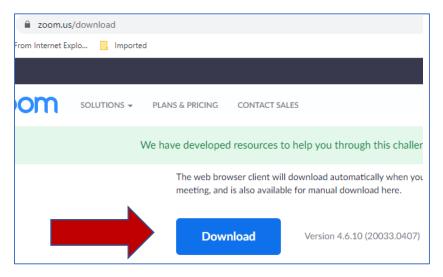
# How to get ready for a Zoom video visit

## By computer:

Go to https://zoom.us/download

Click on the **DOWNLOAD** button



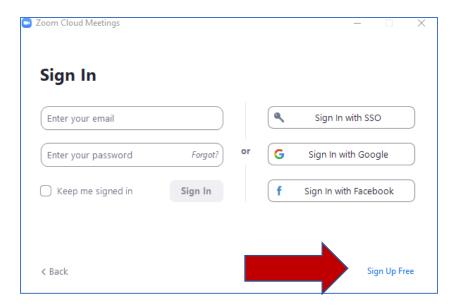
"Zoominstaller.exe" will be downloaded to your downloads folder

Double click on it

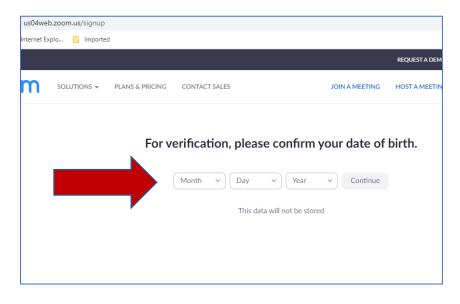
Click on the SIGN IN button



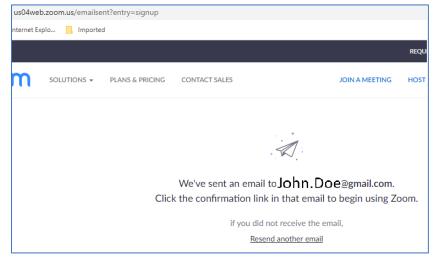
Click on the small **SIGN UP FREE** in the bottom right



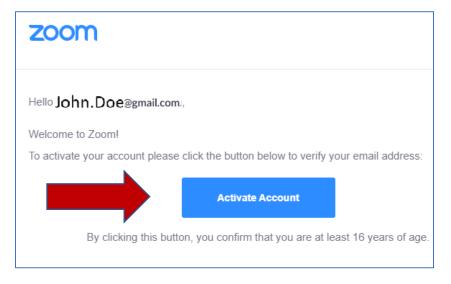
#### Enter your date of birth and click **CONTINUE**



Enter your email address and click **SIGN UP**. An email will be sent to your inbox.



Open the email from Zoom; click on the ACTIVATE ACCOUNT button



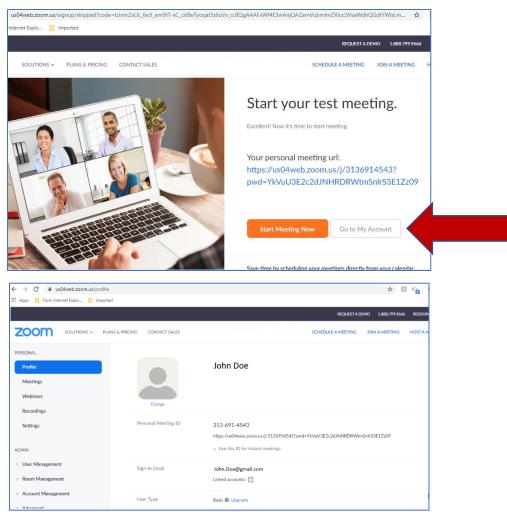
Enter your First Name, Last Name; create/confirm a new Password. Click **CONTINUE** 



## Click SKIP THIS STEP and do not invite friends

	REQUEST A DEMO 1.688.799.9666 RESOUR
SOLUTIONS - PLANS & PRICING CONTACT SALES	SCHEDULE A MEETING JOIN A MEETING HOST A N
and the second	Invite your colleagues to create their own free Zoom account today! Why invite
De meter de la commercia de la	name@domain.com
	name@domain.com
· · · · · · · · · · · ·	name@domain.com
	Add another email
	I'm not a robot
	Invite Skip this step

Your new account is ready. Click **GO TO MY ACCOUNT** and confirm your information is correct if you'd like. Log out.



\*10 minutes before your scheduled appointment time, Open Zoom. Sign in with your email and password. Click **JOIN** +

🕑 Zoom				
		n Home	⊂ Chat	() Meetin
		+		
	New Meeting 🗸	Join		
	19	<b>↑</b>		
	19			
	Schedule	Share screen 👒		

Enter the meeting ID from the email you received from

frontdesk@nokesvillemedicine. \**IMPORTANT*: Make sure both audio and video boxes are unchecked\* Click **JOIN** 

	Zoom	$\times$
	Join Meeting	
	685-474-259 <b>~</b>	)
	John Doe	)
Leave unchecked —	→      Do not connect to audio	
Leave unchecked —	Turn off my video	)

You are in the virtual waiting room, awaiting Dr. Bill.

-	-	×
Please wait for the host to start this meeting	J.	
Start: 12:40 PM		
test		
Test Computer Audio		
If you are the host, please login to start this meeting.		

# By smart phone:

Go to your app store. Enter Zoom in the search box Zoom Cloud Meeting will appear. Click **INSTALL** Once installed, click **OPEN** Click **Sign UP** on bottom left Enter your Birthday, email address, First Name, Last Name, and Agree to the Terms of Service. Next An email is sent to your inbox Open the email from Zoom. Click **ACTIVATE ACCOUNT** Enter and confirm a new password. Click **CONTINUE** On the screen to invite friends, click **SKIP THIS STEP** 

Your new account is ready.

\*10 minutes before your scheduled appointment time, open the Zoom app. Sign in with your email and password. click **JOIN +** button

Enter the meeting ID you received from frontdesk@nokesvillemedicine. Click JOIN MEETING. \*IMPORTANT: make sure both audio and video slider bars are

unchecked\*

<ul> <li></li> <li></li> </ul>	Join a Meeting	# 59% 🖬 1:20 AM	
If you n	eceived an invitation link, tap or the meeting.	the link to join	
	349 882 633	d	
	Join with a personal link na	ame	
	Samsung Galaxy S7 e	edge	
Don't	Connect To Audio	0	— Leave unchecked
Turn (	Off My Video	0	Leave unchecked
	Join Meeting		

"Waiting for the host to start meeting" will appear. You are in the virtual waiting room, awaiting Dr. Bill.