





# Elegant solutions for beautiful bathrooms

Create beautiful spaces with Multipanel waterproof bathroom wall panels, the luxurious and modern way to decorate your bathroom. Our beautiful wall panel collections come in a range of sizes and finishes, including marble, stone and wood offering a range of design possibilities to suit bathrooms of all shapes and sizes.

Hydrolock®, our unique tongue and groove installation system, makes it possible to join panels together without the need for profiles to create a smooth, almost seamless expanse of waterproof walls which will stay pristine for years to come.

## Why Multipanel®



Easy to keep clean



Fully waterproof



Quick and easy to install



30 year warranty



Almost seamless joint with Hydrolock®

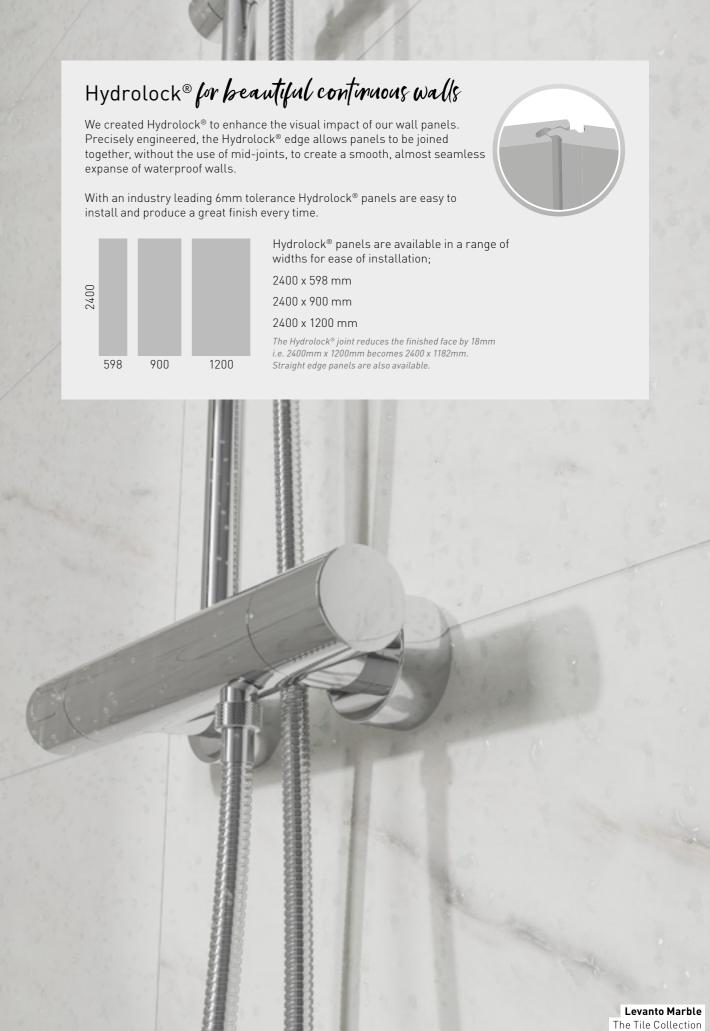


Can be installed over old tiles



Visit our website www.multipanel.co.uk to plan your new bathroom and order samples.





### **NEW**

## The Collection

Introducing the Tile Collection, the UK's first tile effect wall panel to be Made In Britain and Forest Stewardship Council® (FSC® C128180) certified.

The Tile Collection offers the visual aesthetics of traditional tiles, delivered with the outstanding performance of our panels. Comprising beautiful solid colours, stunning marbles and vibrant minerals, the Tile Collection presents a fresh, modern palette designed to complement a range of bathroom fixtures and fittings, from contemporary black to elegant chrome and stylish satin.

The Tile Collection brings an exciting new dimension to the Multipanel range and includes the same features and benefits of the Linda Barker, Neutrals and Classic Collections; fast, grout free installation with minimal maintenance. And for complete peace of mind is backed by our 30-year warranty.

## Looks like tile, performs like a panel



Easy to keep clean



Fully waterproof



Quick and easy to install



30 year warranty



Almost seamless joint with Hydrolock®













## The Collection

If you love the appearance of traditional tiles but are tired of living with the maintenance of grout, the Multipanel Tile Collection is what you have been waiting for.

Using the very latest in manufacturing technology, we etch a beautiful 2.5mm pale grey grout line into our Tile Collection decors, creating a beautiful tile effect with laser precision. Easy installation is maintained and unlike traditional tiles where rigorous cleaning is required, these tile effect panels are simple to clean and easy to maintain.

Panels in the Tile Collection feature a 580mm x 400mm size tile, which has been designed to deliver maximum aesthetic impact across any bathroom size.

For a low maintenance, long lasting and beautiful tile effect bathroom, the solution is the new Multipanel Tile Collection.



Scom Me

To view this collection online

## Marble



**Levanto Marble** - This beautiful white marble produces a depth and variation in shade that moves from grey to a hint of blush pink.




**Valmasino Marble** - This light grey marble decor has a beautiful variation in grey and white shades.




**White Terrazzo** - This stylish and on trend Terrazzo has a white base with pale grey variations. It works well on its own or paired with Dove Grey from our Neutrals Collection.

8

Mineral



**Grey Mineral** -The variation in this deep grey decor combines the characteristics of different materials; think concrete, granite and quartz.



White Mineral - Like Grey Mineral, this pale white/grey decor combines the characteristics of different materials; think concrete, granite and quartz.



White Gypsum - This decor resembles concrete, supplemented by the colour white. The mineral plaster texture and the variation in pale shades make it perfect for full room application.



**Dust Grey** - A medium cool grey, this matt decor is a neutral colour which works beautifully on its own or paired with Alpine White.



**Monument Grey** - A bright grey, this matt decor has a blue undertone which works well on it's own or paired with Alpine White.



**Alpine White** - A fresh neutral white, this matt finish decor is perfect for a clean look and works beautifully paired with either Dust Grey or Monument Grey.













### The Tile Collection:

#### Marble

These marble decors each have a beautiful variation in shades from the grey nuances of Valmasino, the crystalline marbling of Levanto through to the lively Terrazzo, each with a beautiful satin finish.







Levanto Marble

MT812

Valmasino Marble

White Terrazzo

MT074

MT020

#### Mineral

These decors combine the characteristics of different materials; think concrete, granite and quartz, finished with a beautiful velvety feel.







White Mineral

White Gypsum **MT637** 

Grey Mineral MT487


#### Colour

MT486

These solid, bold colours offer a strong neutral palette and work well on their own or when combined. The smooth matt finish is very on trend.



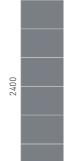




Dust Grey MT732

Monument Grey MT780

Alpine White **MT1100** 



Panels in the Tile Collection are 598mm wide and all feature our Hydrolock® edge. Please note that the Hydrolock® edge reduces the finished face of the panel by 18mm, i.e 2400mm x 598mm becomes 2400mm x 580mm. Tile size is 580mm x 400mm with a 2.5mm grout line.

5

## The Neutrals Collection

The perfect partner to feature walls.

Balance the boldness of our feature wall panels with the subtlety of our Neutrals Collection. A delicate balance of neutral tones, this range is reminiscent of painted walls with a smooth eggshell finish and is designed to pair perfectly with our Tile, Linda Barker, and Classic Collections.

These shades would work equally well on their own for a minimalist, contemporary look.



Easy to keep clean



Fully waterproof



Quick and easy to install



30 year warranty



Almost seamless joint with Hydrolock  $^{\! @}$ 











## How to style the Neutrals Collection

Pair bold, feature wall panels from our Tile, Linda Barker, and Classic Collections with the subtle tones from the Neutrals Collection to create a bathroom design that is uniquely yours.

We've selected our favourite pairings to help you get started.

## Take a look at our top picks












Create your design by using the Both room Panner at multipanel.co.uk/bathroomplanner











#### The Neutrals Collection



**Step 1:** Start by choosing your favourite decor from the Tile, Linda Barker, or Classic Collections

Step 2: Select a colour from the Neutrals Collection to combine with your feature wall decor (our top picks are shown on the

**Step 3:** Complete the look with our flooring and accessories options (see page 51 onwards)

We've carefully selected our favourite combinations to help you create your dream bathroom space. How will you pair yours?



To create your own by using the bathroom planner





Panels are available in a range of widths for ease of installation

2400 x 598 mm

2400 x 900 mm

2400 x 1200 mm

Dove Grey



Bianca Luna The Linda Barker Collection The Linda Barker Collection



Ferro Grafite The Linda Barker Collection




White Terrazzo

Pebble Grey



Concrete Elements The Linda Barker Collection



**Graphite Elements** The Linda Barker Collection



Concrete Formwood The Linda Barker Collection

Creamy White



Stone Elements

Jupiter Silver The Classic Collection



Soapstone Stellar



Salvaged Planked Elm The Linda Barker Collection

Parchment



Stone Elements




Dolce Macchiato





Corten Elements

Clay



Cappuccino Stone





Salvaged Planked Elm



Corten Elements



"Whether your bathroom is small or large, light or dark, my collection offers you a modern and stylish way of transforming it from a functional space into one that is truly special."

Lindabarter

The Linda Barker Collection

Curated by interior designer, Linda Barker, and exclusive to Multipanel, this designer collection is inspired by the natural world with marble, granite and wood panels that look and feel like the real thing.



Easy to keep clean



Fully waterproof



Quick and easy to install



30 year warranty




Almost seamless joint with Hydrolock®


























### The Linda Barker Collection:

#### Elements

These textured panels feel and look like real stone, steel and mineral elements - perfect for achieving an ultra-modern industrial look.











Wood With a softly weathered look, these panels will transform your bathroom into a place of calm and tranquillity, allowing you to bring outdoor elements indoors.

Granite

With a slightly more polished finish than the marble panels, these granite panels emulate the elegance and prestige of real granite slabs.









Marble

6362

Concrete Formwood

These panels emulate the look and feel of real slabs of marble, helping you to achieve a truly luxurious, high end look for a fraction of the price of the real thing.











Calacatta Marble

Panels are available in a range of widths

2400 x 1200 mm

for ease of installation 2400 x 598 mm 2400 x 900 mm

3421

## The Classic Collection

Earth, Stone and Gloss panels feature in this timeless collection.

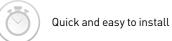
With a range of gloss or textured finishes including natural stone, precious stone and marble, the Classic Collection contains a range of designs to suit any bathroom.



Easy to keep clean



Fully waterproof





30 year warranty



Almost seamless joint with Hydrolock®

















### The Classic Collection:

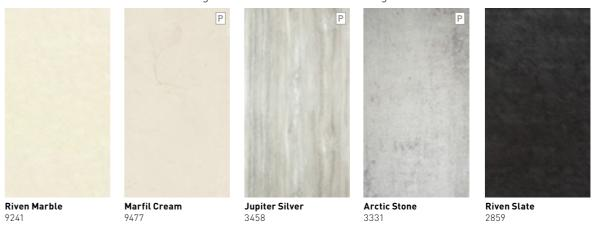
#### Stone

The elegant gloss finishes of these natural and precious stone decors give them a high end feel.



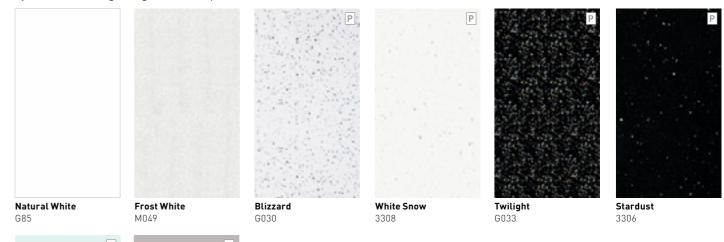
#### **Textured Stone**

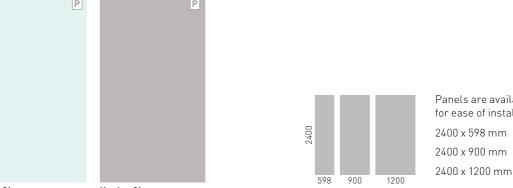
The textured finishes of these decors give a warm luxurious feel creating the illusion of a real stone finish.



#### Contemporary

Modern gloss panels create a stunning backdrop for your interior. With spectacular light reflection, these striking panels enhance room dynamics, creating a bright, vibrant space.





Panels are available in a range of widths for ease of installation 2400 x 598 mm 2400 x 900 mm

Kew GlossHenley Gloss1066510232

P Premier



## Click Flooring

Luxury tile, stone and wood effect vinyl flooring that offers all the chic styling of ceramics and engineered wood with the added benefit of simplified click installation.

With Click Flooring there is no need for adhesive or underlay making installation simple and easy to carry out. Click flooring has a R10 classification slip resistance.

- No need for adhesives or underlay
- 1.84m2 coverage per pack (except Driftwood Grey Oak 1.86m2)
- Wood planks supplied in packs of 8, each 1210 x 190mm (except Driftwood Grey Oak, in packs of 7, each 1210 x 220mm)
- Tiles supplied in packs of 10, each 605 x 304mm
- 5.0mm vinyl, 0.5mm wear layer
- R10 slip resistance
- Not suitable for areas exposed to direct sunlight for prolonged periods

#### Tile

Adding a luxurious touch to your home, these luxury vinyl tiles are designed to mimic the natural beauty of real stone and marble.




Piemonte



Rimini MCDCRIM

MCDCPIE

Urban Anthracite Grey MCDCUAG



Sicilia MCDCSIC

**Urban Graphite Grey** 

#### Timber

These beautiful woods will instantly add luxury to your interiors. Choose from the traditional Markham Calhoun Oak or richness of Warm Smoked Oak to the understated Aspen Oak Black for a more minimalist look.



Markham Calhoun Oak MCDCMAR





Aspen Oak MCDCASP

**Driftwood Grey Oak** MCDCDGO 1210 x 220mm



Warm Smoked Oak Aspen Oak Black MCDCWS0 MCDCAOB

Premier comes with added embedded metallic foils to create an eye catching design.





**White Diamond** MCDCDIA


Silver Opal MCDCOPA


## Accessories

### Wall panel profiles

To finish off edges or to join panels in a corner, the appropriate profiles must be used. Use the table below to help you select the right profiles for your design.

Wall Panel Profiles	Tile, Neutrals, Linda		
	Barker and Classic Aluminium 11.5mm deep		
Internal Corner	Type A		
	14mm 11.5mm		
External Corner	Type B 11.5mm		
End Cap (L-Shaped)	Type C 11.5mm 6.5mm Face		
Mid Joint	Type D		
	11.5mm I		
Last Corner	Type Y		
	17mm 20 11.5mm 20 11.5mm 3		
Flush Corner	Type 100		
For external or internal corners	11.5mm 11.5mm 9 9 9 mm		
Base Profile	Type X		
Base Fronte	13.5mm		
Quadrant End Cap	Type E		
	11.5mm		
Available Colours			
Black	White		
Satin	Polished		





#### **Available Lengths**

Profiles are supplied in 2450mm for all ranges.

Please note: All 3D drawings are a generic representation of the profile type Dimensions specific to each range are shown on the line drawings.

### Multipanel High Grab Adhesive and Sealant

This high quality Multipanel High Grab Adhesive and Sealant is specifically developed for Multipanel panels and is available in 4 colours. Clear and white silicone sealant also available.

#### Multipanel High Grab Adhesive & Sealants

### Multipanel Silicone Sealants













	٧
	Ν





#### Bath and shower seal

The innovative and stylish two-part shower tray and bath sealing system from Multipanel comprises a PVC strip and a high performance white silicone. The 'movement joint' expands and contracts to offer a reliable bottom seal. Supplied in 1.85m lengths, 2 in a pack.

### Now with a 30 Year Warranty



- All Multipanel collection products supplied from 1st July 2013 are CE marked.
- Declarations of all product performance are available at multipanel.co.uk.
- Installation guidelines and full details on each product warranty can be downloaded from multipanel.co.uk, or e-mailed on request.
- Multipanel High Grab Panel Adhesive/Sealant must be used and is available to order from your local distributor or showroom.
- Multipanel 30 year warranty\* covers the unlikely failure of the product, and will be invalid if any published installation and care quidelines are deemed not to have been followed.

\*Applies to all Multipanel wall panels. Full warranty details for all products are available at multipanel.co.uk

Please note: the images reproduced in this brochure are within the constraints of the printing process and are not to be used for colour matching purposes. Samples are available from your local showroom or online at multipanel.co.uk. The pattern on Multipanel Floors, (Click Tiles) varies between tiles to ensure the most realistic effect is created across the whole installation. Therefore a single sample may not represent the overall effect once the floor is laid.

## Why Multipanel

Style and design are key to creating the bathroom of your dreams. But there are a whole host of other added benefits you get when using Multipanel instead of tiles:

	Multipanel	Traditional Tiles
Fully waterproof	Ø	$\bigcirc$
No grout required	Ø	X
Resistant to mould	$\checkmark$	X
Quick and easy installation	$\checkmark$	X
30 year warranty	$\checkmark$	X
Made from sustainable materials	<b>⊘</b>	?
Made in UK	Ø	?

## What you'll need...

Multipanel has been designed with easy installation in mind. For the best result we recommend that panels are joined together using our unique Hydrolock® tongue and groove system. Panels using this system can be installed directly onto almost any surface, including uneven walls and over the top of old tiles. Multipanel High Grab Adhesive should be used for a safe and secure fit.

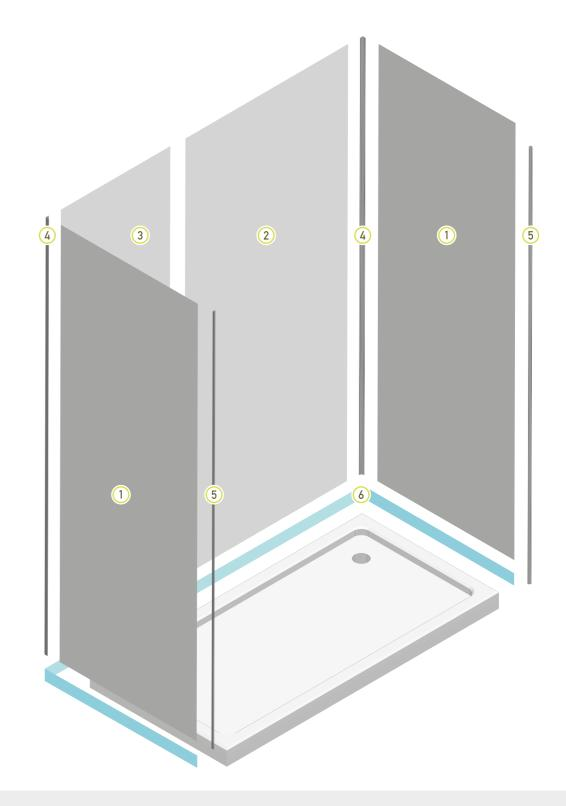
To join panels at a corner and to finish any exposed edges, the appropriate profile should be used. Panels must be completely silicone sealed at all edges using Multipanel sealant, whether they are being attached to profiles, shower enclosures or joined using the Hydrolock® system to ensure a 100% watertight result.





- Panels should be installed on the top of shower trays or baths using a Multipanel seal kit.
- Match your profile colour to your shower enclosure and shower fittings.
- Seal your installation using one of our colour match sealants (see page 56).
- Carefully measure your area to select the right panel width, choose from 1200mm, 900mm and 598mm (remember, the Hydrolock® joint reduces the finished face by 20mm).
- Panel off cuts can be used behind sinks for a coordinated look. Just ensure you seal all exposed edges with profiles and silicone.

For information on how to install our products, please visit our website



#### The above illustration shows a typical installation of a 1800mm x 900mm shower enclosure

- 1 2400 X 900mm Square edge panel x 2
- 2 2400 X 1200mm Hydrolock® panel x 1
- 3 2400 X 598mm Hydrolock® panel x 1
- 4 New Invisible Corner Profile x 2
- 5 End cap profile x 2
- 6 Seal kit x 2

Multipanel High Grab Adhesive x 3

Multipanel Clear Silicone Sealant x 2

Create your own design using the Both room Panner at multipanel.co.uk/bathroomplanner



### Visit multipanel.co.uk to

Order Samples
Find out 'Where to Buy' Multipanel
Use the Multipanel Bathroom Planner
Find a Multipanel Installer

### Looking for inspiration?

Follow us on social media



Facebook: Multipanelit



Instagram: multipanel\_it



Pinterest: Multipanel



Twitter: @Multipanel\_it

#### Contact us

Multipanel Westfield Avenue Edinburgh EH11 2QH

t. 0131 337 6262

e. info@multipanel.co.uk

© Grant Westfield 2022. All rights reserved.

MPTC0001-08022022





FSC® C128180





