# DAHLIAS 2025



Dear Dahlia Grower:

We proudly present our new Dahlia catalog for the 2024-2025 season. There are many new variety introductions, which are marked with the word "New" by the pictures.

We have also added a Dahlia Color Pallet layout, showing all the sizes and colors. We feel this is a good way to look at all the colors, sized and types on one page per color. Please Note, since these all had to be picked on one day to be able to do this it is quite hard to get perfect flowers of all the varieties on the same day, for the more exact color please see the individual varieties.

While we have added many new varieties we have also taken several out. Unfortunately, these varieties cannot make it through the washing process and or our other quality checks so they have to be removed. Please let us know if you need advice on alternatives.

Many of the varieties we offer are exclusive varieties and these are marked with our "exclusive" symbol next to the name. We suggest that you place your orders early for the best selection as some have limited availability.

We wish you a successful dahlia growing season!

### Ednie Flower Bulbs

### **Table of Contents**

Size indications by colour	4-13
Decorative;	
Giant flowered, Ø > 10"	14-19
Large flowered, Ø 8" - 10"	20-25
Medium flowered, Ø 6" - 8"	26-28
Small flowered, Ø < 6"	29-47
Waterlily	48-52
Ball, Ø > 2''	53-71
Pompon, Ø < 2"	72-73
(Semi) Cactus	74-81
Paeony	81
Anemone	82-83
Collerette	84-85
Single	86-87
Miscellaneous	88
Practical Tips	89-91
Index	94-95

EXClusive variety

🛱 = cut flower

### WHITE



Ednie Flower Bulbs

"Not all of these varieties are currently for sale. This picture is to give an idea of flower colors and sizes in relation to other varieties

### YELLOW




### LIGHT PINK



Ednie Flower Bulbs



### ORANGE



Ednie Flower Bulbs

### ORANGE



### SALMON



Ednie Flower Bulbs

10


### PURPLE






"Not all of these varieties are currently for sale. This picture is to give an idea of flower colors and sizes in relation to other varieties"

### DARK RED



# **BECORATIVE**










14





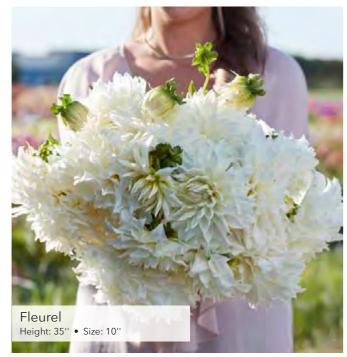







**Giant Flowered Decorative** 




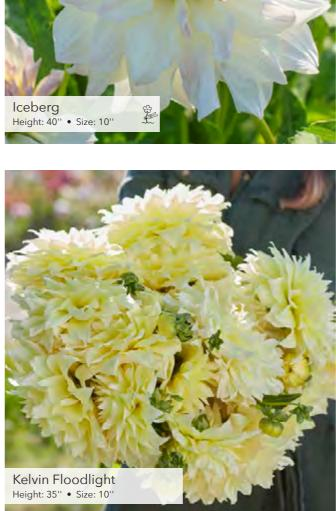























18







Wanda's Aurora Height: 40'' • Size: 10''

Ednie Flower Bulbs

ant Flowered Decoration



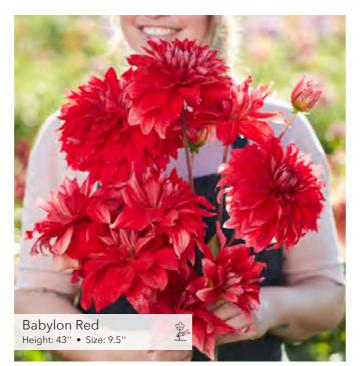




## FLOWERED LARGE 0







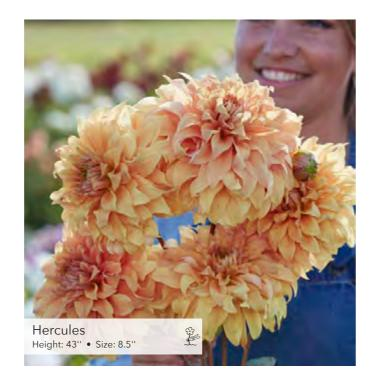








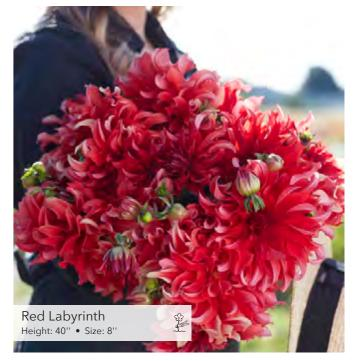





















Yarra Falls

leight 35" • S



24





### Ш OWERED MEDIUM R 0 Ŭ










Evanah

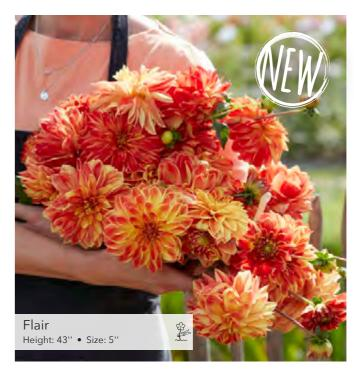
26





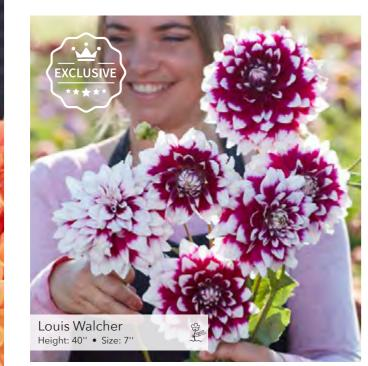


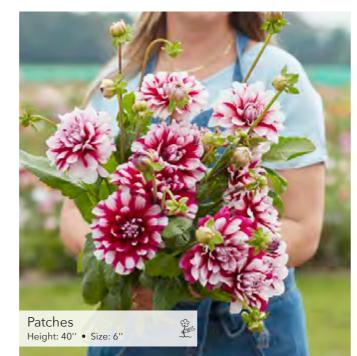














Renate Tozio Height: 47" • Size: 6.5"

# SM














Arbatax Height: 40'' • Size: 4''




















Small Flowered Decorative

Ednie Flower Bulbs

-

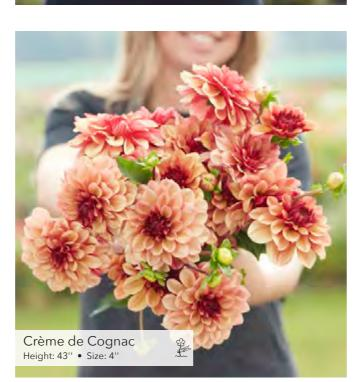

















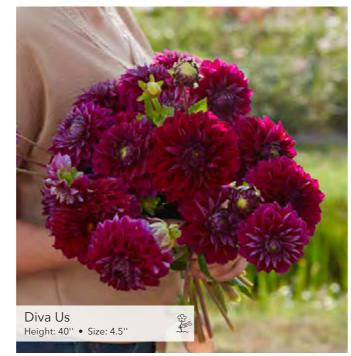




Dutch Pearl Height: 43'' • Size: 5''





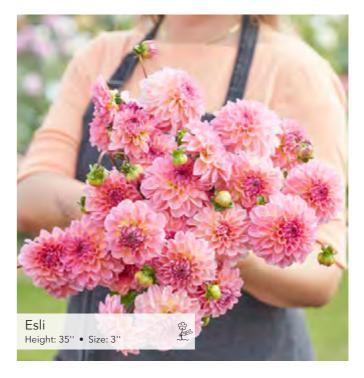






Ednie Flower Bulbs















Freeman Height: 40'' • Size: 4.5''





Hapet Daydream Height: 40" • Size: 5"

A DECEMBER OF A DECEMBER OF






Justyna Height: 40" 

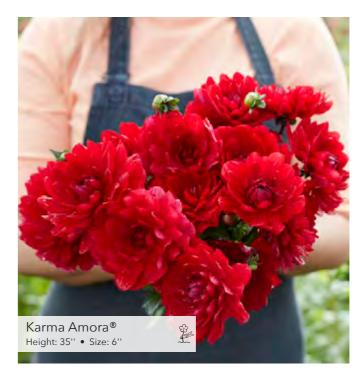
Small Flowered Decorative



























Ednie Flower Bulbs
















Mister Blue Height: 40'' • Size: 4.5''

























Pink Silk Height: 35'





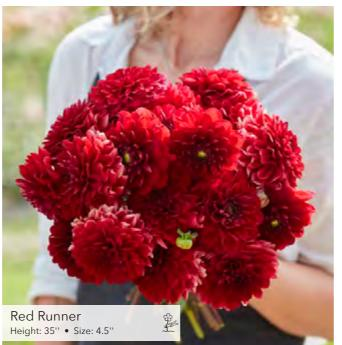















Height: 40' 









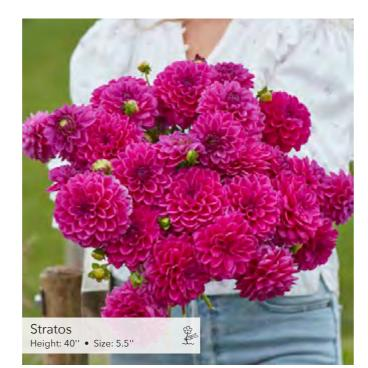


Small Flowered Decorative









Sweet Sanne

ight 40" • Size 5



Tyrell Height: 4

Small Flowered Decorative











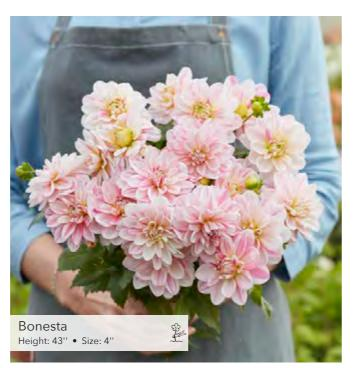


Small Flowered De

# $\succ$ LU MA






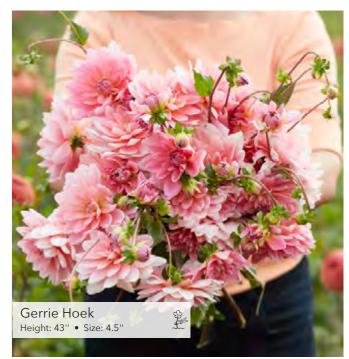






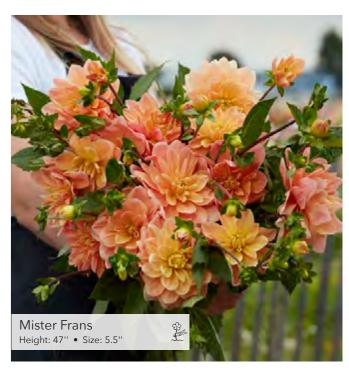














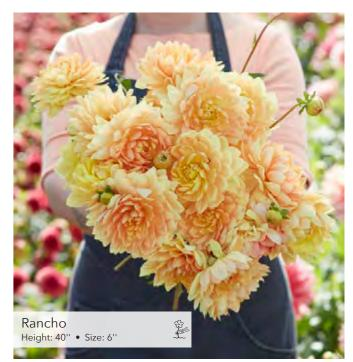











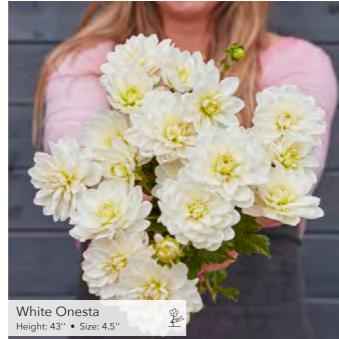














# $\mathbf{M}$





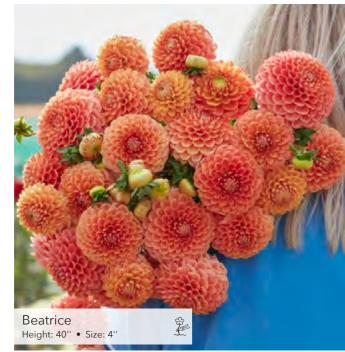
















**1** 















Chapeau Bas Height: 32'' • Size: 4.5''





























Ednie Flower Bulbs

Eveline

Height: 43" • Size: 4" 1000























Ball

Ednie Flower Bulbs


















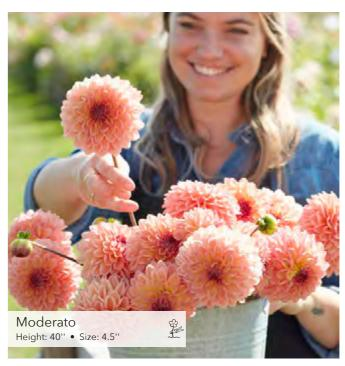




















.


\*\*\*\*\* Orange Breeze Height: 40'' • Size: 4'' 

Ednie Flower Bulbs





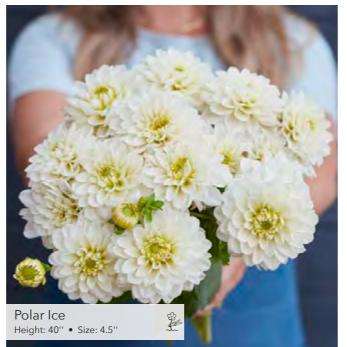















2







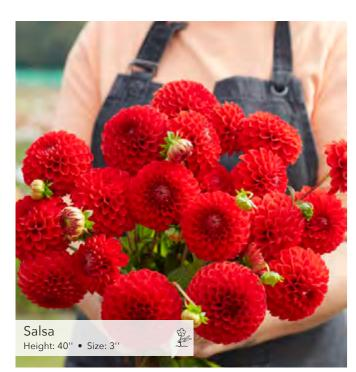


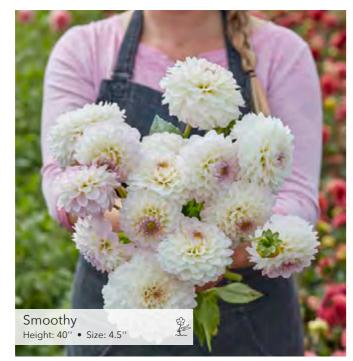





























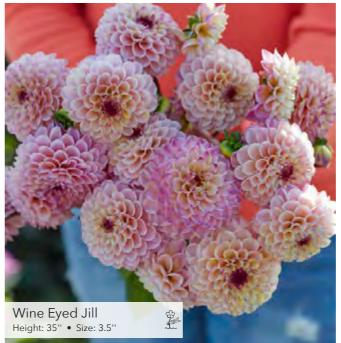










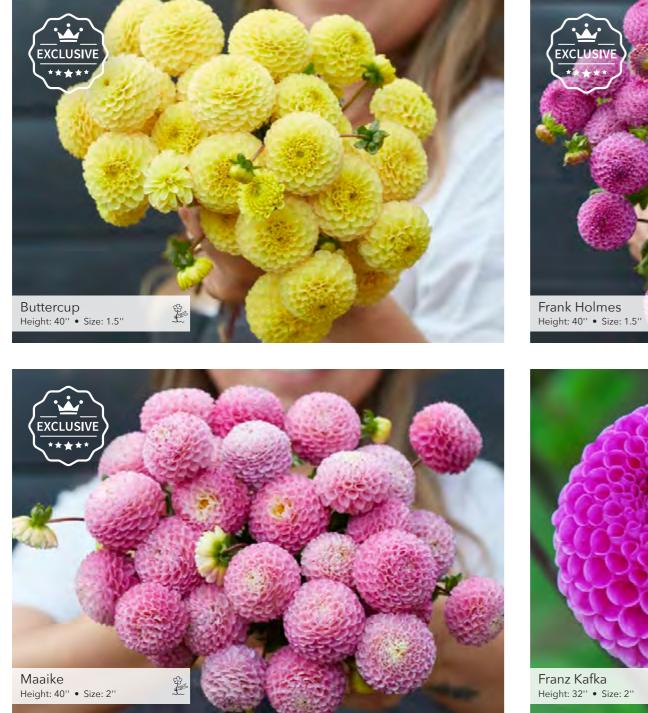






Ball

# Ζ 0 POMP











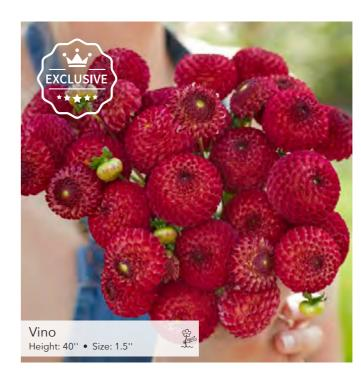
Y BI













# (SEMI) S











leight 3















Just Married Height: 40'' • Size: 6.5''


34



(Semi) Cactus











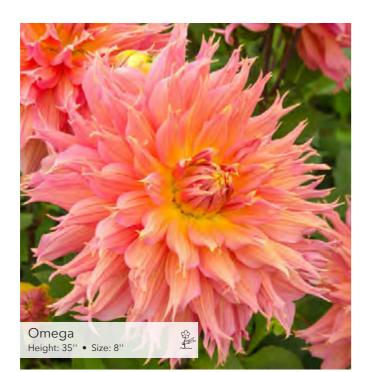





Misses Dutch Height: 40'' • Size: 6.5''



Kenora Macop-B Height: 40'' • Size: 8''





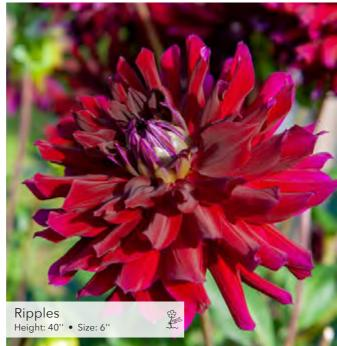


















### \_\_\_\_ Ш 0

Bishop of Llandaff Height: 37" • Size: 3.5"



### ш Ζ 0 E ш Ζ












82













### Ш 2 Ш 00







Collerette

Ednie Flower Bulbs










## ш U SIN


















# S 0 Ш ш U S Σ






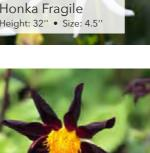


Honka Pink

Height: 32" • Size: 4.5"







Veronne's Obsidian Height: 27.5" • Size: 4.5"

Storage



Ball

### Practical Tips **Cut flower production of Dahlias**

#### **Planting material**

We sell #1 size tuber clumps. Not Individual tubers. Dahlia clumps will produce more shoots because they have more eyes on the clump.

Storage in crates at a temperature of 46°F (8°C) until planting. Open the crates/boxes and bags for ventilation. Avoid strong fans that may cause tubers to dry out.

### Types of Dahlias





Pompon



Cactus



Small & Medium Decorative



Large & Giant Decorative

#### Soil

Dahlias will grow in any type of soil. The ideal pH value is 6 to 7. Applying lime will increase the pH. Good drainage is necessary to keep the underground parts of the plant from rotting; this means that water should drain quickly following heavy rainfall. Dahlias have large leaf surfaces and transpire large quantities of water. This water can be absorbed by the roots only when soil moisture levels are adequate. For these reasons, frequent monitoring of the soil moisture is important. Water thoroughly when planting, then lightly until plants are established. As plants grow larger, increase watering frequency. Drip irrigation is recommended. Insufficient moisture results in slow growth, fewer flowers and leaf yellowing.

#### Nutrients

The soil must contain adequate levels of potassium and phosphate. If the level of phosphate is too low, apply to the soil before planting.

Potassium can also be applied before planting. Incorporate the potassium and phosphate thoroughly into the upper 6" (15cm) of soil. The application of nitrate can influence the vegetative development during the growth period. Monitor the colour of the leaves (they should remain bright green) and strive for a continuous development of leaves and flowers. A nitrate deficiency will result in short plants with a pale leaf colour, but too much nitrate will produce straggling, limp plants, with fewer flowers.

#### Planting period

Soil should be at least 55°F (13°C) before planting. Planting into cold soil raises the chance of rotting tubers. Dahlias grow best at air temperatures between 60-75°F (15-25°C), but can withstand cooler, or warmer temperatures, they will not tolerate any frost.

#### Planting density and planting

Standard spacing is two rows, 15-18" (38-45cm) apart in a 3-4"

(1-1.2m) wide bed. Space plants 18" (45cm) apart down the row, in an alternating pattern. Use wider spacing for cultivars with a large, more spreading habit. Cover the crown of the tuber on which the growth eyes are located with 1" (2-3cm) of soil. Tubers should be horizontal or pointing down.

#### **Bloom period**

Dahlias begin to bloom 10-12 weeks after planting, and continue until frost. Growing in a high tunnel may protect plants from early frosts. Dahlias in the field can be protected from a light frost by running sprinklers on them throughout the night, until air temperatures are above freezing the following morning.

#### Weed control

Weeds can be controlled by the

use of mulch, manual weeding, or herbicides. Start with a weed free planting bed. Read and follow all chemical labels to ensure the product is labelled for Dahlias. Many growers plant dahlias in landscape fabric to control weeds, and conserve moisture. If grown in landscape fabric in areas with high heat, spread clean straw on the fabric to reduce heat gain from the sun.

#### Support

Tall dahlias need support. The weight of the plant and its flowers is so great that high wind and heavy rain can knock the plants to the ground. Use Hortonova Crop Support Netting, or Gloeckner Welded Wire Flower Support, placed horizontally over the dahlias, soon after planting. Include intermediate supports along the

sides of the bed. Growers have also been successful using the Florida Tomato Weave method of staking.

#### Disbudding

To produce long attractive stems and larger flowers, growers may remove axillary shoots. A dahlia plant continues to produce new offshoots. Harvesting the flowers stimulates this and makes it possible to continue harvesting over a long period. Some growers remove the central stem with a hard "pinch" to encourage earlier branching.

#### Harvesting flowers

For uniform flower maturity, it is important to cut the flowers every day. On warm days harvest early in the morning or late in the afternoon. Harvest half to fully

open, depending on your needs. Cut long stems to encourage the plant to produce more long stems. Bunching can be done immediately in the field or later in the processing facility. Remove the lowest leaves. Trim the flower stems in each bunch to the desired length and place them in a waterfilled container. Use a chlorine tablet to prevent bacterial growth.

#### Storing flowers

Place the flowers in a cooler at 35°F (2°C) use a holding solution to extend vase life and keep the water in the bucket clean. Dahlias are best "picked today, and sold tomorrow". Holding dahlias overnight in a cooler has shown to reduce premature wilting. Dahlias do not store well for long periods. Pick new and compost the old.

#### Cause

#### Pests and diseases

Various pests and diseases can affect the production of dahlias for cut flowers. Here are the most common ones accompanied by their control measures. Remember to consider hygiene and to start with healthy starting material. Prevention is better than a cure. Foliage or flowers damaged by insects or disease will not recover. If the problem is addressed, new growth should be fine.

Cause	Symptons	Prevention/control
<b>Dahlia smut</b> (Entyloma dahliae)	Light green to yellow round spots and sometimes angular spots bounded by veins appear primarily on the lowest leaves and measure up to 7/16" (2-10mm) across. The infection occurs mainly during flowering and then particularly under humid conditions.	Use a generous crop rotation period. Choose a planting density that will allow the foliage to dry quickly after rainfall. Remove and destroy diseasedand dead plant parts. If necessary, spray with a fungicide according to instructions.
<b>Aerial stalk rot</b> (Sclerotinia sclerotiorum)	The sudden weakening of one or more stalks on a plant is a symptom of this disease. Large sclerotia with the appearance of rat faeces form inside the hollow stems. Damage occurs primarily on plots that are regularly used for producing host plants such as Dahlia, beans, Chrysanthemum, Liatris and potatoes.	In case of an infestation, spray with a fungicide according to instructions. Remove and destroy diseased plants along with neighbouring plants. Steam infected soil. Use a generous crop rotation period.
Aphids	The upper leaves of young shoots become misshapen or tightly curled. Clusters off black or green aphids can be found on the undersides of these leaves and sometimes on young stems and flower stems as well.	If necessary, spray with a insecticide according to instructions.
Spider mite	Affected leaves turn dark brown in places and fall off prematurely. These symptoms are generally caused by Tetranychus urticae (Red Spider Mite) that occurs on many host plants. Hot dry weather increases the reproduction rate of spider mites.	Spray regularly and according to the instructions with an agent that controls red spider mite.
<b>Thrips</b> (Thrips tabaci)	Affected plants display a noticeably slowed rate of growth. Often, the lowest leaves are shaped normally but the younger leaves are highly misshapen. Flower formation is also disrupted. Hot dry weather increases the reproduction rate of thrips.	Spray with insecticide according to instructions. Be sure to treat the tips of the buds thoroughly.



#### INDEX

Admiral Rawlings	26	Blue Bayou	82	Copper Boy	57	Faith	49	Honka Pink	88
After Dusk	29	Blue Bell	31	Cornel	57	Feline Yvonne	35	HS Date	86
Akita	74	Bocherell	31	Cornel Brons	57	Ferncliff Illusion	22	HS Flame	87
All That Jazz	29	Bohemian Spartacus	14	Crazy Legs	33	Flair <b>NEW</b>	27	HS Juliet	86
Alyshia	82	Bonanza	54	Crème de Cassis	32	Fleurel	16	HS Party	87
Amber Crystal	52	Bonesta	48	Crème de Cognac	32	Forrestal	77	HS Princess	87
Ambition	74	Boom Boom White	55	Cryfield Harmony	58	Frank Holmes	72	HS Romeo	87
American Sun	29	Boy Scout	55	Dad's Favorite	83	Franz Kafka	72	Ice Breaker <b>NEW</b>	17
American Sunset	52	Break Out	21	Daisy Duke	33	Freeman <b>NEW</b>	36	Ice Ice Baby	60
Anne Cornelia	29	Bright Eyes	86	Danique <b>NEW</b>	34	French Cancan	36	Iceberg	17
Apricot Desire	48	Britt <b>NEW</b>	55	Dark Destiny	34	Fringed Star	77	Imperialis	88
Arabian Night	30	Brown Sugar	55	Dark Spirit	58	Frost Nip	21	Imperialis White	88
Arbatax	30	Bumble Rumble	84	David Howard	34	Gelber Vulcan	75	Innocent Silence	37
Askwith Minnie <b>NEW</b>	52	Buttercup	72	Dazzling Magic	26	Genova	59	Isa Favourite	60
Autumn Pumpkin	54	Café au Lait	15	Dear Alexander	58	Gerrie Hoek	49	Islander	22
Babette	54	Café au Lait Rosé	15	Diva Us	34	Gipsy Night	59	Ivanetti	61
Babylon Brons	20	Café au Lait Royal	15	Downham Royal	58	Gitt's Attention	36	Janick's Symphony	61
Babylon Lilac	20	Café au Lait Suprême	15	Dr. P.H. Riedell	27	Gitt's Crazy	22	Jowey Nicky	61
Babylon Red	20	Café au Lait Twist	15	Dusty Beauty	33	Gitt's Perfection <b>NEW</b>	16	Jowey Winnie	61
Bacardi	30	Café de Paris <b>NEW</b>	74	Dutch Delight	35	Glory of Heemstede	49	Just Married	76
Baccara	30	Caitlin's Joy	55	Dutch Pearl <b>NEW</b>	34	Golden Eye	59	Justyna	37
Bahia Blanca	30	Candy Time	32	Edge of Joy	88	Golden Scepter	59	Karma Amora®	37
Banana Baby	54	Cape Town <b>NEW</b>	26	Ellen Nauta	35	Great Silence	36	Karma Bon Bini	77
Bantling	54	Caramel Antique	31	Elma Elisabeth	21	Hamari Gold	16	Karma Maarten Zwaan®	49
Beatrice	54	Caravaggio	32	Emory Paul	16	Hapet Blue Eyes	16	Karma Naomi®	37
Belle of Barmera <b>NEW</b>	14	Caro	56	Engelhardt's Matador	27	Hapet Daydream	36	Karma Prospero®	38
Berner-Oberland	48	Centre Court	56	Erna Panzer	35	Happy Halloween	59	Karma Sangria	77
Big Brother	14	Chapeau Bas <b>NEW</b>	56	Erpeler Ley	27	Happy Hour	60	Kelsey Annie Joy	85
Bishop of Llandaff	81	Chat Noir	76	Esli	35	Hemisphere	37	Kelvin Floodlight	17
Bizon Bronze	31	Checkers	56	Eternal Snow	49	Hercules	22	Kennemerland	77
Bizon Red	31	Chicago	32	Evanah	27	Hillcrest Suffusion	60	Kenora Macop-B	78
Black Jack	75	Clearview Edie	76	Eveline	58	Holly Hill Black Beauty	37	Kick Off	38
Black Narcissus	75	Columbus	56	Fairway Spur	16	Honka Fragile	88	King Arthur	38

Kona	61	Moderato	63	Pink Perception	51	Samourai	81	Totally Tangerine	82
La Belle Epoque <b>NEW</b>	39	Molly Raven NEW	41	Pink Pop	65	Seattle	45	Twiggy	51
La Luna	22	Mondriaan	41	Pink Runner	44	Sebastian <b>NEW</b>	45	Tyrell	47
La Recoleta	38	Moorplace	73	Pink Silk	44	Seduction	45 45	Vancouver	80
		Mount Tacoma <b>NEW</b>	73	Pink Suffusion		Seniors Hope	45 45	Vancouver Vassio Meggos	24
Labyrinth	23				65				24 70
Labyrinth Twotone	23	Muchacha	41	Pink Sylvia (Sandra)	66	Silver Years	46	Veerle Veronne's Obsidian	88
Laughing Lizzy	38	Myrthe	41	Platinum Blonde	83	Skyfall Small World	84 73		00 71
Lavender Perfection	18	Nagano	50	Polar Ice	66			Viking	
Le Baron	27	Nashville	41	Polventum Supreme <b>NEW</b>	67	Smoothy	68	Vino	73
Lenny's Dream	62	Natal	64	Pooh	85	Snow Cap	68	Wanda's Aurora	18
Lilac Bull	63	Night Butterfly	84	Preference	79	Snowbound	25	White Love <b>NEW</b>	47
Lilac Time	24	Omega	78	Princess Nadine	82	Souvenir d'Été	69	White Onesta	52
Linda's Baby	62	Onesta	50	Purple Fox	67	Spartacus	25	White Perfection	19
Louis Walcher	28	Opportunity	64	R Mona	43	Speech	83	White Swan	28
Love Of My Life	39	Orange & Snow	42	Radegast	25	Stolze Von Berlin	73	White Wizard (Light Wizzard)	71
Ludwig Helfert	78	Orange Breeze	64	Rancho	51	Stratos	46	Wine Eyed Jill	71
Maaike	72	Orange Cassini	65	Rebecca's World	44	Strawberry Cream	46	Wizard Of Oz	70
Mama Mia	39	Orange Girl	42	Red Cap	67	Striped Nagano	51	Yarra Falls	24
Mambo	83	Orange King <b>NEW</b>	42	Red Fox	67	Striped Vulcan	80	Yellow Symphony	71
Mango Madness	18	Orange Pekoe	43	Red Labyrinth	23	Sunny Boy	69	Yelno Harmony <b>NEW</b>	52
Manoa	40	Orange Perception	50	Red Runner	44	Sunshine	87	Yvonne	52
Maroon Fox	63	Orsett Beauty	65	Renate Tozio	28	Sweet Fabienne	69	Zippity Do Da	73
Marshmellow Baby	63	Otto's Thrill	18	Rip City	79	Sweet Love	46	Zundert Mystery Fox	71
Megan Dean	63	P.G. Wodehouse	78	Ripples	80	Sweet Lucille <b>NEW</b>	47		
Melchior	40	Painted Black	43	Robann Regal	67	Sweet Nathalie	47		
Mikayla Miranda	24	Patches	28	Rocco	73	Sweet Sanne	46		
Mingus Alex	18	Peace Pact	51	Rock Star	83	Sweet Suzanne	69		
Miss Brandy	40	Peaches	43	Ruth Ann	68	Sylvia	69		
Misses Amy	83	Penhill Autumn Shade	79	Ryecroft Jan	68	Symphony	70		
Misses Dutch <b>NEW</b>	78	Penhill Dark Monarch	19	Safe Shot	68	Tangerine Dream	47		
Missis Miley <b>NEW</b>	40	Penhill Watermelon	19	Salmon Runner	45	Teesbrooke Audrey	85		
Mister Blue <b>NEW</b>	40	Pink Ardour	65	Salsa	68	Thomas A. Edison	24		
Mister Frans	49	Pink Pearl	66	Sam Hopkins	51	Torsade <b>NEW</b>	81		





**Ednie Flower Bulbs** 37 Fredon Marksboro Road Fredon, New Jersey 07860

### www.EdnieFlowerBulb.com "From Bulb to Bloom - Quality, Servive and Expertise"