Lesson plan for interview technique topic - duration 30 minutes+

Learning objectives

- · To understand the importance of first impressions
- To discover some simple techniques to ensure the interview has the best chance of success

Resources

- WizeUp powerpoint presentation
- Worksheet
- Videos
- Kahoot! quiz

Content & teaching activity Slides



Starter

Explain that there were 600,000 18-23 year old out of employment prior to covid

That is likely to double

Not because people are not looking for work or are not qualified

People just don't know how to take the opportunity when it presents itself.



This shows the importance of first impressions.

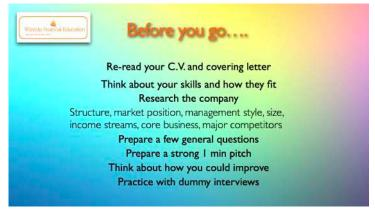
Ask students what they think Bob does for a living

He is actually a consultant in a hospital Ask which one of these two people students would buy a used car from and why

Ask which of these three candidates students would ask back for a second interview and why



Go through slide
This is what we ALL take into account when we meet someone
Often unconsciously



These are the practicalities of the interview
Go through
Re reading important because the interviewer will have a copy and you won't
Research the company - most young people don't bother - its important
Practice with a friend
If it goes wrong think about the good bits and the bits you could improve for

next time



More practicalities
Go through slide
Chat about appropriate dress for
different types of work.
Get to the area long before 10 minutes
but grab a coffee and prepare
Then turn up at the office 10 minutes
before
Nerves are normal and show that you
care



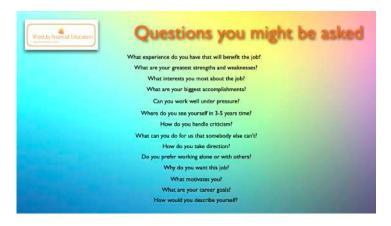
Go through gentlemen's dress Bring focus back to making a good first impression



Same for ladies



Things to think about in the interview Eye contact very important So is body posture Try to make it a conversation rather than just a question and answer session Your academic skills and experience got you here but its you ability to engage with people that will get you the job You may be given business cards - lay it on the table in front of the person, then you can use their names

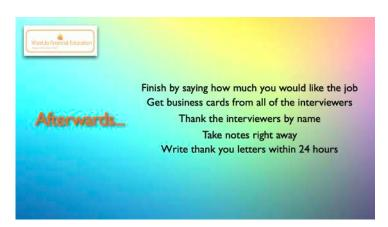


These are questions that could be asked to you

Look through them and prepare answers Certain at least two will come up.



These are some questions that you could ask if you don't have any others ALWAYS ask a question Don't talk about money until the topic has been raised by the employers - usually second or third interview.



Always thank the interviewers after Put some personal notes on the back of each card in case you meet them again Write an email at the end to thank them for the opportunity Could show a film from the website here is time allows

<u>Test Knowledge</u> Kahoot! Quiz on the website

Plenary

Carry out dummy interviews with students - preferably with outside help.