

Solid Home Inspections 13407 Nottoway Circle Cypress, TX 77429

(832)732-9475



2006 build - 3,611 sf Houston, TX

PROPERTY INSPECTION REPORT

Prepared For:	Sample Report	
•	(Name of Client)	
Concerning:	2006 build - 3,611 sf, Houston, TX (Address or Other Identification of Inspected Property)	
By:	David Gibbs, Lic #7406 TREC Professional Inspector 01/25/2021 (Name and License Number of Inspector) (Date)	
	(Name, License Number of Sponsoring Inspector)	

PURPOSE, LIMITATIONS AND INSPECTOR / CLIENT RESPONSIBILITIES

This property inspection report may include an inspection agreement (contract), addenda, and other information related to property conditions. If any item or comment is unclear, you should ask the inspector to clarify the findings. It is important that you carefully read ALL of this information.

This inspection is subject to the rules ("Rules") of the Texas Real Estate Commission ("TREC"), which can be found at www.trec.texas.gov.

The TREC Standards of Practice (Sections 535.227-535.233 of the Rules) are the minimum standards for inspections by TREC-licensed inspectors. An inspection addresses only those components and conditions that are present, visible, and accessible at the time of the inspection. While there may be other parts, components or systems present, only those items specifically noted as being inspected were inspected. The inspector is NOT required to turn on decommissioned equipment, systems, utility services or apply an open flame or light a pilot to operate any appliance. The inspector is NOT required to climb over obstacles, move furnishings or stored items. The inspection report may address issues that are code-based or may refer to a particular code; however, this is NOT a code compliance inspection and does NOT verify compliance with manufacturer's installation instructions. The inspection does NOT imply insurability or warrantability of the structure or its components. Although some safety issues may be addressed in this report, this inspection is NOT a safety/code inspection, and the inspector is NOT required to identify all potential hazards.

In this report, the inspector shall indicate, by checking the appropriate boxes on the form, whether each item was inspected, not inspected, not present or deficient and explain the findings in the corresponding section in the body of the report form. The inspector must check the Deficient (D) box if a condition exists that adversely and materially affects the performance of a system or component or constitutes a hazard to life, limb or property as specified by the TREC Standards of Practice. General deficiencies include inoperability, material distress, water penetration, damage, deterioration, missing components, and unsuitable installation. Comments may be provided by the inspector whether or not an item is deemed deficient. The inspector is not required to prioritize or emphasize the importance of one deficiency over another.

Some items reported may be considered life-safety upgrades to the property. For more information, refer to Texas Real Estate Consumer Notice Concerning Recognized Hazards or Deficiencies below.

THIS PROPERTY INSPECTION IS NOT A TECHNICALLY EXHAUSTIVE INSPECTION OF THE STRUCTURE, SYSTEMS OR COMPONENTS. The inspection may not reveal all deficiencies. A real estate inspection helps to reduce some of the risk involved in purchasing a home, but it cannot eliminate these risks, nor can the inspection anticipate future events or changes in performance due to changes in use or occupancy. It is recommended that you obtain as much information as is available about this property, including any seller's disclosures, previous inspection reports, engineering reports, building/remodeling permits, and reports performed for or by relocation companies, municipal inspection departments, lenders, insurers, and appraisers. You should also attempt to determine whether repairs, renovation, remodeling, additions, or other such activities have taken place at this property. It is not the inspector's responsibility to confirm that information obtained from these sources is complete or accurate or that this inspection is consistent with the opinions expressed in previous or future reports.

ITEMS IDENTIFIED IN THE REPORT DO NOT OBLIGATE ANY PARTY TO MAKE REPAIRS OR TAKE OTHER ACTIONS, NOR IS THE PURCHASER REQUIRED TO REQUEST THAT THE SELLER TAKE ANY ACTION. When a deficiency is reported, it is the client's responsibility to obtain further evaluations and/or cost estimates from qualified service professionals. Any such follow-up should take place prior to the expiration of any time limitations such as option periods. Evaluations by qualified tradesmen may lead to the discovery of additional deficiencies which may involve additional repair costs. Failure to address deficiencies or comments noted in this report may lead to further damage of the structure or systems and add to the original repair costs. The inspector is not required to provide follow-up services to verify that proper repairs have been made.

Property conditions change with time and use. For example, mechanical devices can fail at any time, plumbing gaskets and seals may crack if the appliance or plumbing fixture is not used often, roof leaks can occur at any time regardless of the apparent condition of the roof, and the performance of the structure and the systems may change due to changes in use or occupancy, effects of weather, etc. These changes or repairs made to the structure after the inspection may render information contained herein obsolete or invalid. This report is provided for the specific benefit of the client named above and is based on observations at the time of the inspection. If you did not hire the inspector yourself, reliance on this report may provide incomplete or outdated information. Repairs, professional opinions or additional inspection reports may affect the meaning of the information in this report. It is recommended that you hire a licensed inspector to perform an inspection to meet your specific needs and to provide you with current information concerning this property.

TEXAS REAL ESTATE CONSUMER NOTICE CONCERNING HAZARDS OR DEFICIENCIES

Each year, Texans sustain property damage and are injured by accidents in the home. While some accidents may not be avoidable, many other accidents, injuries, and deaths may be avoided through the identification and repair of certain hazardous conditions. Examples of such hazards include:

- malfunctioning, improperly installed or missing ground fault circuit protection (GFCI) devices for electrical receptacles in garages, bathroom, kitchens, and exterior areas;
- malfunctioning arc fault protection (AFCI) devices;
- ordinary glass in locations where modern construction techniques call for safety glass;
- malfunctioning or lack of fire safety features such as, smoke alarms, fire-rated doors in certain locations, and functional emergency escape and rescue openings in bedrooms;
- malfunctioning carbon monoxide alarms;
- excessive spacing between balusters on stairways and porches;
- improperly installed appliances;
- improperly installed or defective safety devices;
- lack of electrical bonding and grounding; and
- lack of bonding on gas piping, including corrugated stainless steel tubing (CSST).

To ensure that consumers are informed of hazards such as these, the Texas Real Estate Commission (TREC) has adopted Standards of Practice requiring licensed inspectors to report these conditions as "Deficient" when performing an inspection for a buyer or seller, if they can be reasonably determined.

These conditions may not have violated building codes or common practices at the time of the construction of the home, or they may have been "grandfathered" because they were present prior to the adoption of codes prohibiting such conditions. While the TREC Standards of Practice do not require inspectors to perform a code compliance inspection, TREC considers the potential for injury or property loss from the hazards addressed in the Standards of Practice to be significant enough to warrant this notice.

Contract forms developed by TREC for use by its real estate licensees also inform the buyer of the right to have the home inspected and can provide an option clause permitting the buyer to terminate the contract within a specified time. Neither the Standards of Practice nor the TREC contract forms requires a seller to remedy conditions revealed by an inspection. The decision to correct a hazard or any deficiency identified in an inspection report is left to the parties to the contract for the sale or purchase of the home.

INFORMATION INCLUDED UNDER "ADDITIONAL INFORMATION PROVIDED BY INSPECTOR", OR PROVIDED AS AN ATTACHMENT WITH THE STANDARD FORM, IS NOT REQUIRED BY THE COMMISSION AND MAY CONTAIN CONTRACTUAL TERMS BETWEEN THE INSPECTOR AND YOU, AS THE CLIENT. THE COMMISSION DOES NOT REGULATE CONTRACTUAL TERMS BETWEEN PARTIES. IF YOU DO NOT UNDERSTAND THE EFFECT OF ANY CONTRACTUAL TERM CONTAINED IN THIS SECTION OR ANY ATTACHMENTS, CONSULT AN ATTORNEY.

ADDITIONAL INFORMATION PROVIDED BY INSPECTOR

For purposes of identification and reporting, we will describe the locations of this property, left or right, front or rear, as though viewing the building from the street.

Weather: Partly cloudy, It rained prior to the inspection

<u>Temperature</u>: The outside temperature was 70 to 75 degrees

Present: The Inspector, Client and Client's Realtor

Property age: The age of the property as was listed as approximately 14 years old.

<u>Structure Type</u>: The house described was platform type wood framing with exterior veneer and/or siding and gypsum board interior wall / ceiling covering.

Note: This inspection is visual in nature and in the absence of visual indicators, can not determine if the house was previously flooded. No inspection or testing for presence of wood destroying insects/organisms, mold, biological or chemical contamination was performed and conditions may exist in inaccessible areas inside walls that are not reported. We recommend buyer obtain additional information regarding previous damage claims on the property and review the seller's disclosure. A CLUE Report (Comprehensive Loss Underwriting Exchange) from the seller or insurance agent can provide dates of claims, insurance company(ies) involved, type of policy, whether loss was related to a named catastrophe (hurricane, etc.), the amount paid and cause of the loss.

Note: There was limited access to the garage, attic and interior surfaces, systems and components because of the presence of personal belongings. Our observations were limited to the areas where we had access. With greater access and an opportunity for examination, reportable conditions may be discovered.



Note: The detached deck, pool, spa and related equipment were not inspected. No representations or warranties are made as to the existing or possible future condition of the pool and/or spa.

FOR REFERENCE WHILE REPORT READING:

Health & Safety related items are printed in bold print.

Items that are underlined may be recommended repair or further investigation to prevent more extensive damage or indicate non-compliance with current building standards.

Regular text indicates minor repair or preventive maintenance type items.

Comments in italics are generally FYI (for your information) and don't require any action.

Table of Contents

Cover Page	1
Cover Page	1
Title Pages	2
Additional Info Provided By Inspector	2
TOC	6
Structural Systems	7
Foundations	7
Grading and Drainage	7
Roof Covering Materials	9
Roof Structures and Attics	11
Walls (Interior and Exterior)	12
Ceilings and Floors	15
Doors (Interior and Exterior)	16
Windows	18
Stairways (Interior and Exterior)	19
Fireplaces and Chimneys	20
Porches, Balconies, Decks, and Carports	20
Other	20
Electrical Systems	21
Service Entrance and Panels	21
Branch Circuits, Connected Devices, and Fixtures	22
Heating, Ventilation and Air Conditioning Systems	25
e e e e e e e e e e e e e e e e e e e	25 25
Heating Equipment	26
Cooling Equipment Duat Systems, Chases, and Vents	29
Duct Systems, Chases, and Vents Plumbing Systems	29
. .	
Plumbing Supply, Distribution Systems and Fixtures Project Wester and Vester	29
Drains, Wastes, and Vents	31
Water Heating Equipment Hadro Massaca Thereau Faviane and	32
Hydro-Massage Therapy Equipment	33
Other Analianasa	33
Appliances	33
<u>Dishwashers</u>	33
Food Waste Disposers	34
Range Hood and Exhaust Systems	34
Ranges, Cooktops, and Ovens	34
Microwave Ovens Machania Falsand Market and Barket a	35
Mechanical Exhaust Vents and Bathroom Heaters	35
Garage Door Operators Date Follows Sections	35
Dryer Exhaust Systems	36
Other 1.C.	37
Optional Systems	37
Landscape Irrigation (Sprinkler) Systems	37
Summary pages	39
Summary	39
<u>Inspection Agreement</u>	42

Report Identification: 210125DG, 2006 build - 3,611 sf, Houston, TX I=Inspected NI=Not Inspected NP=Not Present **D=Deficient** NI NP D I. STRUCTURAL SYSTEMS A. Foundations *Type of Foundation(s)*: Slab on grade Comments: The foundation appeared to be supporting structure, however, indicators of differential settlement / movement of foundation were observed. Movement indicators include but are not limited to: repaired cracks in brick veneer, cracks in foundation (garage floor), cracks in sheetrock, doors that are not square in jamb, floors not level (upstairs). In my opinion the movement indicators were typical for age and type of construction. No foundation repair is recommended at this time. We recommend monitor for changes and address related items noted in Grading and Drainage section below. If this is a concern, we recommend further investigation by a qualified foundation repair contractor. Foundation slabs are not completely level, rigid or perfectly stationary. As the underlying soils move, slabs will move up and down and may tilt (uniform deflection) or bend (differential deflection). Soils movements are caused by conditions including: 1] the shrinking and swelling of expansive soils as they dry and get wet; 2] by the settlement of fill dirt that has not been fully compacted; 3] the heaving of soils where the land has been cut and 4] pressure from roots of large trees. As underlying soils move, any slab that they support will shift. Because slabs, and the structures that rest on them, are more rigid than the soils on which they rest, the manner in which slabs and soils interact is complex. Determining adequacy and composition of soils below foundation and materials inside foundation is outside the scope of this inspection. The presence and/or type and condition of vapor barrier installed during construction was not determined and was not accessible to inspector. Determining elevation of foundation as related to flood plain was not determined. If any of these are a concern, we recommend further investigation by a qualified contractor. B. Grading and Drainage Comments: GRADING AND DRAINAGE:

Note: Proper grading is required to minimize water buildup near the foundations. Soil should slope away from the building to create consistent soil moisture content around perimeter for best foundation performance. Roofing system gutter discharge should also be directed away from the foundations to minimize excessive moisture buildup.

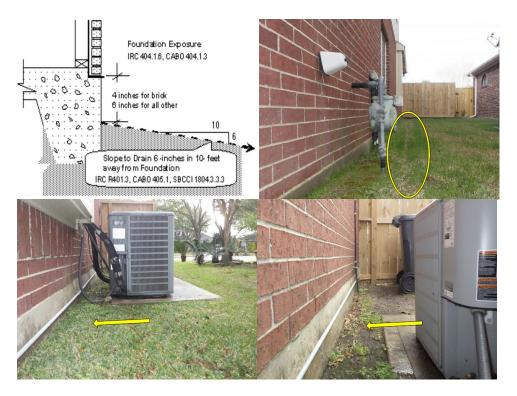
Underground yard drainage system not checked / inspected except as noted below. Inspector did not verify yard drains operate properly and that there are no collapsed or clogged areas. Inspector (or anyone else) is unable to induce sufficient quantity of water to determine if system will operate properly when needed. Recommend observing performance during heavy rains and ensure system is maintained / cleaned.

NI NP D

I=Inspected

NI=Not Inspected NP=Not Present D=Deficient

Soil grading had depressions or inadequate / negative slope in some areas and did not appear to properly direct runoff water away from foundation as required according to today's standards (6" drop in 10' Ref: IRC 401.3). This may promote water penetration, adversely affect the foundation and cause differential settlement. We recommend repair as necessary.



The soil level was too high in front flower bed. Common industry practice requires a clearance of at least 4 inches between grade level and siding or masonry veneer. High soil level promotes water penetration / wood rot and is considered a conducive condition to termite activity. We recommend repair as necessary.



ROOF DRAINAGE AND GUTTERS:

NI=Not Inspected

NP=Not Present

D=Deficient

NI NP D

We recommend addition of rain gutters where not present to help improve drainage and foundation performance. Gutters with downspouts and splashblocks at bottom will minimize erosion and foundation movement associated with expansive soils.



Runoff water from the roof gutters discharged next to the building at front and rear, trapping water in depression next to foundation. For improved foundation performance we recommend direct runoff water sufficiently away from the building prevent erosion and saturation of the soil at foundation.



☑ □ □ ☑ C. Roof Covering Materials

Types of Roof Covering: Asphalt / Fiberglass Composition Shingles Viewed From: From Ground / Remote Extension Camera Comments:

ROOF SURFACE:

Note: Inspector did not lift shingles to check roof fastener installation, due to potential for damage to the shingles and the sealant bonding that secures them. Inspector may not be able to determine if a roof overlay exists (2 layers of shingles). If further information is desired, we recommend consult a qualified roofing contractor for additional information. The roof was inspected while wet and some areas had limited visibility. Granular loss of shingles (which can indicate advanced age, hail damage or damage from

I=Inspected NI=Not Inspected NP=Not Present D=Deficient

NI NP D

foot traffic) had limited visibility and may become apparent when dry. For additional information, we recommend obtain full inspection from a qualified roofing contractor.

A discoloration of shingles was noted in some areas that is most likely related to algae growth. A common type is gloeocapsa magma that is spread through airborne spores. This is primarily a cosmetic concern that according to the Asphalt Roofing Manufacturer's Association, does <u>not</u> damage shingles. There are products and services that can clean shingles without damage.

Observed exposed fasteners, minor cracking and surface granular loss of shingles in some areas. This is typical wear. We recommend preventive maintenance, seal exposed fasteners, repair or seal any cracks to prevent water penetration.



VISIBLE FLASHING / ROOF PENETRATIONS:

Lower edge of flashing was lifted or not sealed down at right rear where roof meets base of wall. Wind driven rains can cause water penetration. We recommend repair / seal as necessary.

I=Inspected

NI=Not Inspected

NP=Not Present

D=Deficient

NI NP D



MISCELLANEOUS:

We make every effort to identify roof leaks, however this visual inspection can not guarantee that there are none. We recommend monitor for leakage and take action as necessary.

Unused satellite dish components were observed on roof. We recommend remove fasteners and seal holes to prevent water penetration.



\square \square \square \square D. Roof Structures and Attics

Viewed From: Furnace Platforms and Walkways Approximate Average Depth of Insulation: 10 Inches Comments:

ROOF STRUCTURE AND FRAMING:

Visible attic framing appeared to be in serviceable condition. No deficiencies were noted.

ATTIC VENTILATION / INSULATION:

Visible attic insulation appeared to be in serviceable condition. No deficiencies were noted.

ATTIC ACCESS, LADDERS & WALKWAYS:

I=Inspected NI=Not Inspected NP=Not Present D=Deficient

I NI NP D

Not all areas of attic were accessible to inspection.

☑ □ □ ☑ E. Walls (Interior and Exterior)

Comments:

Note: Our review of the walls is a visual inspection. The inside of the finished walls were not accessible (except as noted below).

INTERIOR:

Some areas may not be visible because of furnishings and/or stored items. Cabinets drawers / doors and cosmetic items are typically not included.

Some of the walls appeared to be recently painted. Conditions may be present that were not visible during the inspection.

Separation of window frame from interior drywall and corner gaps in door trim were observed in some areas. Corner cracks and previous repairs in walls were observed. This may be an indication of movement in the structure. (Photos are examples only and do not represent all instances of condition.) Flexible patching materials are recommended to prevent recurrence. We recommend monitor for changes and take action as necessary.



NI=Not Inspected

NP=Not Present

D=Deficient

NI NP D



Observed water stains or damage at a living room window area. Moisture detection equipment indicated that the area was not wet at time of inspection. We recommend inquire with seller about cause of moisture and previous repair, monitor for water penetration and repair as necessary.



EXTERIOR:

The insulation, water proofing and flashings were concealed behind wall covering and were generally inaccessible, could not be fully inspected.

Observed non-professional repairs of mortar cracks at front of garage. The masonry expansion joint at right side appeared to be spreading (wider at top than bottom). Typically these are a result of movement in the structure. Repair of the cracks for a better appearance would be considered optional. We recommend sealing cracks to prevent water penetration and monitor for changes that may indicate movement.

NI=Not Inspected

NP=Not Present

D=Deficient

NI NP D



Observed caulking missing or deficient around wall penetrations. We recommend all wall gaps for vents / plumbing / electrical etc, be caulked to prevent water penetration.



I=Inspected

NI=Not Inspected

NP=Not Present

D=Deficient

NI NP D

Sections of the wood trim were loose or deteriorated on chimney and some windows. We recommend repair or replace as necessary.



MISCELLANEOUS:

Moisture in drywall and wood may promote microorganism growth, often in concealed areas. Inspecting for the presence of mold is outside the scope of this inspection and is regulated by the Texas Department of State Health Services. If further information is required, we recommend contacting a licensed contractor.

Vegetation was observed in contact with exterior walls in one or more areas. Vegetation contacting walls attracts insects and increases moisture levels. We recommend trim away from walls. Walls concealed by dense vegetation are considered inaccessible and conditions in need of repair may be discovered once the vegetation is trimmed or removed.

\checkmark			\checkmark	

F. Ceilings and Floors

Comments:

CEILINGS:

Some of the ceilings appeared to be recently painted. Conditions may be present that were not visible during the inspection.

FLOORS:

I=Inspected

NI=Not Inspected


NP=Not Present

D=Deficient

NI NP D

There were hairline cracks in the garage floor (part of house foundation / slab). These can be caused by shrinkage during construction and/or foundation movement. These can be patched or painted for cosmetic reasons only. We recommend monitor for changes.

The interior floors were sloped or uneven in upstairs hall / gameroom. The floor may have been built this way or may have settled since construction. If this is a concern, we recommend further inspection by a qualified contractor for repair recommendation.



The flooring in some upstairs locations squeaked when walked on. This does not affect the functional use of the flooring. Squeaks can usually be eliminated, if desired, by additional attachment of the subfloor to the floor joists.

G. Doors (Interior and Exterior)

Comments:


Multiple interior doors and front exterior door appeared to have been replaced. Doors were not square in jamb and 4 would not latch or rubbed frame. We recommend repair / adjustment to restore these doors to a serviceable condition. This may be an indication of foundation movement and/or improper installation.

NI=Not Inspected

NP=Not Present

D=Deficient

NI NP D



The upstairs front bathroom door was missing. We recommend repair or replace as necessary.



The right rear bedroom interior door was damaged, but functional. For cosmetic reasons, we recommend replace.

I=Inspected

NI=Not Inspected

NP=Not Present

D=Deficient

NI NP D



The garage passage door appeared to be fire-resistive construction, but lacked the presently required self-closing mechanisms. This may have not been required when house was constructed, however, a greater margin of safety would be achieved by installing a self closer. (Ref IRC 302.5.1)



Comments:

Note: Window coverings / blinds etc, were not checked / inspected. Windows blocked by personal items were not inspected. Detecting presence of and determining proper installation of Low-E glass is outside the scope of, and not included in this inspection. For buildings with dual pane windows, failed seals (condensation) on insulated glass units are common, often difficult to see and sometimes can only be seen when the weather conditions are correct and the windows are clean. Failed seals are primarily a cosmetic consideration (loss of insulating quality is negligible). We make every effort to identify failed seals, however; we can make no guarantee that all windows with failed seals have been identified. Tinted window film had been applied to windows in one or more areas. This can cover evidence of failed seals on double pane (insulated) glass.

NI=Not Inspected

NP=Not Present


D=Deficient

NI NP D



One or more window screens were missing or damaged. We recommend repair or replace as necessary.

The springs clips (lift mechanisms) have come loose on windows in one or more areas. This means they will not stay up when opened. We recommend repair as necessary.



Observed upstairs windows with sills below 24" in one or more areas. This may be a falling hazard for small children. We recommend installation of child safety barriers in these areas as required according to today's standards (Ref: IRC 312.2.1).



I=Inspected NI=Not Inspected NP=Not Present D=Deficient

I NI NP D

I. Stairways (Interior and Exterior)

Comments:

The stairway(s) appeared to be in serviceable condition. No deficiencies were noted.

✓ □ □ □ ✓ J. Fireplaces and Chimneys

Comments:

The interior of the chimney flue was only examined from the fireplace which allowed only limited access and visibility. With access and an opportunity for examination, reportable conditions may be discovered.

The fireplace was missing a device to keep damper from completely closing as required according to today's standards when a gas appliance (gas log or log lighter) is present. A clamp on the edge of the damper is commonly used. This will help prevent an inadvertent buildup of combustible gas and/or combustion product (including carbon monoxide) in the event the damper is not opened when in use. (Ref: IRC G2453.1)



☑ □ □ K. Porches, Balconies, Decks, and Carports Comments:

There were hairline cracks in the porch / patio (part of house foundation / slab). These can be caused by shrinkage during construction and/or foundation movement. These can be patched or painted for cosmetic reasons only. We recommend monitor for changes.

D=Deficient I=Inspected NI=Not Inspected NP=Not Present

NI NP D

L. Other

Comments:

Note: The detached deck and stairs were not inspected, but in passing was noted to be amateurish and not built as required according to today's standards (missing guard rail, improper support, posts not secured, etc). We recommend inspection and repair by a specialist contractor to ensure structure is safe.



II. **ELECTRICAL SYSTEMS**

A. Service Entrance and Panels

Comments:

- Service Wiring: Underground service lateral
- Main Electric Service Panel: In Garage
- Feeder Wire Material: Aluminum
- Approximate Service Capacity: 200 Amps

Approximate service capacity was based on main breaker / panel rating. No service voltage or amperage testing was performed. It was not determined if breaker labels are accurate (including AFCI coverage).

There was no anti-oxidant compound (grease) visible on the aluminum feeder wire connections as required by TREC. Antioxidant is applied to aluminum connections to prevent oxidation which leads to electrical resistance and heat. (This may not be required by manufacturers of modern aluminum cables and equipment.) For maximum protection, we recommend apply antioxidant to connections.

I=Inspected

NI=Not Inspected

NP=Not Present

D=Deficient

NI NP D



Observed improper wire colors in electric service panel. This can be hazardous for service personnel. Positive / hot conductors (to breakers) should only be black or red, Neutral are white, grounding are green or bare. We recommend use caution when working in panel and mark wires inside panel when possible.



\square \square \square \square \square \square

B. Branch Circuits, Connected Devices, and Fixtures

Type of Wiring: Copper Non-Metallic Sheathed Cables *Comments*:

BRANCH WIRING:


A running splice (improper connection) was observed at power supply for chandelier over stairs. We recommend repair or replace as necessary.

NI=Not Inspected

NP=Not Present

D=Deficient

NI NP D



FIXTURES / OUTLETS / SWITCHES:

Not all outlets were checked / inspected / accessible in furnished residence.

Outlets located in inaccessible areas (e.g., garage ceilings, exterior soffits, etc.) are not individually tested. Landscape lighting, wiring and timers were not checked / inspected. Some exterior lights with photo cell sensor, motion sensor or timer controls. These fixtures were not checked / inspected.

Observed three closet lights with diffuser / globe missing. We recommend replace.



Observed loose light fixture in left front bedroom closet. We recommend repair as necessary.



NI=Not Inspected

NP=Not Present

D=Deficient

NI NP D

Observed one or more areas in kitchen where space between face plate and edge of electrical junction box exceeds ½ inch allowable for non-combustible surfaces according to today's standards (Ref IRC 3907.3). We recommend install spacer - spark ring to reduce possible fire hazard.



SMOKE AND CARBON MONOXIDE ALARMS / DETECTORS:

A carbon monoxide (CO) alarm was missing. We recommend the installation of a Carbon Monoxide alarm in home with fuel burning appliances as required by state law.

One or more smoke alarms appeared older and may not be reliable. The expected service life of a smoke alarm is approximately 10 years and sensors may lose effectiveness at 7-8 years according to CPSC. We recommend they be replaced to enhance fire safety.



Note: Smoke / carbon monoxide alarms that are connected to alarm systems or automation are not operated or tested. We recommend further inspection / testing to verify operation. We do not check the function of the smoke or carbon monoxide alarms, except to push test button. Only alarms accessible (within reach without ladder) were tested. Alarms are not tested with actual smoke or carbon monoxide. Alarm over 10 years old and as little as 7 years old may begin to lose effectiveness and should be replaced. The installation of smoke alarms is required inside all bedrooms and outside within the

I=Inspected

NI=Not Inspected

NP=Not Present

D=Deficient

NI NP D

proximity of the doors to those rooms with at least one alarm per level. The installation of carbon monoxide (CO) alarm is required in homes with fuel-fired appliance(s). We do recommend testing all smoke alarm(s) upon occupying the home for the first time. All batteries in the smoke alarm(s) that are battery powered and/or battery back up should also be changed when first occupying the home. We recommend the batteries be replaced two times a year, as well as testing the function of all smoke alarm(s) as recommended by the manufacturer. The installation of Type ABC fire extinguisher(s) at the kitchen, laundry, and garage, if applicable, is also advised. For more information, go to http://www.cpsc.gov//PageFiles/119009/559.pdf and http://www.cpsc.gov/en/Safety-Education/Safety-Guides/Home/Carbon-Monoxide/

OTHER ELECTRICAL ITEMS:

The automation / data / audio / video / telephone / alarm system wiring and components are outside the scope of this inspection and were not operated, checked or inspected.

III. HEATING, VENTILATION AND AIR CONDITIONING SYSTEMS

A. Heating Equipment

Type of Systems: Forced Air Furnace *Energy Sources*: Gas / Electric

Comments:

The furnace appeared to be properly installed except as noted below and operating normally. No service record was found at the furnace. To maximize service life we recommend the furnace be serviced and an annual service log started.

Note: The heat exchanger, also referred to as the combustion chamber, is the area in the heater where combustion takes place. The nature and configuration of most furnaces is that the openings of the heat exchanger prevent visual access to most of its surface. Thus, any observations available to the building inspector will be limited and we can make no guarantee that the heat exchanger(s) is crack free. No carbon monoxide testing was performed. A cracked heat exchanger is considered unsafe. the local utility or heating contractor can perform a more detailed and definitive evaluation of the heat exchanger.

- Heating Unit: Upstairs
- Approximate Year Manufactured: 2006
- Approximate BTU Input: 50,000
- Heating Unit: Downstairs
- Approximate Year Manufactured: 2006
- Approximate BTU Input: 75,000

I=Inspected

NI=Not Inspected

NP=Not Present

D=Deficient

NI NP D

The upstairs furnace vent was sagging down, not properly connected to furnace. The vent was improperly supported with plastic strap and contacting wiring. This is a possible fire and carbon monoxide hazard (if disconnected). We recommend further inspection by a licensed HVAC technician and repair as needed.



☑ ☐ ☑ B. Cooling Equipment

Type of Systems: Compressed Gas / Central Forced Air *Comments*:

One or more air conditioner components has exceeded the expected serviceable life span (typically about 15 years with regular service). The older refrigerant (R22) is no longer manufactured and may become unavailable in the future. Observed air conditioner unit was cooling, but not as much as typical. Desired temperature differential (difference between input and output temperature) is 16 to 20 degrees. This can be caused by a number of factors. We recommend further inspection by a licensed HVAC technician and repair or replace as necessary.

Cool outside ambient temperature prevented operation of A/C under typical Texas summer conditions. Client is advised unit was operated under light heat load conditions. IE: A unit that appears to cool well on a cool day may not perform adequately during a hot summer. If this is a concern, we recommend further inspection by a licensed HVAC technician.

NI=Not Inspected

NP=Not Present

D=Deficient

NI NP D

The evaporator coil is the part of the air conditioner system in the attic where expanding refrigerant cools the coils and then the air fan blows across it. Typically the evaporator coil is enclosed in a case and is not accessible during a home inspection. The condensing unit case is not disassembled or opened, refrigerant charge is not checked or tested for leaks. The air filter should be changed regularly to allow proper airflow and keep the evaporator coil debris - free. Evaporator Coils and Condensing Unit Coils (outside) need to be regularly serviced and cleaned for proper air flow, maximum efficiency and cooling. Air conditioner temperature differentials are determined by testing at return air and (lowest temperature) supply with an infrared thermometer. This can be less accurate testing than can be done by a licensed HVAC technician with specialized equipment and methods, many factors including multi stage condensing units, fresh air intake operation and filter condition can affect this test.

- Condensing Unit Front: Upstairs
- Approximate Year Manufactured: 2019
- Approximate Capacity: Approximately 3 tons
- Evaporator Coil: Upstairs
- Approximate Year Manufactured: 2017
- Approximate Capacity: Approximately 3 tons
- Temperature Differential (Input Output Temperature)
 - 75 61 = 14
- Condensing Unit Rear: Downstairs
- Approximate Year Manufactured: 2011
- Approximate Capacity: Approximately 4 tons
- Evaporator Coil: Downstairs
- Approximate Year Manufactured: 2006
- Approximate Capacity: Approximately 4 tons
- Temperature Differential (Input Output Temperature)

$$72 - 62 = 10$$

Observed air conditioner units were cooling, but not as much as typical. Desired temperature differential (difference between input and output temperature) is 16 to 20 degrees. This can be caused by a number of factors. We recommend further inspection by a licensed HVAC technician and service as necessary.

NI=Not Inspected

NP=Not Present

D=Deficient

NI NP D

Observed corrosion or water stains below the air conditioner evaporator coil in the furnace / emergency drain pan / floor. This is an indication of past or current leakage of condensation from evaporator coil or drain line. We recommend further inspection by a licensed HVAC technician and repair if/as necessary.



The downstairs unit secondary drain pan is heavily corroded from condensation dripping from the evaporator coil. We recommend further inspection by a licensed contractor for repair of leak and replacement of pan.



Observed evaporator coil primary drain line was not properly insulated. We recommend insulating the primary condensate drain along entire length in attic to prevent condensation dripping from outside of pipe onto attic floor / ceiling below.



NI=Not Inspected

NP=Not Present

D=Deficient

NI NP D

The primary condensation drain hoses from both air conditioners were was restricted / kinked where connecting to the upstairs bathroom sink drains. We recommend adjusting hose to relieve strain and reduce potential for drain to become obstructed.



C. Duct Systems, Chases, and Vents

Comments:

Air distribution was checked with infrared thermometer in cooling or heating mode depending on weather conditions. Some ducts were concealed in walls/ceilings/floors and inaccessible. The interior of ducts are inaccessible to inspector, collect debris / dust over time and need periodic maintenance. Air flow metering at supply is outside the scope of this inspection.

The disposable HVAC system filter was dirty. This can decrease the efficiency of the HVAC system and possibly cause damage and/or reduced system service life. We recommend the filter be replaced.



IV. PLUMBING SYSTEMS

I=Inspected NI=Not Inspected NP=Not Present D=Deficient

I NI NP D

☑ □ □ ☑ A. Plumbing Supply, Distribution Systems and Fixtures

Location of water meter: At Street

Location of main water supply valve: Garage

Static water pressure reading: Approx. 57 PSI tested at hose bib

Comments:

The water and gas supply piping were inspected in a visual manner only according to TREC standards of practice. The majority of water and gas supply piping was inaccessible (inside attic / walls / foundation) and not inspected. The gas lines were not pressure tested (that can only be done by a licensed plumber). Tub overflow drains are not tested when there is no access due to possibility of causing damage to finished surfaces. Shutoff valves for water supply to sinks and toilets are not tested due to possibility of leaks leading to damage (these have limited service life and can break or leak when turning valve). Bidet toilet seats are excluded and not inspected. If additional information about the water and gas supply system is desired, we recommend consulting a licensed plumber.

WATER SUPPLY PLUMBING:

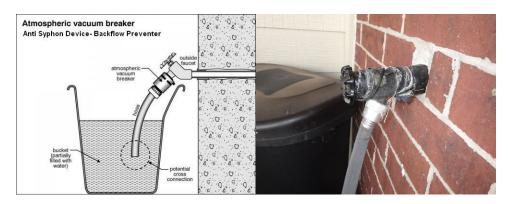
Supply Pipe Material: Copper

GAS SUPPLY PLUMBING:

Supply Pipe Material: Iron

FAUCETS & FIXTURES:

The rear exterior hose bib was missing backflow preventer device required according to today's standards (IRC P2902.3). This is a possible hazard. We recommend install approved backflow prevention devices at all exterior hose bibs.



The upstairs right bathroom toilet(s) was loose at the floor. While no leakage was evident, this is conducive to leakage and damage over time. The toilet should be removed and reset upon a new wax seal.

NI=Not Inspected

NP=Not Present

D=Deficient

NI NP D



The cultured marble bathroom sink in one or more areas has surface deterioration / cracking. No leaking was visible. This is primarily a cosmetic concern that can be refinished for a better appearance.



One or more bathtub drain stops was missing or inoperative. We recommend repair or replace as necessary.



I=Inspected NI=Not Inspected NP=Not Present D=Deficient

I NI NP D

☑ □ □ □ B. Drains, Wastes, and Vents

Comments:

The main sewer cleanout was observed in front yard. Drain / vent material was PVC (Plastic).

The exposed and accessible drain, waste and vent lines were in serviceable condition, however, most of the drain lines were inaccessible because they were installed under the concrete slab. Laundry room floor drain and washing machine drain was not checked. Hydrostatic pressure test / camera test of sewer lines specifically excluded. If further inspection for leaks is desired, we recommend you retain the services of a Leak Detection company.

☑ □ □ ☑ C. Water Heating Equipment

Energy Sources: Natural Gas

Capacity: 50 gallons

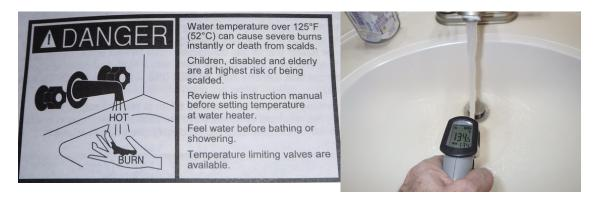
Comments:

Approximate Year Manufactured: 2019

The water heater appeared to be installed and operating properly except as noted below.

The water heater tank should be drained yearly. This prevents the build up of minerals in the bottom of the storage tank. Minerals built up in the tank will reduce efficiency and can promote corrosion of the tank. The sacrificial anode inside the tank should be inspected periodically as required according to manufacturer's recommendations and replaced if necessary to minimize corrosion.

The water heater temperature was set too high. Excessive temperature is a scalding hazard for children, and uses additional energy. The CPSC recommends the temperature setting be maximum 120 degrees for safer operation.



There was a pan under the water heater to catch dripping water but no drain to exterior

NI=Not Inspected

NP=Not Present

D=Deficient

NI NP D

was visible. This may cause water to leak into wall if tank leaks. We recommend further inspection by a licensed plumber and repair or replace as necessary. to exterior.



TEMPERATURE & PRESSURE RELIEF VALVE(S):

The water heater was equipped with a temperature and pressure relief valve. This device is an important safety device and should not be altered or tampered with. The drain line was correctly configured and in serviceable condition. We do not attempt to operate water heater Temperature & Pressure relief valves because valve operation often times results in leakage. Manufacturer's recommend testing yearly. If the valve fails to reset and leaks, replacement is necessary. Manufacturer's recommend the valve be serviced (disassembled and inspected) or replaced every three years. If there is no record of this, we recommend it be serviced.

T&P Relief Valve Reinspection

Temperature and pressure relief valves should be reinspected at least once every three years by a licensed plumbing contractor or authorized inspection agency to ensure that the product has not been affected by corrosive water condition and to ensure that the valve and discharge line have not been altered or tampered with illegally. Certain naturally occurring conditions may corrode the valve or its components over time, rendering the

valve inoperative. Such conditions are not detectable unless the valve and its components are physically removed and inspected. An unauthorized person must not attempt to conduct this inspection.



Mineral build-up can render T&P Valve inoperative.



	\square	D.	Hydro-Massage Therapy Equipment Comments:
V		Е.	Other Comments:

V. APPLIANCES

Report Identification: 210125DG, 2006 build - 3,611 sf, Houston, TX I=Inspected NI=Not Inspected NP=Not Present **D=Deficient** NI NP D A. Dishwashers Comments: The dishwasher appeared to be in serviceable condition and responded to its basic controls. No attempt was made to test all functions of the dishwasher or run through a full cycle. **B.** Food Waste Disposers Comments: The disposal appeared to be properly installed and in serviceable condition. C. Range Hood and Exhaust Systems Comments: The kitchen exhaust fan did not vent to the exterior. Instead it recirculates air through a filter and back into the room. The filter must be changed periodically. The exhaust fan motor appeared weak. This typically indicates advanced wear and that the unit is near the end of its useful life. We recommend further inspection by a specialist contractor and repair or replace as necessary. D. Ranges, Cooktops, and Ovens

Comments:

COOKTOP:

The cooktop appeared to be in serviceable condition except as noted below and responded to its basic controls.

One or more cooktop control knobs were missing / damaged. We recommend replace to allow full use of this appliance.

NI=Not Inspected

NP=Not Present

D=Deficient

NI NP D



OVEN:

The oven appeared to be in serviceable condition and responded to its basic controls. No attempt was made to test all functions of the oven.

\square \square \square \square E. Microwave Ovens

Comments:

The microwave appeared to be functioning properly. It was only tested by heating a damp object. Any further testing (cooking modes / wattage / microwave leakage) is beyond the scope of this inspection.

☑ □ □ ☑ F. Mechanical Exhaust Vents and Bathroom Heaters

Comments:

The upstairs front bathroom exhaust fan was not functioning. We recommend repair or replace as necessary.



☑ □ □ ☑ G. Garage Door Operators

Comments:

Note: Remote control hand held units were not checked.

I=Inspected

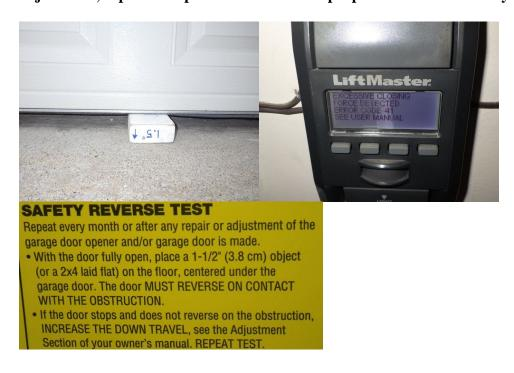
NI=Not Inspected

NP=Not Present

D=Deficient

NI NP D

The left automatic garage door opener did not reverse properly when tested according to most manufacturer's recommendations with a 2x4 board laid flat on the floor. The center opener had error message on control display. We recommend adjustment, repair or replacement to restore proper function and safety.



☑ □ □ ☑ H. Dryer Exhaust Systems

Comments:

The accessible parts of dryer duct appeared to be in serviceable condition. The inside of the dryer duct was not visible and some pipe sections were concealed (inside walls / floors / attic, etc) and were not accessible. Clogged dryer ducts can be a fire hazard and, we recommend cleaning duct after moving in, and regularly as used.

Observed dryer vent appeared clogged. Clogged dryer vents can adversely affect the operation of the dryer and be a potential fire hazard. We recommend they be cleaned periodically to ensure safe and efficient operation of the dryer.

The dryer vent back draft damper was damaged (corner attachments broken). We recommend cover be replaced and sealed to prevent water penetration.

I=Inspected

NI=Not Inspected

NP=Not Present

D=Deficient

NI NP D



□ ☑ □ □ I. Other

Comments:

The clothes washer and dryer were not checked / inspected and are not included as a part of the inspection and report.

The refrigerators and/or ice makers and related equipment were not inspected and are not included as a part of the inspection and report.

VI. OPTIONAL SYSTEMS

☑ □ □ ☑ A. Landscape Irrigation (Sprinkler) Systems

Comments:

Landscape irrigation system was operated in manual mode, checked for visible broken sprinkler heads / pipes, zone operation, presence of backflow device and rain sensor, etc. We do not check for complete coverage of all areas. Proper operation of rain sensor was not confirmed. We recommend further observation of system during regular use.

Did not observe presence of a rain sensor switch to shut off system in case of recent rain as required according to today's standards. We recommend installation of rain sensor switch for reduced water consumption.

Observed some spray heads of irrigation system were spraying house. We recommend adjustment for reduced over spray on house and better landscape coverage.

NI=Not Inspected

NP=Not Present

D=Deficient

NI NP D



Observed multiple damages spray heads and/or buried water lines. We recommend repair or replace as necessary.



Summary

The Summary of Findings is a limited listing of reportable conditions discovered during our inspection that, we believe are the most significant. Reportable conditions are selected for the Summary because they may be a threat to health and safety, or because, if not attended to now, they could become much more significant very quickly, or because they could effect the habitability or enjoyment of the property. The decision(s) surrounding who is responsible for correction of the items and who will pay for these items is a matter best addressed by you and your agent and/or legal representative.

IMPORTANT: The Summary of Findings does not contain every reportable condition observed during the inspection and it is not a substitute for the written report. We recommend you read the Summary of Findings after reading the full written report. Together, these documents will provide you with a more complete picture and a better understanding of the condition of this property.

NOTE: It is the policy of our company to not re-inspect Summary items. We recommend that Summary items be taken care of by qualified and licensed individuals familiar with this type of work. These individuals by virtue of their licensing and expertise can warrant the repairs and/or upgrades that have been completed in a "workmanlike" manner and can also provide written guarantees.

Health & Safety Comments

Windows

1. Observed upstairs windows with sills below 24" in one or more areas. This may be a falling hazard for small children. We recommend installation of child safety barriers in these areas as required according to today's standards (Ref: IRC 312.2.1).

Fireplaces and Chimneys

2. The fireplace was missing a device to keep damper from completely closing as required according to today's standards when a gas appliance (gas log or log lighter) is present. A clamp on the edge of the damper is commonly used. This will help prevent an inadvertent buildup of combustible gas and/or combustion product (including carbon monoxide) in the event the damper is not opened when in use. (Ref: IRC G2453.1)

Branch Circuits, Connected Devices, and Fixtures

3. A carbon monoxide (CO) alarm was missing. We recommend the installation of a Carbon Monoxide alarm in home with fuel burning appliances as required by state law.

Water Heating Equipment

4. The water heater temperature was set too high. Excessive temperature is a scalding hazard for children, and uses additional energy. The CPSC recommends the temperature setting be maximum 120 degrees for safer operation.

Garage Door Operators

5. The left automatic garage door opener did not reverse properly when tested according to most manufacturer's recommendations with a 2x4 board laid flat on the floor. The center opener had error message on control display. We recommend adjustment, repair or replacement to restore proper function and safety.

Dryer Exhaust Systems

6. Observed dryer vent appeared clogged. Clogged dryer vents can adversely affect the operation of the dryer and be a potential fire hazard. We recommend they be cleaned periodically to ensure safe and efficient operation of the dryer.

Repair Comments

Grading and Drainage

7. Soil grading had depressions or inadequate / negative slope in some areas and did not appear to properly direct runoff water away from foundation as required according to today's standards (6" drop in 10' Ref: IRC 401.3). This may promote water penetration, adversely affect the foundation and cause differential settlement. We recommend repair as necessary.

Walls (Interior and Exterior)

8. Sections of the wood trim were loose or deteriorated on chimney and some windows. We recommend repair or replace as necessary.

Ceilings and Floors

9. The interior floors were sloped or uneven in upstairs hall / gameroom. The floor may have been built this way or may have settled since construction. If this is a concern, we recommend further inspection by a qualified contractor for repair recommendation.

Doors (Interior and Exterior)

10. The garage passage door appeared to be fire-resistive construction, but lacked the presently required self-closing mechanisms. This may have not been required when house was constructed, however, a greater margin of safety would be achieved by installing a self closer. (Ref IRC 302.5.1)

Branch Circuits, Connected Devices, and Fixtures

11. A running splice (improper connection) was observed at power supply for chandelier over stairs. We recommend repair or replace as necessary.

Heating Equipment

12. The upstairs furnace vent was sagging down, not properly connected to furnace. The vent was improperly supported with plastic strap and contacting wiring. This is a possible fire and carbon monoxide hazard (if disconnected). We recommend further inspection by a licensed HVAC technician and repair as needed.

Cooling Equipment

- 13. Observed air conditioner units were cooling, but not as much as typical. Desired temperature differential (difference between input and output temperature) is 16 to 20 degrees. This can be caused by a number of factors. We recommend further inspection by a licensed HVAC technician and service as necessary.
- 14. Observed corrosion or water stains below the air conditioner evaporator coil in the furnace / emergency drain pan / floor. This is an indication of past or current leakage of condensation from evaporator coil or drain line. We recommend further inspection by a licensed HVAC technician and repair if/as necessary.

Plumbing Supply, Distribution Systems and Fixtures

15. The upstairs right bathroom toilet(s) was loose at the floor. While no leakage was evident, this is conducive to leakage and damage over time. The toilet should be removed and reset upon a new wax seal.

Water Heating Equipment

16. There was a pan under the water heater to catch dripping water but no drain to exterior was visible. This may cause water to leak into wall if tank leaks. We recommend further inspection by a licensed plumber and repair or replace as necessary. to exterior.

Range Hood and Exhaust Systems

17. The exhaust fan motor appeared weak. This typically indicates advanced wear and that the unit is near the end of its useful life. We recommend further inspection by a specialist contractor and repair or replace as necessary.

Mechanical Exhaust Vents and Bathroom Heaters

18. The upstairs front bathroom exhaust fan was not functioning. We recommend repair or replace as necessary.

Solid Home Inspections Real Estate Inspection Service Agreement

THIS IS INTENDED TO BE A LEGALLY BINDING CONTRACT PLEASE READ CAREFULLY

- 1. SCOPE / STANDARDS OF THE INSPECTION: The inspector will perform a general, visual inspection of the structure at the address listed below and provide Client(s) with a written opinion as to the apparent condition of the components and systems at the time of the inspection. The inspection will be performed in a manner consistent with the "Standard of Practice" and "Code of Ethics" of "TREC" Texas Real Estate Commission and prepare a written report of the apparent condition of the readily accessible systems and components of the Property unless otherwise indicated existing at the time of the inspection. A copy of these Standards is available at http://www.trec.state.tx.us/inspector/rules_governing_inspectors.asp Only systems and components that can be reached, entered, or viewed without difficulty, moving obstructions, or requiring any action which may result in damage to the property or personal injury to the Inspector will be inspected. Latent and concealed defects and deficiencies are excluded from the inspection, and Inspector is not liable for latent and concealed defects and deficiencies. Any area which is not exposed to view, concealed, is inaccessible because of soil, walls, floors, carpets, ceilings, furnishings or other things, or areas/items which have been excluded by "TREC" Texas Real Estate Commission standards and/or by the agreement of the parties is not included in this inspection. The inspection does not include any destructive testing or dismantling. In the event that the property is a part of a condominium unit, inspection will not include any common areas covered by a joint use agreement or considered common areas.
- 2. CLIENT'S DUTY: Client agrees to read the entire report when it is received and promptly call the Inspector with any question or concern regarding the inspection or written report. The written report shall be the final exclusive findings of the Inspector. In the event client becomes aware of a reportable condition which was not reported by the Inspector, Client agrees to promptly notify Inspector and allow Inspector and/or Inspector's designated representative(s) to inspect said condition(s) before making any repair, alteration, or replacement. Client acknowledges and agrees that the Inspector is a generalist and that further investigation of a reported condition by an appropriate certified licensed specialist may provide additional information that may affect a Client(s) decision to purchase the home. Client should seek further evaluation from licensed professionals regarding the deficiencies identified in the written report.
- 3. CHANGE IN CONDITION(S): The parties agree and understand that conditions of systems and components may change between the inspection date and the time of closing. It is the Client's responsibility to further investigate before closing and the Inspector is not liable for any changes and conditions.
- 4. NOT A WARRANTY: The parties agree and understand the Inspector is not an insurer or guarantor against defects in the structure, items, components, or systems inspected. Client(s) understand that the inspection and inspection report does not constitute a guarantee or warranty of merchantability or fitness for a particular purpose, expressed or implied, or insurance policy, nor is it a substitute for real estate transfer disclosures which may be required by law. INSPECTOR MAKES NO WARRANTY, EXPRESS OR IMPLIED, AS TO THE PRESENT OR FUTURE FITNESS FOR USE, CONDITION, PERFORMANCE OR ADEQUACY OF ANY INSPECTED STRUCTURE, ITEM, COMPONENT, OR SYSTEM, THE PRESENCE OR ABSENCE OF LATENT OR HIDDEN DEFECTS THAT ARE NOT REASONABLY ASCERTAIN IN A COMPETENTLY PERFORMED HOME INSPECTION, OR THE REMAINING USEFUL LIFE OF ANY SYSTEM OR COMPONENT OF THE PROPERTY.
- 5. NOT AN APPRAISAL: The Inspection will not include an appraisal of the value or a survey of building and/or property lines. This inspection or the inspection report may not be construed as an appraisal or survey and may not be used as such for any purpose.
- 6. NOT A COMPLIANCE INSPECTION: This inspection or inspection report is NOT a compliance inspection or certification for past or present governmental zoning, codes or regulations or homeowner's association covenants.

- 7. INSURABILITY: The inspection or inspection report does not determine whether the property is insurable. Windstorm Certificates or compliance are not checked.
- 8. THIRD PARTIES AND SUBROGATION: The inspection and written report are performed and prepared for the sole and exclusive use and possession of the Client. No other person or entity may rely on the report issued pursuant to this Agreement. In the event that any person, not a party to this Agreement, makes any claim against the Inspector, its employees or agents, arising out of the services performed by the Inspector under this Agreement, or claims alleging in whole or part any negligent act or omission of the Inspector, the Client agrees to indemnify, defend, and hold harmless Inspector from any and all damages, expenses, costs, and attorney fees, arising from such a claim.
- 9. LIMITATION OF LEGAL ACTION: The parties agree that any legal action must be brought within two (2) years from the date of the inspection, or will be deemed waived and forever banned.
- 10. LIABILITY: The parties agree that Solid Home Inspections and its employees and its agents assume no liability or responsibility for cost of repairing or replacing any defects specified in the written report, as well as no liability for the costs of further evaluation or investigation of the defects specified in the written report. Further, the parties agree and understand that the Inspector and its employees and its agents assume no liability for the costs of repairing or replacing any of the unreported defects or deficiencies either current or arising in the future or any property damage, consequential damage or bodily injury of any nature. In the event of a claim by the Client that an installed system, or component of the premises which was inspected by the inspector was not in the condition reported by the Inspector, the Client agrees to notify the Inspector at least 72 hours prior to repairing or replacing such system or component. If repairs or replacement are done without giving the Inspector the required notice, the Inspector will have no liability to the client. Client agrees that prior to taking any action, legal or otherwise Client shall: submit a written claim to Inspection Company within 10 days of the deficiency discovery to 16219 Halpren Falls Lane, Cypress TX 77429. The written claim shall describe the suspected deficiency. Allow the Inspection Company, their agent or legal representative to perform a re-inspection of the deficiencies stated in the claim. Agree to not to disturb or repair the disputed item prior to a re-inspection except in cases where injury or subsequent property damage may occur.
- 11. DISPUTES AND ARBITRATION Any dispute, controversy, interpretation, or claim, including claims for but not limited to, breach of contract, any form of negligence, fraud or misrepresentation, arising out of, from or related to, this contract or arising out of, from or related to the inspection or inspection report shall be submitted to final and binding arbitration under Arbitration conducted in accordance with the rules of the American Arbitration Association, except that the parties shall elect an arbitrator who is familiar with the home inspection industry. The arbitrator shall conduct judgment motions and enforce full discovery as a court would, as provided in state code civil procedure. The decision of the Arbitrator appointed there under shall be final and binding judgment on the award may be entered in any court of competent jurisdiction.
- 12. SEVERABILITY: If any court of competent jurisdiction determines that any section, provision or part of this Agreement is void, unenforceable, or contrary to Texas law, the remaining sections of this Agreement shall remain in full force and effect.
- 13. DAMAGES: If the inspection company or any of its employees, agents, providers, officers, members, or shareholders, are found to be liable for any claim or damage due to the alleged negligence or willful misconduct of the Inspection company performing the home inspection or in the reporting on the condition of the property in the inspection report, the maximum damage that the Client can recover from the Inspection Company shall not exceed the cost of the inspection fee paid by the Client. The Inspection Company shall not be liable to the Client for any loss of use of the property, repair or replacement cost, consequential or punitive damages or for attorneys' fees or court costs. The Inspection Company shall not be liable to the Client for any claims, loss or damage if the Client alters, tampers with or repairs or replaces the condition which is the subject matter of the Client's claim before the Inspection Company has had an opportunity to inspect the alleged defective condition.

- 14. CLIENT UNDERSTANDS: The integrity and moisture content of framing and sheathing behind finished wall coverings (exterior siding, stucco, cement stone coverings, fiber cement siding, drywall, interior bath and shower tile walls, etc) is not visible to inspect and beyond the scope of our services and is excluded within our services and is excluded within our inspection and inspection report. The lack of proper waterproofing, detailing and flashing is typically concealed and may result in water penetration behind siding resulting in water penetration and structural damage which Solid Home Inspections makes no guarantee, warranty, or implied in this inspection or inspection report.
- 15. EXPERT TESTIMONY / LITIGATION FINANCIAL COMPENSATION CLAUSE: In the event our services are needed at any time in the future as expert testimony or in a litigation case, client agrees at this time / in advance to financially compensate this firm for its time and services. Terms: Non-refundable retainer of \$2,500.00 upfront, Hourly rate of \$175.00 for any activities on our part for your case, including but not limited to; deposition, phone time, research, court time, travel time portal to portal, review of case prior to court appearance, etc. Balance due invoiced weekly, submitted Friday, payable the next Friday
- 16. RE-INSPECTIONS: Solid Home Inspections does not normally conduct re-inspection services. We are not in the business of certifying the workmanship and/or warranting another company's repair work. Receipts and/or warranty for work performed should be obtained from the company or companies who have provided repairs.
- 17. LIMITATION AND EXCLUSION CLAUSE: The Client expressly acknowledges and agrees that the following are not included in the scope of the inspection and the inspection report and further acknowledges that the Inspector makes no representations or warranties as to them. THE FOLLOWING SYSTEMS, ITEMS, AND CONDITIONS ARE NOT WITHIN THE SCOPE OF THE BUILDING INSPECTION: Systems not inspected include recreational and playground equipment, pools / hot tubs and related equipment, saunas, steam showers, landscape lighting, fountains, landscaping, cosmetic conditions of wall / floor / window covering, soiled or faded surfaces on the structure or equipment, retaining walls, underground utilities, security systems, fire detection / suppression systems, sump pumps, shower pan leak testing, intercoms, household automation systems, water purification systems, water softeners, underground storage tanks, energy efficiency measurements, motion or photo electric sensor lighting, security systems, water wells, private sewage / septic systems, buried plumbing pipes (sewer / water / gas), plumbing overflow drains, HVAC ultraviolet systems / humidifiers, heat pump systems, solar water heating systems, solar electric systems, furnace heat exchangers, wood burning stoves, landscape irrigation systems, central vacuum systems, telephone / internet / cable TV systems, TV antennae, lightning arrestors, surge protectors, EIFS stucco, manufactured stone veneer, wood fiber siding, flues or chimneys, fireplace drafting, circuit breaker operation, boundaries egress and ingress, quality of materials, adequacy of electric supply, non built in appliances, security locks and devices, thermostats, timers and gauges, Low-E window coatings, double pane glass vapor seals, compliance with manufacturer specifications / recalls, or design and architectural problems. ENVIRONMENTAL HAZARDS OR OTHER CONDITIONS NOT CHECKED include but are not limited to: indoor air quality / electromagnetic fields / formaldehyde / lead paint / asbestos / radon / mold / fungi / other toxic or flammable materials, noise pollution, fault lines / earthquake hazard, presence of or damage / injury caused by Chinese (sulfurous corrosive) drywall, flood plain certification, soil liquefaction, sink hole potential, pest infestation, latent and concealed defects, hidden water leaks. Client understands that these systems, items, and conditions, are excepted and excluded from this inspection and Inspection report. Any general comments about these systems, items, and conditions of the written report are informal only and DO NOT REPRESENT AN INSPECTION.
- 18. MISCELLANEOUS: Solid Home Inspections may accept a fee and or valuable consideration from a pest control inspection company or other independent contractors in this real estate transaction to compensate for administrative / scheduling services. Client, their representative, or others participation shall be at his/her own risk for falls, injuries, property damage, etc. We reserve the right to refuse service to anyone for any reason.
- 19. This Agreement, including the terms and conditions on all pages, represents the entire agreement between the parties and there are no other agreements either written or oral between them. This Agreement shall be amended only by written agreement signed by both parties.