Serenity Smile Designs

Inventory Control Assistant Manual

Inventory Control Assistant

- ✓ An ordering assistant should be organized, efficient, and always looking for ways to save money. They should understand there is a fine line between ordering in large quantities to save money and ordering too much that will sit in the back and expire before getting used.
- ✓ To run an efficient dental practice, we need functioning equipment and adequate supplies. Inventory control is integral to a smooth-functioning dental office. This creates a calm, flowing work environment and eliminates the stress of a missing component.
- ✓ It is important to note that inventory control involves communication between all team members; it's not merely one assistant's responsibility.

Roles and Responsibilities (1/3)



Have one person, and only one person, in charge of ordering.

- This person should be organized, efficient, and always looking for ways to save money.
- They should understand there is a fine line between ordering in large quantities to save money and ordering too much that will sit in the back and expire before getting used.



Utlizine Zen Supplies/perform routine inventory checks.

- Zen Process web-based platform manages inventory and ordering of dental supplies. Everything is in one place; a single point of reference for inventory control, ordering, and budgeting.
- Utilize the documentation system located on the supplies door, in which employees write the name of the product when it's getting low, indicating that it is time to reorder.
- Establishing a routine of inventory control allows it to be reviewed periodically during the month.



Keep the rooms stocked and supplies organized.

- There should be some organization to the supply area in each room. Have the entire inventory labeled and documented. This makes it easy for anyone to know what goes where when they are putting away supplies or looking for something specific.
- Also, keeping the rooms fully stocked will aid staff in knowing how much product is in the back, so that it becomes clear when it is time to order again.

Roles and Responsibilities (2/3)



Save money by planning ahead.

• Don't wait until the last minute to reorder supplies that are low. Most suppliers will offer free delivery or a lower bulk cost if you order with no rush or at high quantities. On the other hand, having to pay a rush delivery to get supplies in time for a scheduled procedure is obviously not a cost-saving approach. By planning ahead for upcoming procedures and ordering in plenty of time, you will save money in shipping and rush fees.



It pays to be loyal.

- Building a relationship with a dental supply company and giving them a significant amount of business will allow them to help you out when you need it in many ways.
- When your office orders enough with one company, they will make sure to work with you a little more to get you specials on price, help you with a loaner when a piece of equipment goes down, and many other things.



Go directly to the manufacturer.

- Sometimes the manufacturer of the actual supply can get you a better deal or offer than if you work with a dental supply distributor.
- Get in contact—and stay in contact—with all the representatives of the manufacturers used by your office so you can work with them directly when it makes sense.





Know which times are the best time to buy.

- There are certain times of year when companies run the best specials or deals. Knowing these times and holding your purchases until then will allow you to take advantage of those extra savings.
- This is also a good time to plan for the future by purchasing a little extra, if it makes sense, to hold you over until the next time this deal is offered.



Watch supply spending, but not so much that it's a detriment to your office.

• A good inventory control assistant always should watch spending with dental supplies. However, don't spend a lot of time trying to save a few cents on gloves, when instead you could be spending time with the patients in the office.



Check for expired products.

- Another reason for inventory assessment is to check for expired products. As we assume dental supply companies will send us the freshest product available, we may have a short time usage for particular products.
- It's best to clean out supplies not used in a timely manner.

Zen Supplies (1/2)

Zen Supplies



Zen Supplies is a webbased platform which manages inventory and ordering of dental supplies. They combine the advantage of having everything in one place and having a single point of reference for inventory control, ordering, and budgeting.

Create an account and link your suppliers



Zen is connected to our dental license, address, team members and our current distributors. Zen will verify each individual distributor and will alert us of any red flags. When distributors are verified you can start placing orders.

Review your custom Inventory list



Zen will create your custom Inventory List, so all you have left is organize the products into compartments and add min/max QTYs

Zen Supplies (2/2)

Process Orders with Confidence



Zen allows you to review your entire order to make sure it's within the budget and products are price-competitive. Select other vendors based on shipping time and reviews from other Zen members. When you are ready simply select "Proceed to Checkout" and all orders are processed by Zen.

Track and Verify Orders as the shipments arrive



Use Zen to track your order's status, verify as shipments arrive and manage any backorder items. If you need to return an item, select an item and we will process return label for you.

Control Budget with personalized attention



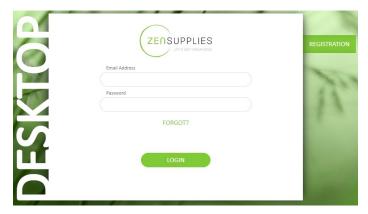
Our team will provide personalized monthly reports on spending habit and help guide your team on areas for improvement.

Logging onto Zen Supplies

- 1. Open Google Chrome and type ZenSupplies.com into the address bar.
- 2. The home screen appears.
- 3. Click "Log In."

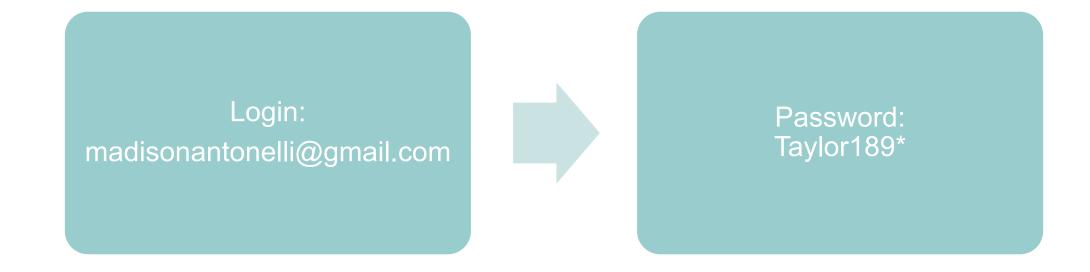


4. Zen's log in screen appears.



5. Type in our email and password and click **Login**.

Login Information for Zen Supplies



Dashboard

1

Review your custom inventory. Manage QTYs and access MSDS. Remember if you can't find a product in inventory - add from **Dental catalogs**

ZEN

Ë

Dental Catalogs

馬

Restock Inventory

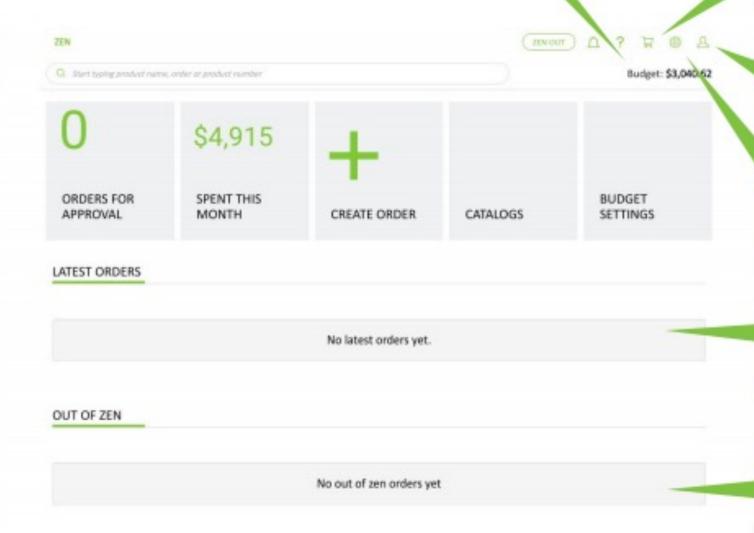
店

ldt

If all your quantities are accurate use **Restock Inventory** to place order

If you would like to create an order "Amazon" style by selecting products into your shopping cart - use Quick order

To take **Full Advantage** of Zen Team - Verify ALL orders Always keep an eye of the remaining budget



All orders combined here for approval: Restock inventory

- Quick orde
- Office supplies

Access your personal settings:

- F-mail
- Password

Access the practice settings:

- Budget settings
- Users
- Credit card
- Distributors

5 latest orders - to access all recent orders select **More** or click **Orders** in the left side menu

If you purchased products directly from a supplier do not worry about your budget - use Out of ZEN to track these orders

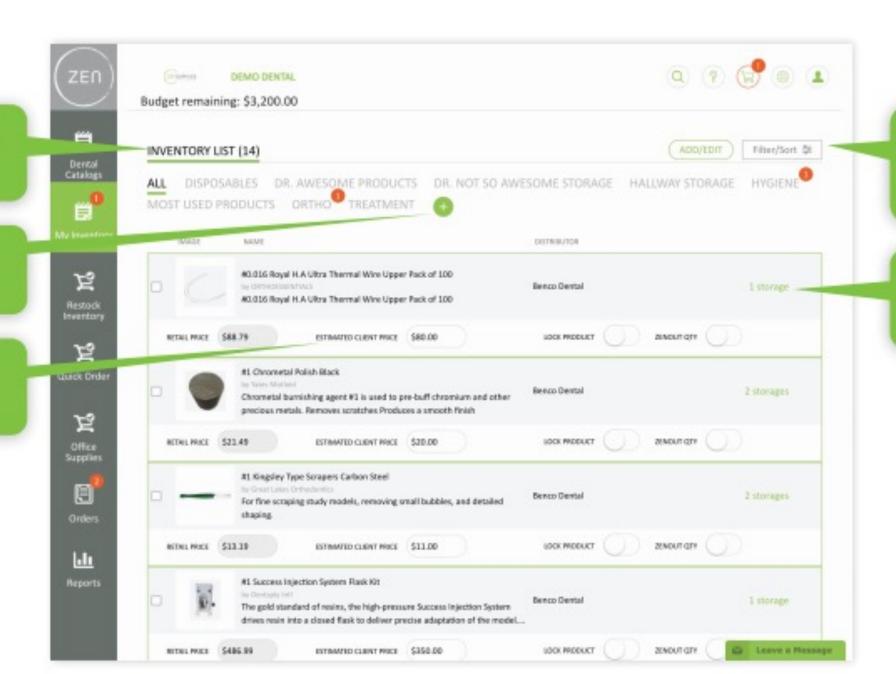
Inventory Page



Number of products in your ZEN Inventory

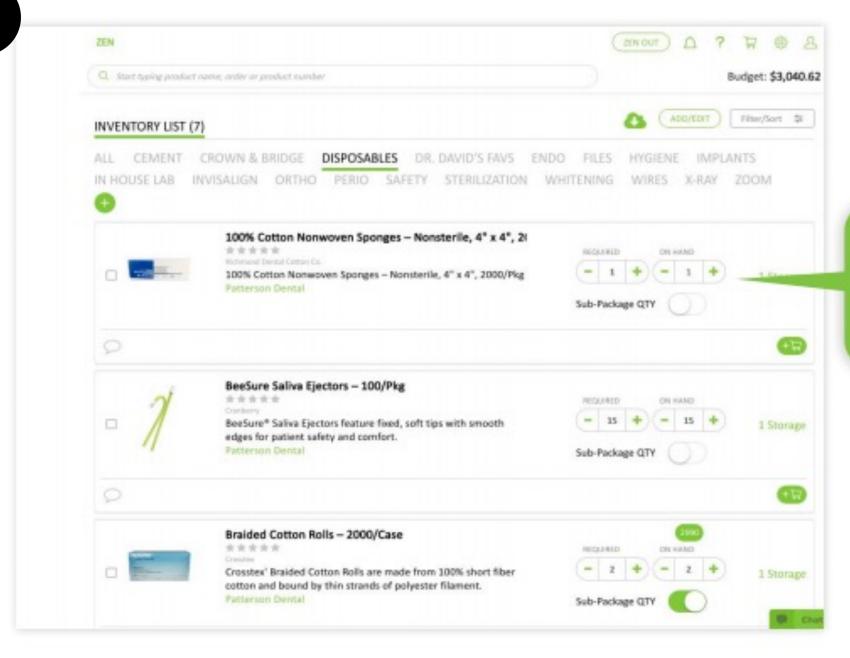
Click + to create/add storages (product lists

Your Custom price, or Client Price



Filter/sort your list based on multiple criteria

Assign products to Storages



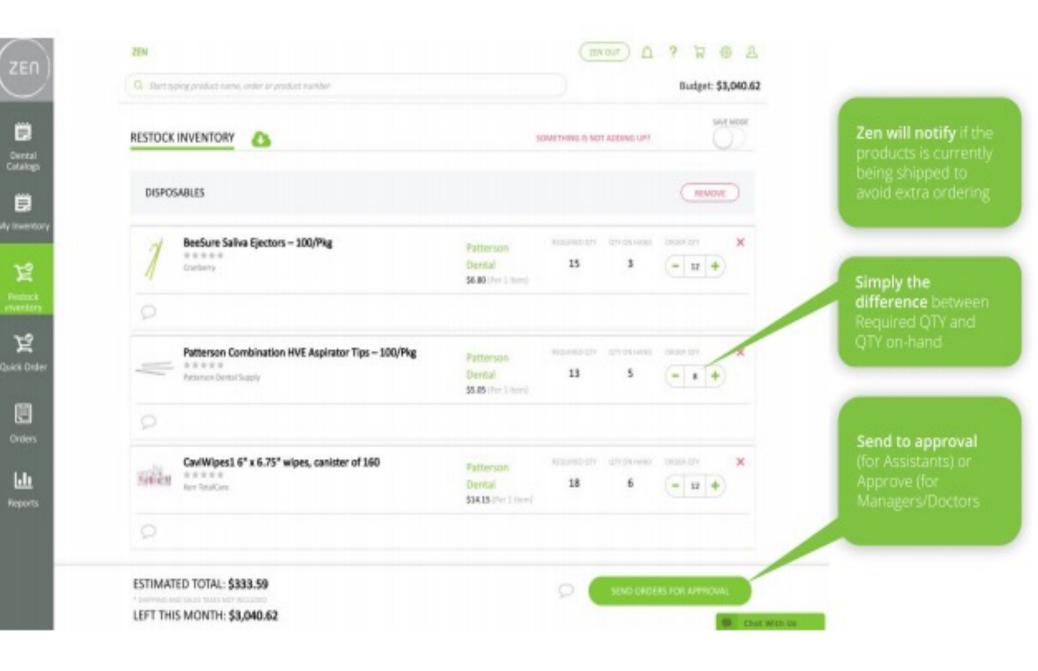
For product tracking assign QTYs to each product:

- Req QTY how much of the product you need to have to be fully stocked
- QTY on hand how much of the products actually have on hand
- -Sub-Package QTY means you will track the product by the individual unit vs. the box

How to Use Restock Inventory



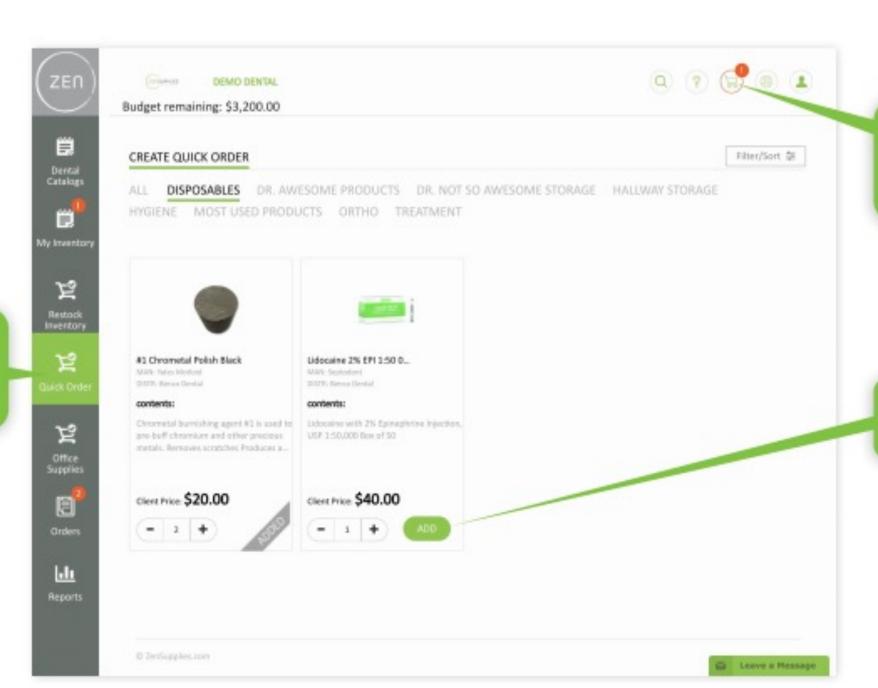
Use Restock Inventory to have Zen build your order based on what you have used.



How to Create a Quick Order



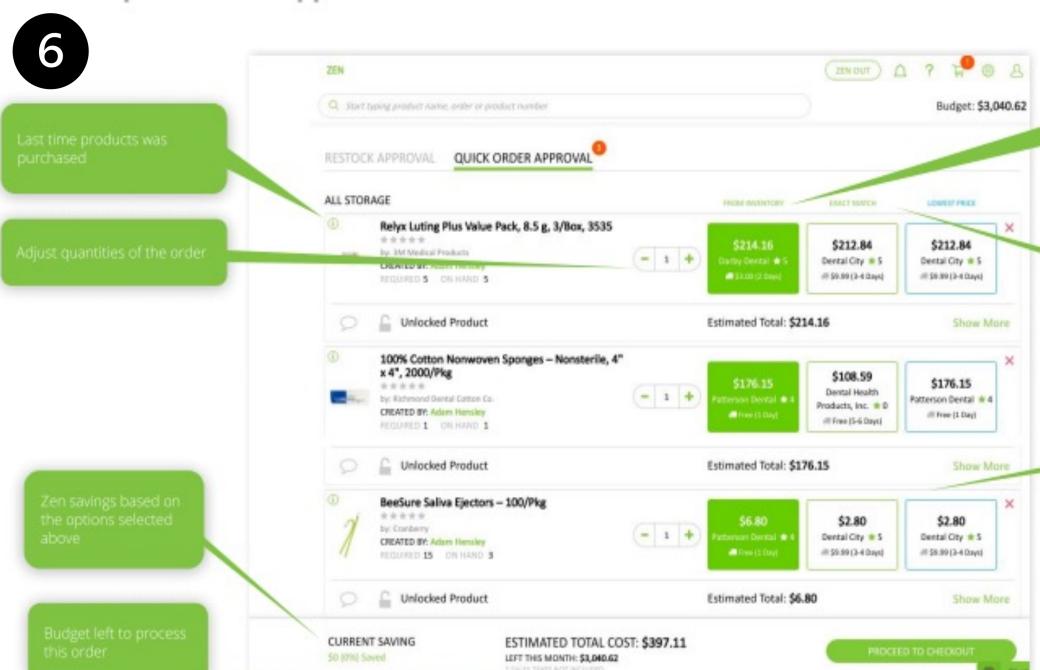
Create Quick order by simply adding products from your inventory to a cart



Once all products are added - Review Shopping cart

Adjust QTY and select ADD

Price Comparison and Approval



Products selected from inventory

Exact same product sold by different (or the same) supplier

Lowest price option - same product (or similar) manufactured by another company and sold by the same/less expensive distributor.

- If the same as Inventory usually means your price is the lowest
- select Show more to see other options available

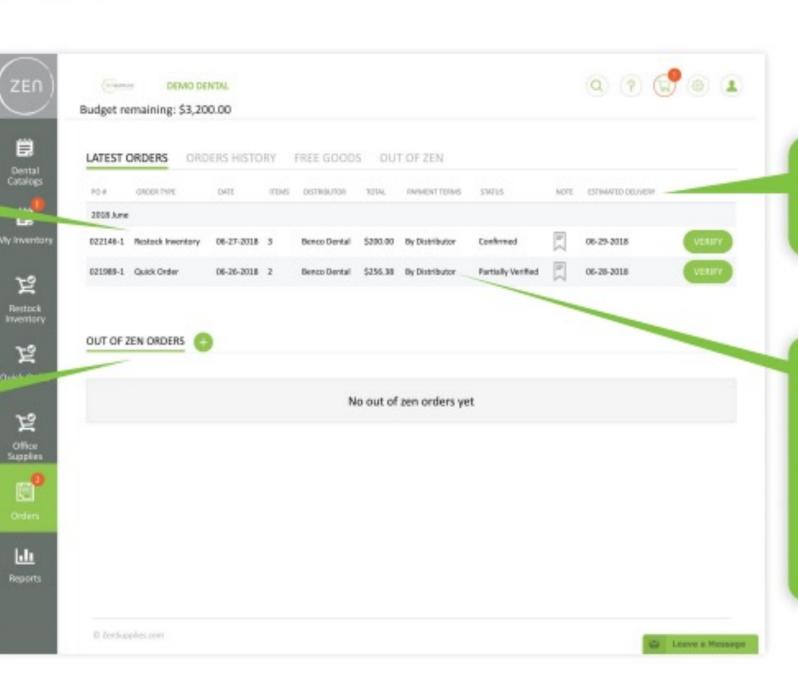
Order / Shipment Verification

7

Once packages start arriving its important to Verify every single order.

 Even if you are still waiting for the package - make sure to open an order and mark it as Backorder or missing

For purchases made out of Zen but related to dental supplies budget - use Out of Zen



Periodically check
Estimated Delivery to
know when to expect
delivery from Distributors

Monitor Payments in Zen:

By distributor - distributor is charging you directly.
 Usually it's either they have your credit card on file or bill you with 30 days term
 CC on File - means Zen was able to process credit card on file. Not all distributors are flexible and allow us to process the payments on your behalf

Order / Shipment verification

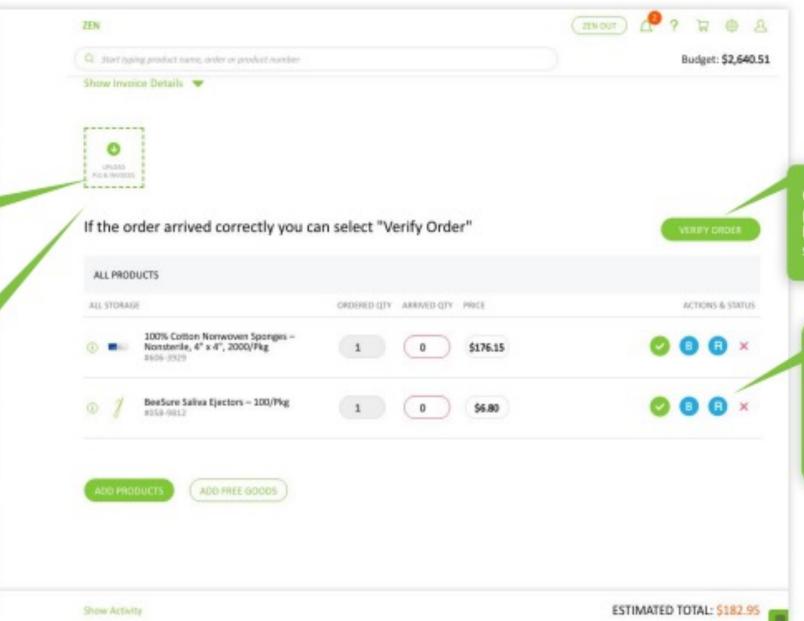
8

Using IPad access web browser, log in in Zen and verify orders from IPad.

 Then you can take a picture of the invoice or a packing slip from an IPad

It will be super helpful if you:

- Upload/scan invoices at the verification
- -Update your client pricing if there are discrepancies.



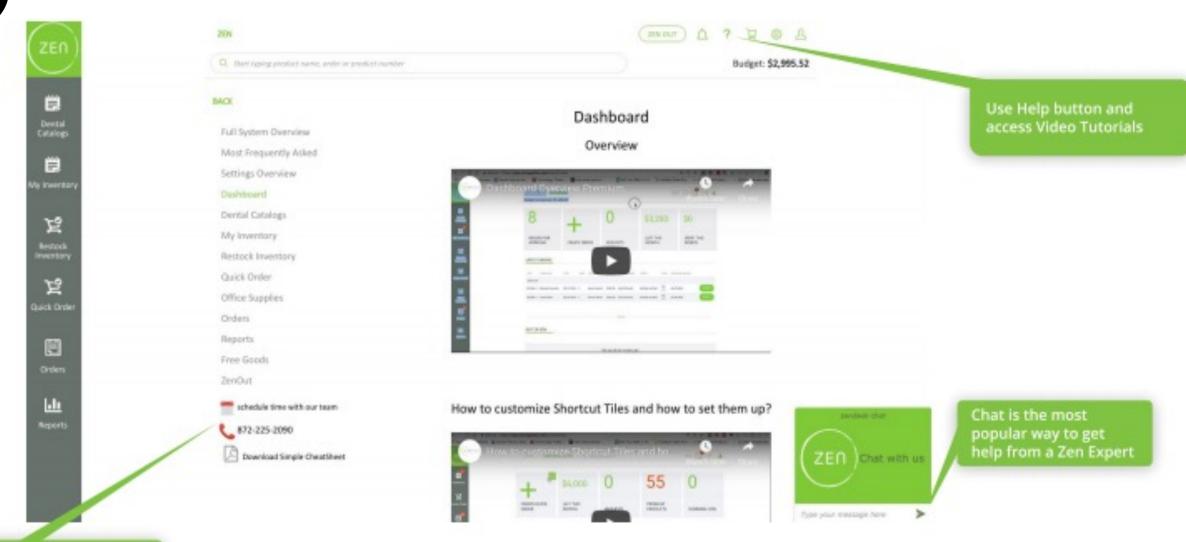
Once you received all products and select green button - make sure to select VERIFY

Select One of the Options

- If product arrived
- B for back ordered items
- R is for Request Return Label, we will email you the return label for, you just put it on the box it came in

Help Page





Call direct line to one of our team members

Dental Supply Companies Contact and/or Login Information (1/9)

Ultradent

Rep: Lisa Sabatine

- Cell: (609) 412-5811
- Best form of contact is texting

Hiossen

Rep: Joel

- Cell: (856) 952-5635
- Best form of contact is calling

Kettenbach

Rep: Serkan Uluturk

- Email: s.uluturk@kettenbachusa.com
- · Best form of contact is email

Dental Supply Companies Contact and/or Login Information (2/9)

American Dental Rep:

• Phone: (800) 331-7993

Benco Dental Rep: Chris Gray

- Cell: (800) 462-3626 x
- Best form of contact is calling

Darby Dental Supply Rep: Kevin

- Phone: (866) 309-9471 x1017
- Login: 524serenity
- PW: b8ega5

Dental Supply Companies Contact and/or Login Information (3/9)

Dexis Platinum Rep:

- Account #2290952
- Login: Lisa Work
- PW: supply1

Dental City

Rep:

- Login: Serenitysmiledesigns@gmail.com
- PW: serenitysupply

Amazon

Rep:

- Login: Serenitysmiledesigns@gmail.com
- PW: Serenity4095!

Dental Supply Companies Contact and/or Login Information (4/9)

Ebay Rep:

- Login: Serenitysmiledesigns@gmail.com
- PW: Serenity4095!

Garrison

Rep:

- Login: Serenitysmiledesigns
- PW: 524Dogwood!

Top Quality Gloves Rep:

- Topqualitygloves.com
- Login: Serenitysmiledesigns@gmail.com
- PW: 123glove

Dental Supply Companies Contact and/or Login Information (5/9)

Henry Schein

Rep: Analiz Aquino

- Henryscheindental.com
- Cell: (609) 304-7264
- Login: drerik
- PW: Supply123

Henry Schein Rep: Carolena (Inside Sales)

- Phone: (800) 372-4346 x2228505
- Phone: (800) 707-5678

Implant Direct Rep:

- Implantdirect.com
- Login: DrerikM@gmail.com
- PW: implant

Dental Supply Companies Contact and/or Login Information (6/9)

Ivoclar Vivadent Rep: Jennifer DeProspo

• Cell: (609) 230-2262

Parkell

Rep:

- Parkell.com
- Login: Serenitysmiledesigns@gmail.com

PW: supply123

Patterson Dental Supply Rep: Dave Giordano

- Cell: (856) 906-3104
- Pattersondental.com
- Login: serenitysmiledesigns@gmail.com
- PW: lisasupply1

Dental Supply Companies Contact and/or Login Information (7/9)

Pearson Dental Rep:

- Pearsondental.com
- Account #96789
- PW: 524dogwood

Picasso

Rep:

- Amdlasers.com
- Login: Serenitysmiledesigns@gmail.com

PW: laser123

Practicon

Rep:

• Phone: (800) 959-9505

Dental Supply Companies Contact and/or Login Information (8/9)

Safco

Rep:

- Account #123569
- Login: Serenitysmiledesigns@gmail.com
- PW: supply123*
- PIN: 5751

Sterngold

Rep:

- Login: drerik
 - PW: 524dogwood

TScan

Rep:

- Tekscan.com/store
- PW: tooth123

Dental Supply Companies Contact and/or Login Information (9/9)

Great Lakes Dental Technologies

Rep:

- www.greatlakesdentaltech.com
- Login: SerenitySmileDesigns@gmail.com
- PW: Serenity4095!

Rep:

Rep:

Supplies We Purchase From Select Vendors

Hiossen

- Bone
- Glycolon sutures

Kettenbach

- Impression material
- Futarfast
- Mucopren
- Tips and syringes for impression material

Great Lakes Dental Technologies

 Retainer/whitening tray material

