

"

A beautiful outdoor space should stand the test of time, every time."

~ Ed Bryant

In 1972, our founder Ed Bryant established Unilock as a leader in the hardscape sector by introducing the ground-breaking UNI-Stone® to the North American market. From there came a steady stream of innovative products and technologies that would help elevate the industry to new heights.


From choosing the best contractor, to understanding the necessary steps to take before you start digging for installation, this catalog features a variety of useful tools to help kick-start your outdoor project. We offer an extensive line of beautiful paver and wall products that have been used to design countless beautiful spaces, from backyard patios to landmark public spaces across the continent.

Today, high-quality, design-forward Unilock products, and our partnerships with the very best installers, designers, dealers and suppliers in the industry, make us uniquely capable of helping you along in your journey to create the outdoor space of your dreams. Let's pave it forward, together.



Ed Bryant, Unilock Founder





Journey in style as you discover, dream, and learn about our revolutionary Unilock products and resources.

6 DREAM

- 8 Discover Unilock Finishes
- 10 Choose your Shape
- 13 Unique Touches

- **14** Dream with Unilock
- 46 Unilock Best in Show

48 PRODUCTS

- **50** Product Categories
- **52** Think Green
- **54** Unilock Technologies
- 60 Pavers & Slabs
- **120** Retaining Walls
- **142** Coping, Steps & Treads

148 LEARN & PLAN

- **150** Project Planning Resources
- **154** Finding the Right Contractor
- **156** Installation 101


- 158 Commercial Projects
- **160** Quality Commitment



Dream

Begin with a dream of what's possible

Imagine an outdoor space where the inspired use of patterns, textures and shapes not only creates design-envy, but elevates your world in the most beautifully functional way.



Discover Unilock Coatings




Feels 3x better on bare feet than ordinary pavers.

A special finishing process creates the ultra-smooth and silky surface texture of Comfort Step. This special technology results in a remarkably tight surface that is factory sealed to create a unique sensory experience that is velvety-smooth and cool underfoot.







Available exclusively on Elegance and select EnduraColor products, EasyClean enhances the surface color and provides integral stain resistance.

Surface

Finishes

Exposed Granite

Marble, granite and quartz particles are embedded into the product's surface and are later exposed through additional processing methods.

SERIES™ TRIBECA COBBLE™ NORDIC COBBLE™



The surface of these products is enhanced using a special process to reveal a variety of distinctive colors and textures.

ARCANA™ REVELA™ SORENO™



Antiqued

Various methods are employed to obtain this weathered, timeworn finish, but in every instance, this patina improves the appearance.

BRUSSELS BLOCK
BRUSSELS DIMENSIONAL™
MATTONI™



ColorFusion[™]

Color and granite particles are randomly dispersed to achieve a unique mottled surface.

UMBRIANO®, ARTLINE™, U-CARA®

Choose your Thape

SHAPING YOUR OUTDOOR PROJECT


Finding the right shape to fit your outdoor project is like placing the last puzzle piece on an exquisite work of art. It just fits! What's more, combine different shapes together to deliver a two-for-one hardscape punch that will elevate your artistic vision to new heights.












What will you create?

Let your imagination run wild in the playground of Unilock paving products!



Find your Attle


Whether you're designing a quaint backyard refuge or an ultra-modern driveway, we have a variety of paving products that'll turn your outdoor space into a little slice of heaven.

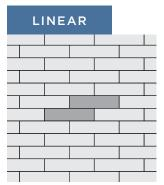


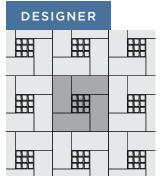
Pick your Pattern

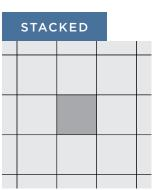
PLAY WITH ANGLES

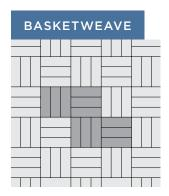
From herringbone to basket weave, the right angle can make all the difference! A Unilock Authorized Contractor can recommend the best laying patterns based on the products you choose.


















THINK OUTSIDE THE BOX

Distinct laying patterns can help define unique "rooms" across your outdoor space, giving you countless design options.

Visit Unilock.com for laying patterns.

Prique Touches

Let your creativity shine! Unilock border and banding options can help enhance your distinctive designs and add touches of elegance to your driveway, walkway, patio or vertical features.





Take it a step further with multiple borders, pixelated paver rugs or contrasting geometric grids.

JOINT MATERIAL






Joint material plays an important role between pavers by keeping out weeds and other debris. However, the color you choose can also have a dramatic impact on the look of your project. Your contractor can help you decide what will work best.




Pavers: Beacon Hill™Smooth (Steel Mountain) with Beacon Hill Smooth (Opal) and Copthorne* (Basalt) paver rug and accents


Water Feature: U-Cara® Umbriano® (French Grey) with custom accent and Natural Stone (Stone Cliff Grey) coping





This modest pool deck makes a big splash, with a distinctive paver rug, water feature, and lighting for cozy vibes.







A cozy, urban vibe on two levels! Smoke the perfect brisket while your family roasts marshmallows around the fire pit.





Pavers: Arcana™ (Corvara)

Walls, Steps and Grill Island: U-Cara®
Umbriano (French Grey) with Natural
Stone (Golden Sand) coping

This sunken patio and adjacent grill island is a clever fusion of form and function that elevates this intimate space.







Upper Pavers: Bristol Valley* (Steel Mountain) with Town Hall* (Basalt) accent

Left Pavers: Artline™ Smooth (Steel Mountain) and Artline (Granite Blend II Campo* Finish - special order) with Town Hall (Basalt) accent

Seat Wall, Firepit and Grill Island: Lineo™ Dimensional Stone (Sierra) with Ledgestone™ (Buff) coping and step treads







Pavers: Beacon Hill™ Smooth (Steel Mountain) with Mattoni™ (Dark Charcoal) accent

Grill Island and Firepit: Lineo™ Dimensional Stone (Limestone) with Mattoni (Dark Charcoal) accent






An L-shaped, multi-purpose outdoor kitchen with all the bells and whistles to make your chef dreams come true!



Pavers: Bristol Valley® (Steel Mountain) with Copthorne® (Basalt) accent


Water Feature: Lineo™ Dimensional Stone (Limestone accent) and Natural Stone (Black River) coping





A gorgeous water feature evokes tranquility, giving this linear pool deck design a touch of classy elegance.









There are always further heights to reach, and these angular, terraced retaining walls create this next-level, intimate outdoor gathering space.

Pavers: Beacon Hill "Flagstone (Steel Mountain) with Mattoni" (Granite Blend, Sable Blend and Dark Charcoal) accents and paver rug

Retaining Wall: SienaEdge[™](Limestone)

Firepit: U-Cara* Pitched (Steel Mountain) with Natural Stone (Stone Cliff Grey) coping




Contrasting colors are woven into a traditional herringbone pattern to create a distinctive, modern vibe in this backyard space.







Pavers: Mattoni™ (Granite Blend and Dark Charcoal) with Bristol Valley® (Steel Mountain)

Walls, Steps and Pillars: U-Cara* Pitched (Steel Mountain) with U-Cara Umbriano* (French Grey) and Mattoni (Dark Charcoal) accents with Ledgestone** (Buff) coping and pillar caps









This backyard space is an entertainer's paradise with a complete outdoor kitchen, distinct dining, lounging, and relaxing outdoor features.






Pavers: Umbriano® (French Grey) with Town Hall® (Basalt) accent

Walls: Lineo Dimensional Stone™ (Limestone) with Lineo Dimensional Stone (Midnight Charcoal) accent

Fireplace: Lineo Dimensional Stone (Limestone) with Series™ (Onyx Black) accent


Steps & Coping:

Natural Stone (Stone Cliff Grey)





This fire table is a happy hour haven, where guests can laugh and linger the night away.





Pavers: Bristol Valley® (Steel Mountain) with Copthorne® (Basalt) accent

Grill Island: Brussels Dimensional System[™](Sierra)




Richcliff* (Dawn Mist and Pebble Taupe) with Courtstone* (Basalt) accent and Ledgestone™ (Buff) step treads





This Arts and Crafts-style home features the strikingly detailed riven texture of Richcliff, delivering classic elegance.



Pavers: Treo® Smooth (Steel Mountain) with Copthorne® (Basalt) accent

Firepit: Brussels Dimensional System™ (Limestone) with Ledgestone™ (Buff) coping

Retaining Wall, Steps, and Vertical Features: U-Cara° Smooth (Steel Mountain) with Ledgestone (Buff) coping










A curved seat wall leads to a circular fire pit, with a sizable pool deck perfect for entertaining the family. Pavers: Arcana™ (Corvara) with Ledgestone™ Fullnose (Grey) pool coping

Firepit: Lineo® Dimensional Stone (Limestone) with Ledgestone Fullnose (Grey) coping

Pillars: Lineo Dimensional Stone (Limestone) with Ledgestone(Grey) pillar cap










Geometric pavers and contrasting lines of turf deliver a mosaic-like appearance on this monochromatic pool deck.






Umbriano° (Summer Wheat) with Natural Stone coping









Simple can be better!
Wood-toned pavers
in a herringbone pattern
contrast with muted slab
tones for an exquisite
outdoor dining space.





Beacon Hill™ Smooth (Fossil) and Mattoni™ (Sable Blend)

A two-level, monochromatic patio uses contrasting borders and color tones to complement the home's architecture.






Pavers: Beacon Hill™ Smooth (Steel Mountain) with Mattoni™ (Dark Charcoal) accent and Ledgestone™ (Buff) coping

> **Walkway:** Arcana™(Modena)





This picturesque pool deck and sunken patio demonstrates a master class in blending unique patterns and shapes.





Pavers: Arcana[™] (Avorio) with Holland Premier[™] (Charcoal) accent

Steps and Seating Area: Mattoni™ (Granite Blend) with

Holland Premier (Charcoal) accent and Fullnose (Limestone) coping

Walls: U-Cara® Smooth (Steel Mountain) with U-Cara Series (Onyx Black) accent and Universal Coping (Light Grey)







JR's Creative Landscaping **Best in Show Winner**




"We were able to accommodate every element the homeowners could have dreamed of."

Jim Rose

OWNER OF JR'S CREATIVE LANDSCAPING

It was creativity and craftsmanship that landed JR's Creative Landscaping this stunning, multi-dimensional backyard project. In initial planning meetings, Jim Rose, owner of JR's Creative Landscaping learned that the homeowners dreamed of having a multi-purpose backyard with several outdoor "rooms" for living and entertaining. They wanted a space where they could create lifetime memories, while lending itself to larger functions as well as intimate gatherings.

Fortunately, the 4,550 square foot area gave Jim and his team a very generous canvas to work in the many elements on the homeowners'



"The pool has become Grand Central Station in our neighborhood, but the outdoor kitchen may be my favorite space."

Patrick Borchard

HOMEOWNER



wish list, which included a complete outdoor kitchen with dining area, covered living room with big screen TV, seating area with a fire feature, an in-ground pool and hot tub. "We were able to accommodate every element," says Jim. "The biggest challenge was working in the various elevations, which would add depth to the overall setting."

The multi-dimensional design incorporated several Unilock paver styles to help define the various areas. Unilock Granito hexagon-shaped pavers were laid in the "rooms" and edged with a charcoal-colored Mattoni banding. Unilock Beacon Hill Smooth pavers were laid in a random pattern, connecting the areas and bringing cohesion to the overall design. The retaining half walls, pillars, counters and the grill island feature Unilock Brussels Dimensional with natural cut Limestone coping. The finished project far surpassed the homeowners' expectations.

Pavers: Beacon Hill™ Smooth (Steel Mountain) and Granito™ (Sabia) Hex(special order) with Mattoni™ (Dark Charcoal) accents


Vertical Features: Brussels Dimensional System™ (Limestone) with Ledgestone™ (Buff) coping and pillar caps with Ledgestone Fullnose pool coping




Products

Capture the eye with exclusive products

From weathered cobblestone to contemporary linear, our product selection reaches beyond the horizontal to include garden walls, pillars, steps, fire tables and fountains. Rock the look that is unmistakably you, and undeniably Unilock!




Unilock Product Categories




CLASSIC

Our **budget-friendly** Classic products are manufactured to exceed ASTM standards for quality and strength.



ENDURACOLOR*


The refined look of our EnduraColor products is achieved with a two-step manufacturing process that uses concentrated color and **wear-resistant** finer aggregates to protect the surface from the appearance of fading over time.



ELEGANCE

Our Elegance collection offers timeless beauty with styles you can't get anywhere else. From the classic luxury of riven natural stone slabs to the timeworn look of European cobblestones, the look you purchase is the look that will last.

Project Cost




Choose the product you love to get the maximum enjoyment from the investment you've made below the surface.

Don't Compromise

Many products look great when they're first installed, but after time the difference in quality shows.

In an average project, only 20% of the overall cost comes from the paver and wall products you choose, so don't be tempted to compromise.





Think Green



More and more households are implementing permeable paver projects as a sustainable, cost-effective and environmentally friendly alternative to traditional pavers.

Developed in response to growing concerns around stormwater management, permeable pavers allow rainwater to flow between the joints of pavers and back into the subsoil. This provides a dual "green" benefit: by naturally filtering out pollutants before stormwater reaches waterways, and by providing extra moisture back into surrounding plant material.

Using permeable pavers will decrease rainwater puddling on the pavement, effectively reducing the risk of ice buildup which is a benefit particularly useful on driveways.

For homeowners who live in regions where local codes require them to reduce impervious surfaces on their lot to accommodate a new landscape feature like an in-ground pool, permeable paving is a popular alternative to conventional poured-in-place concrete or asphalt.

Some homeowners install rainwater collection systems underneath their paver projects to supply water to in-ground sprinkler systems!



Permeable Pavers

Special materials are used in the joints and in the permeable base below, to encourage water to flow through and reach the subsoil.




Permeable pavers look similar to traditional pavers but are designed with special spacer bars that create a wider joint.

Permeable Collection @

In 1991, Unilock introduced the first permeable paver to North America. Since then, we've worked to produce the most extensive collection of permeable pavers in the industry, bringing charm and aesthetic appeal to every outdoor project.

TOWN HALL



THORNBURY SMOOTH™



TRIBECA COBBLE



ECO-PRIORA™



TREO' SMOOTH



NORDIC COBBLE™



Ultima®



What makes Ultima concrete so strong?

In a word, fluidity. During manufacturing, we use as little water as possible while enhancing the fluidity at the drying stage, resulting in a form that self-compacts at the chemical level. The result is an extraordinary product that is unlike anything you'll find outside of Unilock.

With Ultima

Unilock Town Half pavers are built to last



Only Unilock has the technology in North America to manufacture Ultima Concrete resulting in pavers **up to four times stronger** than poured concrete. With Ultima, the look you purchase is the look that will last.

Exclusive to **UNILOCK**

SELEGANCE **

Ultima Concrete is a key ingredient in the **timeless beauty** of our Elegance collection of premium pavers.

Without Ultima

Deteriorating brick pavers exposed to deicing salts

Reala

When it comes to creating **realistic textures** that are indistinguishable from brick, cobblestone, or flagstone, there is no room for compromise.

Any paver meant to imitate a classic building material needs to embody its look, its feel, and its strength.

At Unilock, we've been capturing all three since 2004 with our Reala technology.



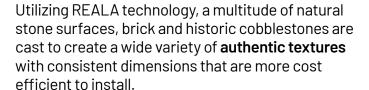






How do we achieve a random appearance?

First, we cast a multitude of pavers from molds of actual flagstone, brick, and cobblestone. Then we randomize the casting process. With so much variation between molds, we can then ensure that any paver installation avoids repetition, no matter how large or small the project.







What does this mean for stains?

Any spill that does manage to land on an EasyClean paver can be quickly and easily wiped away – no deep scrubbing or heavy cleaners needed.

Exclusive to **UNILOCK**

Unlike after-market sealers which merely coat the top, EasyClean goes beyond the surface and becomes integral to the product during manufacturing. The result is enhanced surface color, and stain resistance.

EASYCLEAN ADVANTAGES

Pavers are pre-sealed at the factory

Enhanced resistance to weathering

Reduced dirt absorption

Stains from leaves, coffee, ketchup, mustard, wine and BBQ oils are easier to remove



ColorFusion®

Exclusive to **UNILOCK**



ColorFusion is made with the same durable concrete and fortifying manufacturing processes that make Unilock pavers last for decades. Our commitment to beautiful, long-lasting hardscaping products is what built our reputation, and we honor that commitment through continued innovation.

UNILOCK PAVER REFERENCE GUIDE

UNILOCK PAVERS	Classic	EnduraColor	Elegance	Comfort Step	EasyClean	Reala	Ultima	ColorFusion	Permeable	Vehicular
Arcana™		•			•					
Artline [™] Smooth		•								•
Artline Umbriano		•			•			•		•
Beacon Hill™ Flagstone 60mm		•								
Beacon Hill™ Flagstone 80mm		•								•
Beacon Hill Smooth		•								
Beacon Hill Smooth XL		•								
Bristol Valley®		•		•	•					
Brussels Block®	•									•
Copthorne®			•		•	•	•			•
Courtstone [®]			•		•	•	•			•
Eco-Priora [™]	•								•	•
Holland Premier™		•								•
Mattoni™		•								•
Nordic Cobble™		•							•	•
Revela™		•								•*
Richcliff*			•		•	•	•			•
Series 70mm		•								•
Series 60mm		•								
Soreno™		•		•	•					
Town Hall*			•		•	•	•		•	•
Transition™		•								•
Thornbury [™] Smooth		•							•	•
Treo [®] Premier		•								•
Treo [®] Smooth		•							•	•
Tribeca Cobble™		•							•	•
Umbriano® 60mm		•			•			•		
Umbriano 70mm		•			•			•		•
Umbriano 80mm		•			•			•		•
Westport™		•		•	•					•

UNILOCK WALL REFERENCE GUIDE

UNILOCK WALLS	Classic	EnduraColor	ColorFusion	Two-Sided	Garden	Engineered
Brussels Dimensional System™	•			•	•	
Lineo™ Dimensional Stone	•			•	•	
Concord Wall™	•				•	•
Estate Wall™	•			•	•	
U-Cara [*]		•	•	•	•	•
SienaEdge [™]	•			•		•

UNILOCK STEPS REFERENCE GUIDE

UNILOCK STEPS	Classic	Natural
Concord Wall	•	
Estate Wall	•	
Universal Coping	•	
Natural Stone Sandstone		•
Natural Stone Limestone		•

COPING PAIRINGS REFERENCE GUIDE

UNILOCK COPINGS	Ledgestone	Universal	Natural Stone	Fullnose	Concord Wall	Estate Wall
Brussels Dimensional System	•		•	•		•
Lineo Dimensional Stone	•		•			•
Estate Wall	•		•			•
Concord Wall	•	•	•		•	•
U-Cara	•	•	•	•		








Pavers & Slabs

From traditional shapes and textures to the most advanced technology and unique styles, the choices available in our paver collection are unrivaled in the industry.



CLASSIC

Brussels Block®





ALMOND GROVE

LIMESTONE

INDIVIDUAL UNITS DRIVE FRIENDLY

Antiqued Finish



XL STONE 8½ x 13¾ x 2¾" 208 x 348 x 70mm



STANDARD STONE 61/8 x 81/4 x 23/4" 173 x 208 x 70mm



HALF STONE 4 x 6 1/8 x 2 3/4" 104 x 173 x 70 mm



CLASSIC

Eco-Priora®



ALMOND GROVE **NEW**



GRANITE

Also Available in Umbriano®, Series™, Premier or Tumbled Finishes as Special Order.

INDIVIDUAL UNITS PERMEABLE DRIVE FRIENDLY



RECTANGLE 5 x 10 x 31/8" 120 x 240 x 80mm



LARGE SQUARE $10 \times 10 \times 3\%$ " $240 \times 240 \times 80$ mm SPECIAL ORDER



SQUARE $5 \times 5 \times 31$ %" $120 \times 120 \times 80$ mm
SPECIAL ORDER



Treo Premier







FOSSIL

NEW YORK BLEND

STEEL MOUNTAIN





TUSCANY

WALNUT **NEW**

3 UNIT RANDOM BUNDLE DRIVE FRIENDLY



LARGE RECTANGLE $9\frac{1}{4} \times 13\frac{7}{8} \times 2^{3}\frac{8}{8}$ " $235 \times 352.5 \times 60$ mm




SQUARE 9½ x 9½ x 23%" 235 x 235 x 60mm



SMALL RECTANGLE $4^{5}/_{8} \times 9^{1}/_{4} \times 2^{3}/_{8}$ " 117.5 x 235 x 60mm

SMALL RECTANGLE DRIVE FRIENDLY











BROWN

CHARCOAL

FOSSIL **NEW**

STEEL MOUNTAIN NEW

WALNUT **NEW**



45/8 x 91/4 x 23/8" 117.5 x 235 x 60mm



Thornbury[™] Smooth **⊘**







FOSSIL NEW YORK BLEND **NEW** STEEL MOUNTAIN

3 UNIT RANDOM BUNDLE PERMEABLE DRIVE FRIENDLY



LARGE RECTANGLE 13³/₄ x 16¹/₂ x 2³/₄" 350 x 420 x 70mm



MEDIUM RECTANGLE 13³/₄ x 8¹/₄ x 2³/₄" 350 x 210 x 70mm



SMALL RECTANGLE 61/8 x 81/4 x 23/4" 173 x 210 x 70mm



Treo® Smooth @







FOSSIL STEEL MOUNTAIN WALNUT **NEW**

3 UNIT RANDOM BUNDLE PERMEABLE DRIVE FRIENDLY




LARGE RECTANGLE 91/8 x 13³/4 x 2³/8" 233 x 349.5 x 60mm



SQUARE 91/8 x 91/8 x 23/8" 233 x 233 x 60mm



SMALL RECTANGLE 45% x 91% x 23% " 116.5 x 233 x 60mm



Beacon Hill Flagstone 60mm







FOSSIL

NEW YORK BLEND

STEEL MOUNTAIN





TUSCANY

WALNUT **NEW**

3 UNIT RANDOM BUNDLE PEDESTRIAN ONLY




LARGE RECTANGLE 15 x 22½ x 2¾8" 380 x 570 x 60mm



SQUARE 15 x 15 x 2³/₈" 380 x 380 x 60mm



SMALL RECTANGLE $7\frac{1}{2} \times 15 \times 2^{3}/8$ " $190 \times 380 \times 60$ mm



Beacon Hill Flagstone 80mm







FOSSIL STEEL MOUNTAIN WALNUT **NEW**

3 UNIT RANDOM BUNDLE DRIVE FRIENDLY




LARGE RECTANGLE 14 x 21 x 31/8" 360 x 540 x 80mm



SQUARE 14 x 14 x 31/8" 360 x 360 x 80mm



SMALL RECTANGLE 7 x 14 x 31/8" 180 x 360 x 80mm



Beacon Hill Smooth







FOSSIL





NEW YORK BLEND

TUSCANY

OPAL

WALNUT **NEW**

STEEL MOUNTAIN

3 UNIT RANDOM BUNDLE PEDESTRIAN ONLY



LARGE RECTANGLE $15 \times 22\frac{1}{2} \times 2^{3}\frac{8}{8}$ " $380 \times 570 \times 60$ mm



SQUARE 15 x 15 x 2³/₈" 380 x 380 x 60mm



SMALL RECTANGLE $7\frac{1}{2} \times 15 \times 2^{3}/8$ " $190 \times 380 \times 60$ mm

NEW SMALL RECTANGLE DRIVE FRIENDLY









FOSSIL


NEW YORK BLEND

OPAL

STEEL MOUNTAIN



7½ x 15 x 2¾" 190 x 380 x 60mm



Beacon Hill Smooth







FOSSIL

TUSCANY

STEEL MOUNTAIN







OPAL

WALNUT **NEW**

XL UNIT PEDESTRIAN ONLY



22½ x 37½ x 2¾" 570 x 950 x 60mm











Westport[®]

Exclusive to **UNILOCK**









FOSSIL

STEEL MOUNTAIN

WALNUT **NEW**

MIDNIGHT CHARCOAL Rectangle Only

3 UNIT RANDOM BUNDLE DRIVE FRIENDLY



LARGE RECTANGLE $10 \times 15 \times 2^{3}$ /4" $254 \times 380 \times 70$ mm



SQUARE 10 x 10 x 2³/₄" 254 x 254 x 70mm



RECTANGLE 5 x 10 x 2³/₄" 127 x 254 x 70mm

RECTANGLE DRIVE FRIENDLY













Bristol Valley®

Exclusive to **UNILOCK**







FOSSIL STEEL MOUNTAIN

WALNUT **NEW**


3 UNIT RANDOM BUNDLE PEDESTRIAN ONLY











$Mattoni^{^{\intercal}}$

Exclusive to **UNILOCK**







SABLE BLEND


GRANITE BLEND

DARK CHARCOAL

STANDARD DRIVE FRIENDLY

Antiqued Finish





Artline[™] Smooth Finish





FOSSIL STEEL MOUNTAIN

7 UNIT RANDOM BUNDLE DRIVE FRIENDLY



4% x 6¾ x 2¾" 125 x 169 x 70mm



4½ x 10¾ x 2¾" 125 x 263 x 70mm



47/8 x 173/4 x 23/4" 125 x 450 x 70mm



7½ x 8% x 2¾" 188 x 225 x 70mm




7½ x 133/8 x 23/4" 188 x 338 x 70mm



4⁷/₈ x 13³/₈ x 2³/₄" 125 x 338 x 70mm



7½ x 17¾ x 2¾" 188 x 450 x 70mm











Artline[™] Umbriano[®] Finish

Exclusive to **UNILOCK**







FRENCH GREY

WINTER MARVEL

2 COLOR BLEND Blended on site

7 UNIT RANDOM BUNDLE DRIVE FRIENDLY



7½ x 8¾ x 2¾" 188 x 225 x 70mm



7½ x 133/8 x 23/4" 188 x 338 x 70mm



7½ x 17¾ x 2¾" 188 x 450 x 70mm



4⁷/₈ x 6³/₄ x 2³/₄" 125 x 169 x 70mm




4% x 103% x 23/4" 125 x 263 x 70mm



47/8 x 13³/8 x 2³/4" 125 x 338 x 70mm



4½ x 17¾ x 2¾" 125 x 450 x 70mm











Umbriano[®]

Exclusive to **UNILOCK**



FRENCH GREY



MIDNIGHT SKY SPECIAL ORDER



SUMMER WHEAT



WINTER MARVEL

3 UNIT RANDOM BUNDLE PEDESTRIAN ONLY

80 MM AVAILABLE AS SPECIAL ORDER



LARGE RECTANGLE 14 x 21 x 2³/₈" 360 x 540 x 60mm



SQUARE 14 x 14 x 2³/₈" 360 x 360 x 60mm




SMALL RECTANGLE $7 \times 14 \times 2^{3/8}$ " 180 x 360 x 60mm

80MM SMALL RECTANGLE DRIVE FRIENDLY

SPECIAL ORDER



SMALL RECTANGLE $7 \times 14 \times 3\frac{1}{8}$ " 180 x 360 x 80mm












Umbriano[®] Slabs

Exclusive to **UNILOCK**





FRENCH GREY
SPECIAL ORDER



MIDNIGHT SKY SPECIAL ORDER



SUMMER WHEAT SPECIAL ORDER



WINTER MARVEL SPECIAL ORDER

SLAB PEDESTRIAN ONLY



24 x 24 x 2³/₄" 600 x 600 x 70mm

DRIVE FRIENDLY




12 x 24 x 2³/₄" 300 x 600 x 70mm



16 x 16 x 2³/₄" 400 x 400 x 70mm



8 x 16 x 2³/₄" 200 x 400 x 70mm





$Arcana^{\mathsf{m}}$

Exclusive to **UNILOCK**









CORVARA

AVORIO

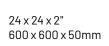
MODENA

VIVANTO

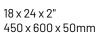
INDIVIDUAL UNITS PEDESTRIAN ONLY

Enhanced Surface












12 x 24 x 2" 300 x 600 x 50mm







Soreno®







LIGHT GRANITE TOSCANA BEIGE

SLAB PEDESTRIAN ONLY

Enhanced Surface



16 x 32 x 2" 40 7x 813 x 50mm



Revela[™] New



Enhanced Surface

DARK CHARCOAL

TUSCANY

4 x 8 DRIVE FRIENDLY



8 x 24 PEDESTRIAN ONLY



Tuscany Only 8 x 24 x 2³/₄" 200 x 600 x 70mm



Tribeca Cobble[™] **⊘**







PEPPERED GRANITE

Exposed Granite

3 UNIT RANDOM BUNDLE PERMEABLE DRIVE FRIENDLY



LARGE RECTANGLE 51/8 x 12 x 2³/₄" 130 x 305 x 70mm



 $\begin{array}{l} \text{MEDIUM RECTANGLE} \\ 51/_8 \times 9 \times 2^3 /_4\text{"} \\ 130 \times 230 \times 70 \text{mm} \end{array}$



SMALL RECTANGLE $5\frac{1}{8} \times 7 \times 2\frac{3}{4}$ " $130 \times 175 \times 70$ mm

CURB UNIT PERMEABLE DRIVE FRIENDLY



CURB UNIT
7 x 9 x 11½ x 4"
180 x 230 x 290 x 100mm



Transition



CHARCOAL





NEW YORK BLEND




STEEL MOUNTAIN



WALNUT **NEW**

RECTANGLE DRIVE FRIENDLY





Holland Premier







CHARCOAL

FOSSIL **NEW**

HERITAGE BROWN NEW

STEEL MOUNTAIN **NEW**

STANDARD DRIVE FRIENDLY



4 x 8 x 2³/₈" 100 x 200 x 60mm



Series™




BLACK GRANITE

INDIVIDUAL UNIT DRIVE FRIENDLY

Exposed Granite





ENDURACOLOR" New

Nordic Cobble[™] **⊘**





COBALT GREY ONYX BLACK

INDIVIDUAL UNIT PERMEABLE DRIVE FRIENDLY

Exposed Granite



TRAPEZOID 35/8 x 33/4 x 23/8" 90 x 94 x 60mm







TOP Golden Sand with Black River banding

LEFT Stone Cliff Grey **RIGHT** Hearthstone

Natural Stone

Suitable for pool decks, wood decks, patios, entrances and concrete overlays.

Sandstone



AUTUMN HARVEST



GOLDEN SAND



IVORY SAND



STONE CLIFF GREY

Limestone



BLACK RIVER



HEARTHSTONE



WINTER MIST

INDIVIDUAL UNITS PEDESTRIAN ONLY





18 x 24 x 1/8" 450 x 600 x 22mm




24 x 24 x 7/8" 600 x 600 x 22mm



24 x 36 x 1/8" 600 x 900 x 22mm See page 145 for Steps and Coping





TOP Travstone Beige **BOTTOM** Gotham Nero

Porcelain Tile

Suitable for wood decks and concrete overlays.

24 x 24 PEDESTRIAN ONLY





GOTHAM GRAY



GOTHAM NERO



TRAVSTONE BEIGE

GOTHAM BIANCO



TRAVSTONE GRAY



235/8 x 235/8 x 3/4" 600 x 600 x 20mm

16 x 32 PEDESTRIAN ONLY



QUARTZITE DARK GREY




QUARTZITE SAND



15³/₄ x 31¹/₂ x ³/₄" 400 x 800 x 20mm

See page 146 for coping




Richcliff®

EXCLUSIVE TO UNILOCK

Inspired by the texture of natural cut flagstone, Richcliff offers superior durability and timeless appeal ideal for driveways, patios, walkways and commercial projects.

A multitude of stone textures were cast using Reala™ Technology, to ensure that finished projects will have a completely random and natural appearance. And unlike natural stone, which can crack, split and fade, Richcliff is virtually indestructible.







ULTIMA™

Up to 4x stronger than poured-in-place concrete







Richcliff*

Exclusive to **UNILOCK**







DAWN MIST

PEBBLE TAUPE

PEBBLE TAUPE / DAWN MIST BLENDED ON SITE

3 UNIT RANDOM BUNDLE DRIVE FRIENDLY



RECTANGLE $12 \times 9 \times 2^{3/8}$ " 300 x 226 x 60mm



SQUARE $9 \times 9 \times 2^{3/8}$ " 226 x 226 x 60mm



SMALL RECTANGLE $6 \times 9 \times 2^{3/8}$ " 150 x 226 x 60mm



Courtstone®

EXCLUSIVE TO UNILOCK

The polished look of Courtstone brings a luxurious, old-world elegance, with Ultima™ Concrete Technology providing up to four times the strength of conventional poured concrete.

The unique shapes of Courtstone are cast from real European cobblestones using Reala™ Technology, but manufactured with a consistent base for efficient installation and superior interlock.





109





ULTIMA™

Up to 4x stronger than poured-in-place concrete

REALA™

Cast from historical cobblestones





Courtstone®

Exclusive to **UNILOCK**



BASALT

5 UNIT RANDOM BUNDLE DRIVE FRIENDLY



XL Rectangle 51/8 x 83/8 x 23/8" 130 x 215 x 60mm



LARGE RECTANGLE 51/8 x 71/4 x 23/8" 130 x 185 x 60mm




RECTANGLE 51/8 x 61/2 x 23/8" 130 x 165 x 60mm



SMALL RECTANGLE 51/8 x 5³/₄ x 2³/₈" 130 x 145 x 60mm



SQUARE 51/8 x 51/8 x 2³/8" 130 x 130 x 60mm



Town Hall®


EXCLUSIVE TO UNILOCK

Modeled after historic North American clay street pavers, Town Hall is perfect for any traditional or permeable applications. The rich colors and classic shape also make it a popular border or accent paver.

Town Hall textures were cast from a multitude of different surfaces using Reala™ Technology, for a vintage, streetscape charm that stands the test of time.









ULTIMA™

Up to 4x stronger than poured-in-place concrete







Town Hall 🛮

Exclusive to **UNILOCK**



BURGUNDY RED



BURNT CLAY



OLD OAK



3 COLOR BLEND Blended on Site



BASALT

STANDARD PERMEABLE DRIVE FRIENDLY



4 x 9³/₄ x 2³/₄" 100 x 250 x 70mm






EXCLUSIVE TO UNILOCK

Inspired by the rich color and timeworn beauty of European street pavers, Copthorne offers more delicate dimensions than Town Hall. These proportions make it possible to design curved walkways and borders without the need for cutting.

Cast using Reala Technology for an authentic surface appearance, and Ultima Concrete Technology to deliver up to four times the strength of conventional poured concrete, Copthorne offers timeless beauty.







ULTIMA™

Up to 4x stronger than poured-in-place concrete



historical brick





Copthorne

Exclusive to **UNILOCK**



BURGUNDY RED



BURNT CLAY



OLD OAK



3 COLOR BLEND Blended on Site



BASALT

STANDARD DRIVE FRIENDLY



 $2\frac{1}{2} \times 7\frac{3}{8} \times 2\frac{3}{8}$ " 65 x 200 x 60mm





Retaining Walls & Vertical Features

Unlimited creative possibilities exist for retaining soil or building vertical features like grill islands and firepits. Now the durability of EnduraColor™ is available, thanks to our U-Cara® Fascia Panels.







TOP Fossil Pitched with Fossil Smooth backsplash and Beacon Hill™ Flagstone pavers

 $\textbf{LEFT} \quad \text{Umbriano}^{\circ} \, \text{French Grey with Natural Stone (Ivory Sand) Coping}$

RIGHT Steel Mountain Smooth with Series™ Onyx Black accent and Arcana™ slabs

ENDURACOLOR





reddot

2019

U-Cara received the "red dot" award for high design quality and innovation.

U-Cara® Multi-Face Wall System

This patented wall system, exclusive to Unilock, represents a revolution in wall design. With U-Cara it's now possible to design walls, pillars, planters, fire features, grill islands and more, with the refined surface and long-lasting color of exclusive Unilock EnduraColor finishes.

FASCIA PANELS

SMOOTH PANEL









FOSSIL

STEEL MOUNTAIN

OPAL

MIDNIGHT CHARCOAL SPECIAL ORDER

PITCHED PANEL





FOSSIL

STEEL MOUNTAIN

UMBRIANO PANEL SPECIAL ORDER







FRENCH GREY

SUMMER WHEAT

WINTER MARVEL


SERIES™ 3" PANEL



ONYX BLACK







TOP Steel Mountain Pitched with Beacon Hill™ Smooth (Steel Mountain) slabs

 $\textbf{LEFT} \quad \textbf{Steel Mountain Pitched with Umbriano}^* \textbf{Midnight Sky accent and Natural Stone coping}$

 $\textbf{RIGHT} \quad \textbf{Steel Mountain Pitched with Umbriano French Grey and Mattoni} \\ \text{``(Dark Charcoal) accents}$

ENDURACOLOR

U-Cara^{*} Multi-Face Wall System





UNIVERSAL BASE UNIT

19 x 14 x 2" 482 x 355 x 55mm

2 BACKER BLOCKS



SURETRACK STANDARD 6 x 8 x 6" 150 x 200 x 150mm



SURETRACK LARGE 6 x 7½ x 12" 150 x 190 x 300mm



SURETRACK CORNER/PILLAR 6 x 7 x 12" 150 x 175 x 300mm



SURETRACK CORNER INSERT L = 2" 50mm

3 FASCIA PANELS

6" STANDARD FASCIA



6 x 18½ x 2¾" 150 x 466 x 60mm 3" SERIES PANEL



3 x 9½ x 2¾8" 75 x 233 x 60mm 2 UNIT CORNER BUNDLE



FASCIA PANEL 6 x 21 x 23/6" 150 x 540 x 60mm

CLOSED-END



STANDARD FASCIA HALF PANEL $6 \times 9^{1/4} \times 2^{3/6}$ " $150 \times 233 \times 60$ mm

4 FASCIA PANEL STYLES



SMOOTH



PITCHED



UMBRIANO



SERIES

6 COPING



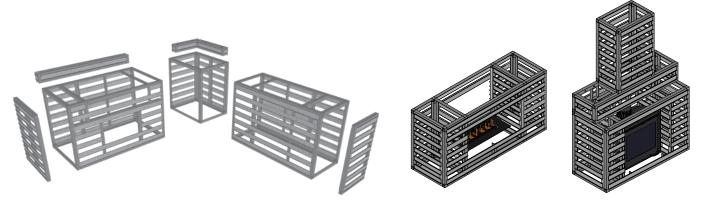
UNIVERSAL 14 x 19 x 2³/₄" 355 x 482 x 70mm

SEE PAGE 144-147 FOR MORE COPING OPTIONS

U-Cara^{*} Modular System

Our U-Cara Modular System offers a variety of aluminium frames that can be mixed and matched to construct vertical features like grill islands, fire features and pillars.









Speak to your contractor to select a design and a U-Cara fascia panel finish to suit your project.

U-Cara^{*} Wall Mount System

The U-Cara Wall Mount System allows you to put the finishing touches on your project by cladding existing structures with U-Cara fascia panels.


Create matching vertical features with the U-Cara Modular System to complete your cohesive design.








Ideal for garden sheds, wing walls, exposed foundation, existing steps or concrete and wood substrates.







TOP Limestone with Richcliff® (Dawn Mist) pavers

 $\textbf{LEFT} \quad \text{Sierra with Artline}^{\text{\tiny{TM}}} (\text{Fossil}) \, \text{pavers}$

 $\textbf{RIGHT} \quad \mathsf{Limestone} \ \mathsf{with} \ \mathsf{Series}^{\scriptscriptstyle{\mathsf{TM}}} (\mathsf{Black} \ \mathsf{Granite}) \ \mathsf{accent} \ \mathsf{and} \ \mathsf{Ledgestone}^{\scriptscriptstyle{\mathsf{TM}}} \ \mathsf{Pillar} \ \mathsf{Cap} \ (\mathsf{Grey})$

Lineo[®] Dimensional Stone







ALMOND GROVE

LIMESTONE

SIERRA

4 UNIT RANDOM BUNDLE



8 x 24 x 4" 200 x 600 x 100mm



8 x 20 x 4" 200 x 500 x 100mm



8 x 16 x 4" 200 x 400 x 100mm



8 x 12 x 4" 200 x 300 x 100mm




PILLAR / CORNER 8 x 16 x 4" 200 x 400 x 100mm



ARCHITECTURAL PILLAR CAP 28 x 28 x 4" 711 x 711 x 100mm



UNIVERSAL BASE UNIT14 x 19 x 2"
355 x 482 x 55mm







TOP Almond Grove with Copthorne® (Basalt) accent

 $\textbf{LEFT} \quad \text{Sierra with Ledgestone}^{\text{\tiny{TM}}} (\text{Buff}) \text{coping}$

 $\textbf{RIGHT} \quad \text{Granite with Full nose} \\ \text{``coping (Charcoal) and Copthorne (Burgundy Red) accent}$

Estate Wall[™]







ALMOND GROVE

GRANITE

SIERRA

3 UNIT 6" BUNDLE



6" LARGE UNIT 16 x 9 x 6" 380 x 230 x 150mm



6" MEDIUM UNIT 9 x 12 x 6" 230 x 300 x 150mm



6" SMALL UNIT 8 x 9 x 6" 200 x 230 x 150mm

6" CORNER



12 x 9 x 6" 300 x 230 x 150mm

3 UNIT 3" BUNDLE



6" LARGE UNIT 16 x 9 x 3" 380 x 230 x 75mm



6" MEDIUM UNIT 9 x 12 x 3" 230 x 300 x 75mm



6"SMALL UNIT 8 x 9 x 3" 200 x 230 x 75mm

3" CORNER



11 x 12 x 3" 280 x 300 x 75mm

2 UNIT COPING BUNDLE



COPING UNIT 12 x 9 x 12 x 3" 300 x 230 x 300 x 75mm



COPING UNIT 11 x 9 x 12 x 3" 280 x 230 x 300 x 75mm



UNIVERSAL BASE UNIT14 x 19 x 2"
355 x 482 x 55mm







 $\textbf{TOP} \qquad \text{Sierra with Bristol Valley} ^\circ (\textbf{Steel Mountain}) \, \textbf{pavers and Copthorne} ^\circ (\textbf{Basalt}) \, \textbf{accent}$

LEFT Almond Grove with Natural Stone (Black River) coping

RIGHT Sunset firepit kit in Limestone

Brussels Dimensional System







ALMOND GROVE

LIMESTONE

SIERRA



STANDARD 8 x 12 x 4" 200 x 300 x 100mm



UNIVERSAL BASE UNIT 14 x 19 x 2" 355 x 482 x 55mm

SUNSET FIREPIT KITS





Available in round and square. See 137 for additional information.



Concord Wall*







ALMOND GROVE

GRANITE

SIERRA



XL UNIT 12 x 16 x 6" 300 x 400 x 150 mm




CORNER 8 x 12 x 6" 200 x 300 x 150mm



WEDGE CAP 8½(7¼)×12¾×3" 215×(187)×323×75mm



COPING / STEP TREAD12 x 24 x 3"
300 x 600 x 150mm



SienaEdge™ **New**



LIMESTONE **NEW**

NOTE: Coping Unit can also act as a closed end unit with the unique patented locking mechanism.



STANDARD / CORNER UNIT 11½ x 39 x 7" 290 x 1000 x 180mm



COPING 11½ x 39 x 7" 290 x 1000 x 180mm

Firepits and Fire Features

Imagine flames crackling on a cool night, curling up under the stars with friends and family, and sipping a warm cup of hot chocolate. Soak up that sense of bliss from your backyard with a Unilock firepit!







SUNSET FIREPIT KIT

Available in Almond Grove, Limestone and Sierra.



FIREPIT GRILL

Select firepit kits come with a firepit grill that fits securely into the firepit. Sold separately.



ROMANSTACK™ FIREPIT KIT

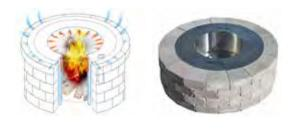
Available in Almond Grove, Granite and Sierra.



UNILOCK REDUCED SMOKE INSERT

ONLY SELECTED FIREPITS AVAILABLE WITH ZENTRO TECHNOLOGY FIREPIT INSERT

There's nothing like relaxing around a roaring fire to bring family and friends closer together. But with ordinary firepits, smoke always blows in someone's face – usually yours. With Unilock Reduced Smoke Inserts, stinging eyes are a thing of the past. Zentro's patent-pending technology reburns smoke before it gets anywhere near your eyes. Say hello to good times and goodbye to smoke.



FIREPIT KIT ACCESSORIES

The following accessories are available for any firepit kit. Contact your local Territory Manager for details.



Outdoor Kitchens

There's nothing more fun than cooking al fresco. An outdoor kitchen is an entire, defined space dedicated to preparing meals among family and friends, but with a much livelier backdrop!





Learn about things to consider when designing your outdoor kitchen.







Design Considerations

Think about how you'll use the space, the outdoor appliances you need, the best location for a kitchen in your yard, and how it will weather in the elements over time.






From a practical side, an outdoor kitchen is an extension of your home's living and entertaining space, allowing you to make the most of your backyard.

Water Features & Pillars

From fountains and ponds, to waterfalls and custom water features, these soothing additions are a popular way to enhance your landscape design.









Elevate your outdoor space to new heights by incorporating pillars into your design. With varying heights and functions, pillars create a sense of permanence and strength while also adding visual flair. Take it a step further by incorporating landscape lighting into your pillars to set the mood at night.

Creative Ideas

The versatility of Unilock products provides a playground for your imagination. From mixing patterns and colors to create a custom sports court, to utilizing Unilock wall systems to beautify a utilitarian window well, the possibilities are endless!



This small storage area becomes a thing of beauty, paved with Unilock Beacon Hill™ Smooth and Universal Coping treads.









Steps, Treads, Coping & Caps

From classic, fullnose shapes to pitched-face edges, our steps, treads and coping offer a wide variety of choices for the finishing touch on your project.

Ledgestone™ Coping & Pillar Cap





BUFF GREY



COPING 12 x 24 x 2³/₄" 305 x 610 x 70mm



24" PILLAR CAP 24 x 24 x 4" 610 x 610 x 100 mm



CLOSED END COPING 12 x 24 x 2³/₄" 305 x 610 x 70mm



LARGE COPING 13½ x 30 x 2¾" 343 x 762 x 70mm



FULLNOSE COPING $12 \times 24 \times 2^{3}$ /8" $305 \times 610 \times 60$ mm



LARGE CLOSED END COPING13½ x 30 x 2¾"
343 x 762 x 70mm

REALA™ Cast from natural stone





Natural Stone

Coping, Step & Pillar Cap



AUTUMN HARVEST SANDSTONE



GOLDEN SAND SANDSTONE



IVORY SAND SANDSTONE



STONE CLIFF GREY SANDSTONE



BLACK RIVER LIMESTONE

COPING



4' ROCKFACE 48 x 12 or 16 x 2" 1200 x 300 or 400 x 50mm



4' FULLNOSE 12 x 48 x 2" 300 x 1200 x 50mm

6' FULLNOSE 12 x 72 x 2" 300x 1830 x 50mm

6' ROCKFACE

1830 x 300 or 400 x 50mm

72 x 12 or 16 x 2"

PILLAR CAP



24" PILLAR CAP 24 x 24 x 21/2" 600 x 600 x 65mm

28" PILLAR CAP 28½ x 28½ x 3" 720 x 720 x 75mm



4' LENGTH 16 X 48 x 6" 400 X 1200 x 150mm

6' LENGTH 16 x 72 x 6" 410x 1830 x 150mm

Porcelain Coping

Architectural Universal Pillar Cap

Coping



GOTHAM GRAY



GOTHAM BIANCO



GOTHAM NERO



TRAVSTONE BEIGE




TRAVSTONE GRAY



COPING 13 x 24 x 11/4" 330 x 600 x 30mm



LIGHT GREY



MIDNIGHT CHARCOAL




ENDURACOLOR

28 x 28 x 4" 711 x 711 x 100 mm





LIGHT GREY



MIDNIGHT CHARCOAL



ENDURACOLOR

14 x 19 x 2³/₄" 360 x 480 x 70mm



Estate Wall™

Concord Wall™

Fullnose[™] Coping



ALMOND GROVE



GRANITE



MIDNIGHT CHARCOAL



SIERRA

2 UNIT COPING BUNDLE



12 x 9 x 12 x 3" 300 x 230 x 300 x 75mm



11 x 9 x 12 x 3" 280 x 230 x 300 x 75mm



ALMOND GROVE



GRANITE



SIERRA



COPING/STEP TREAD 12 x 24 x 3" 300 x 600 x 150mm



WEDGE CAP UNIT 8½ (7¼) x 12¾ x 3" 215 x (187) x 323 x 75mm



ALMOND GROVE



CHARCOAL



LIMESTONE



STANDARD 6 x 12 x 2³/₄" 150 x 300 x 70mm



Learn & Plan

Nothing ventured, nothing gained! Transform your hardscape ideas into bold, thrilling reality with the right help, knowledge and preparation. Unilock has the experts, the plans and the tools you need to succeed!





UNILOCK Outdoor Idea Center

Come visit us in Brewster, New York

See

An expansive display of Unilock products in a life-size outdoor setting

Talk

To our knowledgeable staff and we'll help you create a plan to achieve the outdoor space you're dreaming about.

Take

FREE samples of Unilock paver and wall products home with you.




Scan here for more information and a 3D virtual tour!

Please feel free to walk around and browse our Outdoor Idea Center at any time. Call 1-800-UNILOCK or visit Unilock.com for more details and staff hours.







3D Rendering Created with Uvision® 3D Design Software



Finished Project

While there are many contractors and designers who still prefer to draw by hand, more and more plans today are being created digitally and in 3D.

If you're having trouble imagining what your project will look like when it's complete, a 3D design can really help.

Speak to your contractor about how 3D design can help you visualize the possibilities for your project!

Connect with us online or by phone to find a qualified contractor who can prepare a 3D design for your project!

Your one-stop shop for a wide variety of resources to help you kick-start your hardscape project, the Unilock way!

Resources at Unilock.com

Throughout your project journey we know you'll have lots of questions, and our website has answers. From the hundreds of topics covered in our Knowledge Center, to design advice and inspiration, we're here to help far beyond your selection of Unilock products. We can even help you connect with a local installation contractor you can trust. Connect with us online or at 1-800-UNILOCK.



Knowledge Center



Design Advice



Unilock Authorized Contractors



Frequently Asked Questions



Protect your Investment

Learn how to take care of your Unilock products to ensure that they stay beautiful and functional for years to come.



While the majority of Unilock products require little maintenance, there are a number of preventative steps that can be performed each spring to ensure that your project keeps its pristine appearance throughout patio season.

Examine for "creep" – this is where pavers push out as a result of winter stress, traffic or edge restraint failure – as well as dips, deformations or stains. Should you discover any of these problems, they are fixable; speak to your contractor or reach out to us for solutions. Wash your paver surface with a simple soap and water solution and top up jointing material if necessary.



While the leaves changing colors in the fall is a beautiful sight, the stains they leave behind on pavers can be an eyesore. Clean any debris, and remove any planters, barbecues or furniture that may leave behind rust marks.



Winter **₩**

Metal blades on plows or shovels may scratch the surface of your pavers. It is recommended you use plastic shovels or protective plastic blades on your plows or snow blowers. Although Unilock products are resistant to de-icing salt, it is strongly advised to use calcium-based products or rock salt (sodium chloride) to melt ice.

Note: Avoid magnesium-based de-icing products as they are very aggressive and may cause damage to the surface of pavers.

STOP WEEDS BEFORE THEY TAKE ROOT

Weeds cannot grow in the soil directly beneath your pavers when a good base is placed. However, it is possible for dirt and weed seeds to blow in from the surrounding area and germinate if the joints are not kept full with jointing material.

IN THE PAST - Basic sand was the only jointing material available. Rain would erode the sand if it wasn't replaced frequently, leaving parts open to vegetation growth.

TODAY - There are new types of sand-stabilizing compounds and polymeric jointing materials that relieve homeowners of this maintenance worry.

Finding the fit

Even the best materials can be spoiled by subpar installation and craftsmanship, which is why choosing the right contractor for the job is the most crucial decision for your project. Remember that the cheapest quote is rarely the best option, so make sure to ask the right questions.





NEED HELP FINDING A OUALIFIED CONTRACTOR?

Unilock Authorized Contractors have met our exacting standards for installation methods and business practices. Connect with us online, by phone or at one of our locations and we'll be happy to connect you with a contractor in your area who is guaranteed to do the job right.



Register online at Unilock.com and we'll match you with a Unilock Authorized Contractor in your area.

8 Tips for Choosing a Contractor



1 WORKMANSHIP

Ask to see completed projects from more than two years ago to see how their work holds up.

Are the curves of the project cut in a way that minimizes large gaps? Are small or awkward cuts minimized?

Have edge restraints been used and are they still in place?

How long does the contractor guarantee their work?

Has there been a warranty claim filed against the company in the past two years?

2 SUB-CONTRACTING

Some contractors will hire other companies to perform parts of the work, like lighting and irrigation. Be sure to ask how these sub-contractors will be managed or vetted.



Scan here for a Project
Planning Guide and helpful
Contractor Checklist.

3 EXPERIENCE

How long has the contractor been installing pavers and walls?

Has the contractor installed projects in the past with the features you're considering?

4 PREPARATION

What are the contractor's base preparation methods?

What materials are used and why?

Is there a standard procedure for base preparation or will the contractor assess your site's unique needs?

5 SCHEDULE

How far in advance are projects being booked and how long might your project take?

What are the contractor's payment terms?

Do they require a deposit upfront to secure the timing of the project?

6 DOCUMENTATION

Does the contractor have the proper licensing for their work?

Does the contractor have liability insurance and are employees covered by Workers Compensation?

Will permits be required for the job and if so, who is responsible to secure them?

7 COMPATIBILITY

Do you like this contractor? Can you trust them? Can you easily communicate and understand each other?

Will the person you're meeting be on site throughout the project or will someone else be your day-to-day point of contact?

Contact references to help understand how your contractor will operate throughout a project.

8 DESIGN

Do they offer a design service? What is the cost for this?

Do they offer hand-drawn or 3D-rendered concept designs?

Are the contractor's designs something you would like for your project?

Time to Break Ground



1 EXCAVATION

All outdoor projects should begin with the removal of grass and topsoil. The depth will be determined by two things:

- 1. Soil Type Sandier soil requires less excavation than clay-based soil.
- **2. Use** Patios and walkways, which take lighter loads should require less excavation than driveways and retaining walls, which require deeper excavation.

Depth of excavation can be reduced significantly if a layer of DriveGrid is placed at the bottom of the excavation before gravel gets placed. Loose subsoil should always be compacted prior to installing DriveGrid and gravel.



Learn about frequently used terms in the hardscape industry.

2 GRAVEL BASE

A gravel base will be poured into the excavated area. Ideally, this gravel base will need to be:

- > **Strong enough** to support the weight of anything placed on the surface.
- > **Free draining** to allow water to escape the base and enter the subsoil. A perforated drain pipe in the gravel base may be necessary for retaining walls in order to direct water away from the wall's base.
- > **Extended** at least six inches beyond the finished paver surface's edges.
- > **Compacted** in several layers, using the proper equipment.

3 BEDDING LAYER

On top of the firm gravel base, a 1" (25mm) layer of sand or tiny stone chips is spread out and smoothed. This layer enables the levelling or sloping of paver or wall units for drainage and smoothness.

Some contractors may recommend a poured concrete surface over a standard bedding layer, which is acceptable if the concrete is carefully poured and rests on a solid, well-drained base.

Note: Once concrete is poured, the height of paver or wall units can no longer be adjusted.



4 RESTRAINT SYSTEM

To prevent pavers from shifting, a concrete edge will be constructed or an edge restraint fixed with long metal spikes. For walls, adhesive can be used to secure rows of blocks together. Larger retaining walls may require geogrid every few layers to secure the wall into the soil that is being retained.

5 JOINT MATERIAL

There are three types of joint material to choose from:

Basic Jointing Sand – Years ago, this was the only joint material available. As it wears away, issues with weeds could arise. If you decide to choose basic sand, we advise using a joint stabilizing sealant and be ready to top up the sand as necessary.

Polymeric Sand – This special sand is blended with a binding ingredient to help it stay in place longer. However, it's not right for every project and needs to be installed with care to prevent hazing.

Resin Sand – Resin sands are the strongest jointing sand available, and have been proven to have the longest lifespan of any jointing sand. Different resin sands are available for various uses.

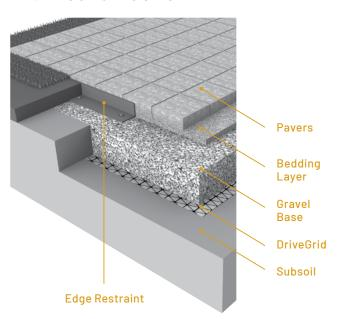
6 SEALING

Unilock pavers will be durable with or without a sealer. Some homeowners may choose to apply a sealer to enhance paver color, while others choose to appreciate the color of the pavers as they are. If you decide to seal, be prepared to re-seal your pavers every 3-5 years.

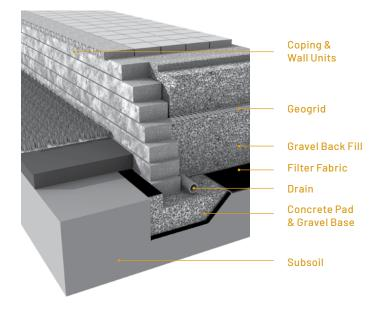
Factory-Sealed Products

Elegance® pavers and Unilock® pavers manufactured with EasyClean™ have been pre-sealed at the factory. To clean and brighten the surface at any time, a gentle power washing of the surface is recommended. If you wish to re-seal, wait a minimum of three years before applying sealant. Use only solvent-based sealants.

PAVER CONSTRUCTION





WALL CONSTRUCTION



The Choice of Design Professionals

For decades, architects, landscape architects, and engineers have used the same Unilock products that are available to homeowners to design world-class commercial spaces across North America.





Indianapolis Motor Speedway, Indianapolis, IN Designer: Browning Day Mullins Dierdorf







White Plains Public Library, White Plains, NY Designer: IQ Landscape Architects

Our Quality Commitment



Unilock was the first concrete paver manufacturer in North America to offer a Lifetime Guarantee, and since then we have continued to stand behind it to ensure customers are completely satisfied with our products. With almost 2 billion stones in the ground, that's quite the commitment!

Our products are better and stronger than other brands. In fact, our internal standards of manufacturing in the USA and Canada far exceed industry standards set by ASTM (American Society for Testing and Materials) and CSA (Canadian Standards Association) and other European organizations.

LIFETIME GUARANTEE - RESIDENTIAL

Our Transferable Lifetime Guarantee warranties the structural integrity of Unilock concrete paving stones and retaining wall units when used in residential applications. It covers any structural failure or deterioration of the concrete unit resulting from normal use or from the reasonable application of sodium chloride (common rock salt used for de-icing). StoneMark™ products have the same warranties as Unilock paving stones and retaining walls, but cannot be warrantied against damage resulting from de-icing products.

Any materials installed and maintained to our guidelines, and subject to normal wear, that prove defective, will be replaced without cost. Proof of purchase is required. Customers are encouraged to submit receipts to us as soon as their project is complete, using the Unilock

Warranty Registration Form on our website (Unilock.com).

Purchasers need to ensure that the product they purchase is appropriate for their intended application; for example, only certain thicknesses of products are appropriate for driveways. Color matching of the replacement product and/or lost time cannot be guaranteed and labor costs related to installing replacement product is not included. Unilock reserves the right to seek a professional diagnosis and opinion to determine the exact cause of the product failure. If the failure falls within our warranty parameters, Unilock will replace the defective product.

EXCLUSIONS - Unfortunately, some things are beyond the control of Unilock, and are therefore not covered by this warranty. These include: naturally occurring efflorescence, hazing from polymeric jointing sand, scratching and chipping resulting from snow removal or construction equipment, damage caused by natural or un-natural disasters, or negligence by anyone other than Unilock. While EasyClean helps to increase a paver's resistance to staining from various substances, it does not make our products stain-proof nor does it resist every kind of stain. The Unilock warranty also does not cover deterioration or damage as a result of poor design or poor installation practices that are contrary to specifications as laid out by ICPI (Interlocking Concrete Pavement Institute) and the NCMA (National Concrete Masonry Association). For more information please visit www.icpi.org and www.ncma.org. Additionally, please refer to the Maintenance, Color and Installation Advisories.

MAINTENANCE ADVISORY

1. Cleaning and Sealing

As with anything that is outdoors, Unilock products are subject to harsh weather, dust, acid rain, leaf stains, water stains and general wear from foot or vehicular traffic. Therefore, periodic cleaning using environmentally safe detergents designed for cleaning concrete is recommended to maintain a bright, fresh appearance.

To make subsequent cleaning easier and more effective, a concrete sealer can be applied to new or cleaned products to help prevent the penetration of substances that can cause stains.

There are many types of concrete cleaners and sealers on the market. Always read the instructions carefully before using the product to make sure that it will function as expected. Testing first, in a small unobtrusive area, is always a good idea to ensure the results are acceptable. Consult your local hardscape dealer to find the products best suited for your paver or wall installation.

2. Winter Maintenance

Snow removal by way of metal blades on plows or shovels will scratch and chip the surface of pavers, causing permanent damage. To mitigate this risk, metal snow clearing blades must always have a polyurethane or rubber cutting edge attached when plowing pavers.

De-icing Salts - The use of de-icing products on paver surfaces is important for safety and to help mitigate snow accumulation. Most de-icing products will have some effect on concrete, even if the product label indicates that it



Visit Unilock.com to register for your Transferable Lifetime Guarantee.

is safe on concrete. If you must use a de-icing product, we recommend that you use Sodium Chloride (ordinary rock salt) or Calcium Chloride (for colder climates). Always apply sparingly. The use of de-icing products on StoneMark, wet-cast pavers, slabs or coping may damage the product and therefore is not recommended. Whenever possible use a coarse sand as an anti-slip measure instead of de-icing chemicals.

COLOR ADVISORY

1. Selection

Due to the inherently variable nature of printed materials and digital monitors, Unilock cannot guarantee that products will match the color of printed or online images. Therefore, when making final product selections, decisions should be made based on actual stones which are readily available from Unilock, Authorized Contractors or Authorized Dealers. Most Unilock products are not comprised of a single color, but rather contain blended colors for a more natural appearance. This means that there will be significant color variance from stone to stone, so purchasers should view multiple units together to get a more accurate impression of the overall color. Note: Unilock Natural Stone variations are outside the control of Unilock. Purchasers of natural stone must be willing to accept this inherent variability.

2. Pre-installation checking

Always check the label to ensure that the Unilock product delivered to your project is the product and color ordered. If there is a discrepancy, or if the product inside the packaging doesn't appear to be correct, contact your hardscape dealer before installing any pavers or wall units. If the product is installed, it indicates your acceptance of the products as delivered.

3. Blending

If the project requires more than one bundle of product it's always a good idea to draw product from several bundles when installing, as this ensures that any variation between bundles will be seamlessly integrated in the project. When bundles are from different production runs, random selection from multiple bundles is even more important.

4. Efflorescence

Efflorescence is a naturally occurring process that may appear as a white or light grey powder on the surface of concrete, clay or natural stone. It is temporary, and will disappear over time. However, if it is bothersome, an efflorescence cleaner can be used to remove it. There is no way to predict or prevent efflorescence. Because it does not compromise the structural integrity of the product, it is not covered by Unilock product warranties.

INSTALLATION ADVISORY

1. Construction Residue

While a certain amount of dirt on pavers and walls is inevitable during the construction phase, installers are strongly encouraged to clean as they go as construction residue can embed in the surface and become difficult to remove. The slurry produced during wet-saw cutting is particularly stubborn to clean if allowed to dry on the surface of

pavers. Unilock warranties do not cover stains caused by a failure to remove construction residue.

2. Polymeric Haze

Surface hazing caused by polymeric jointing sand is not the responsibility of Unilock. Polymeric jointing sand should only be installed by an experienced and knowledgeable contractor. Any sand that is left on the surface prior to activation will result in a haze that is very difficult and time-consuming to remove. Only the highest quality, brand name polymeric sand that is guaranteed by the manufacturer should be used.

3. Compaction Damage

Both smooth and textured paver surfaces can be scratched by compaction equipment used to 'flatten' a new paver installation. Therefore, metal plate compactors must be fitted with a polyethylene mat to protect the paver surface from becoming scratched, or a superior option is to use a rubber-roller compactor instead. Damage to product surfaces caused by failure to follow these instructions is not covered by Unilock product warranties.

FIRE PIT WARNING

Wood-burning fire pits must be lined with a proper metal insert or refractory (fire-rated) brick to protect the concrete components from extreme exposure to heat. Extreme heat on a concrete surface may affect the structural integrity of the concrete and can be dangerous. The floor of the fire pit should always be constructed using refractory brick or a sand bed. For your safety, always use a spark screen over the fire.

Index

PAVERS AND SLABS

Arcana™	91
Artline [™] Smooth	83
Artline Umbriano	
Beacon Hill™ Flagstone (60mm)	69
Beacon Hill™ Flagstone (80mm)	71
Beacon Hill Smooth	73
Beacon Hill Smooth XL	75
Bristol Valley®	79
Brussels Block [®]	62
Copthorne®	
Courtstone®	109
Eco-Priora [™]	63
Holland Premier™	97
Mattoni™	81
Natural Stone	101
Nordic Cobble™	99
Porcelain Tile	103
Revela [™]	93
Richcliff®	105
Series [™]	98
Soreno™	92
Thornbury [™] Smooth	66
Town Hall®	
Transition™	96
Treo® Premier	65
Treo® Smooth	
Tribeca Cobble [™]	95
Umbriano [®]	87
Umbriano Slabs	89
Westnort™	77

RETAINING WALLS AND VERTICALS

Concord Wall™	134
Estate Wall™	131
Lineo™ Dimensional Stone	129
Pisa [™] Smooth XL	140
SienaEdge™	135
U-Cara°	122-125
U-Cara Modular System	126
U-Cara Wall Mount System	127
STEPS, TREADS, COPING & CAPS Architectural Pillar Cap	146
Concord Wall™	
Estate Wall™	
Fullnose™	147
Ledgestone™	144
Natural Stone	145
Porcelain	146
Universal Coping	146

Brussels Dimensional System[™]......**133**

TOPICS OF INTEREST

Borders & Accents	13
Coatings & Finishes	8
Classic	50
ColorFusion [™]	9, 57
Construction Process	156
Contractor Tips	154
Coping	142-147
Coping Pairings Guide	59
EnduraColor™	50
Elegance™	50
EasyClean™	8, 56
Fire Features & Firepits	136
Joint Material	13
Laying Patterns	12
Maintenance	153
Outdoor Idea Center	150
Outdoor Kitchens	138
Paver Reference Guide	58
Permeable Pavers	53
Pillars	140
Reala [™]	55
Retaining Walls	120-135
Steps	142-147
Ultima [™]	54
Unilock Resources	152
Wall Reference Guide	59
Water Features	

COVER

Pavers: Arcana™ with Mattoni™ accent rug

Walls: U-Cara® Smooth with Architectural Coping
(Special Order)

Unilock Ltd. and Hengestone Holdings, Inc. are the owners or authorized users of all trademarks used in this publication unless otherwise specified. Umbriano* are trademarks of Metten Stein + Design GmbH & Co KG used under license by Unilock*. Measurements throughout this portfolio are nominal. Not all products shown are available at all Unilock locations. Log on to Unilock.com for availability. Colors shown in this catalog should be used only as a guide. Colors should always be chosen from actual samples. Contact your local Unilock representative for color availability in your area.



FOLLOW US









BOSTON

(508) 278-4536

CHICAGO

(630)892-9191

MILWAUKEE

(262)742-3890

KANSAS

(913) 417-7985

MICHIGAN

(248) 437-7037

NEW YORK

(845)278-6700

MID-ATLANTIC

(202)798-2060

ONTARIO

(416)646-9000

CINCINNATI / KY / TN

(513)202-0219

OHIO/WESTERN PA /WNY&CNY

(330)927-4000

UNILOCK.COM 1-800-UNILOCK

