QINFENGYUANYANG HAIR (Q'S HAIR)

Main Products: Regulare size toupee; customized toupee & full cap Lace toupee; MONO toupee; PU toupee; Advantages: Factory direct-selling, Cost-effective Markets: European & American markets, Middle East markets



Q6 Toupee

Base: Clear PU + Lace Density:130% Length: 6" Size: 6*9inch = 15*23cm Style:Free Style PU Thickness: 0.12mm - 0.15mm Lace Material: Swiss/Korea lace



All styles are customizable!

Q6 Toupee Advantage: Breathable, not stuffy, the hairline is very natural, swiss lace is very soft and comfortable to wear Suitable Crowd: Less than 140% density Use Time: About 6 months Customized : Common sizes (6*8", 6*9", 7*9", 7*10", 8*10"...), all colors , length (6inch~20inch) , gray hair(human/synthetic at any ratio)

Australia Toupee



Base: V-loop+Lace+ Clean PU Color: 1B Density:130% Length: 6" Size: 7*9inch = 18*23cm Style:Free Style



All styles can be customizable !

Australia Toupee Advantage: Breathable and strong, the front is the natural hairline of V-loop Suitable Crowd: Less than 150% density Use Time: 6~9 months Customized : Regular sizes (6*8", 6*9", 7*9", 7*10", 8*10"...), all colors , length (6inch~20inch) , gray hair(human/synthetic at any ratio)



All Lace Toupee

Base: All Swiss Lace Color: 20R Density:130% Length: 6" Size: 7*9inch = 18*23cm Style:Free Style

All styles are customizable!

All Lace Toupee Advantage: It is the most breathable of all styles and the most comfortable to wear, the hairline is very natural Suitable Crowd: Less than 140% density Use Time: 3~6 months Customized : Regular sizes (6*8", 6*9", 7*9", 7*10", 8*10"...), all colors , length (6inch~20inch) , gray hair(human/synthetic at any ratio)



Ancora Toupee Base: Mono + PU + front 1/2" Lace

Base: Mono + PU + front 1/2" Lace Color: 2# Density:130% Length: 6" Curvature: 32mm Size: 7*9inch = 18*23cm Style:Free Style

All styles can be customizable !

Ancora Toupee Advantage: Firm, natural lace front hairline, long use time Suitable Crowd: Requires cost-effective, natural hairline, high-density Use Time: 6months~1 year or more Customized : Regular sizes (6*8", 6*9", 7*9", 7*10", 8*10"...), all colors, length (6inch~20inch), gray hair(human/synthetic at any ratio)



Super thin skin Toupee

Base: Super thin skin PU Color: 1B# Density:130% Length: 6" Size: 8*10inch = 20*25cm PU Thickness: 0.02mm-0.04mm

All styles can be customizable !

Super Thin skin Toupee Advantage: Ultra-thin PU,very natural Suitable Crowd: Less than 110% density Use Time: About 1 months Customized : Regular sizes (8*10" can be cut to any size), all colors , length (6inch~20inch) , gray hair(human/synthetic at any ratio), thickness of PU:0.02mm~0.1mm



Fine Welded Mono Toupee

Base: Fine welded mono Color: 18# Density:130% Length: 6" Size: 8*10inch = 20*25cm Style:Free style

All styles can be customizable !

Fine Welded Mono Toupee Advantage: Strong than lace, but breathable Suitable Crowd: all Use Time: About 1 year Customized : Regular sizes (6*8", 6*9", 7*9", 7*10", 8*10"...), all colors, length (6inch~20inch), gray hair(human/synthetic at any ratio),



BIO Toupee

Base: Clear PU + Front Lace Color: 2# Density:130% Length: 6" Size: 6*9inch = 15*23cm PU Thickness: 0.12mm - 0.15mm

All styles are customizable!

BIO Toupee Advantage: PU is made of V-loop or knots, the thickness of PU can be 0.02-0.04mm; PU is injected without knots, the thickness is preferably 0.1mm
Suitable Crowd: Less than 150% density
Use Time: About 6 months
Customized : Common sizes (6*8", 6*9", 7*9", 7*10", 8*10"...), all colors , length (6inch~20inch) , gray hair(human/synthetic at any ratio)



SADI Toupee

Base: Mono + PU Color: 1B# Density:130% Length: 6" Size: 8*10inch = 20*25cm PU Thickness: 0.12mm - 0.15mm

All styles can be customizable !

SADI Toupee Advantage: Strong and durable, long use time, more cost-effective
Suitable Crowd: All
Use Time: About 1 year
Customized : Regular sizes (6*8", 6*9", 7*9", 7*10", 8*10"...), all colors, length (6inch~20inch), gray hair(human/synthetic at any ratio),



LA Toupee

Base: Lace + NPU+ 1/8" folded lace front Color: 1B# (5% grey hair) Density:130% Length: 6" Size: 8*10inch = 20*25cm

All styles can be customizable !

LA Toupee Advantage: Strong and durable, long use time, more cost-effective
Suitable Crowd: All
Use Time: About 1 year
Customized : Regular sizes (6*8", 6*9", 7*9", 7*10", 8*10"...), all colors , length (6inch~20inch) , gray hair(human/synthetic at any ratio),



Hollow Toupee

Base: Mono + PU + Lace Color: 1B# Density:130% Length: 6" Curvature: 32mm Size: 7*9inch = 18*23cm PU Thickness: 0.12mm - 0.15mm

All styles can be customizable !



Hollow Toupee Advantage: Firm, natural lace front hairline, long use time cut-available
Suitable Crowd: Requires cost-effective, natural hairline, high-density
Use Time: 6 months~1 year or more
Customized : Regular sizes (6*8", 6*9", 7*9", 7*10", 8*10"...), all colors , length
(6inch~20inch) , gray hair(human/synthetic at any ratio)



Hollywood Toupee

Base: PU + Swiss Lace Color: 2# Density:130% Length: 6" Size: 6*9inch = 15*23cm PU Thickness: 0.12mm - 0.15mm

All styles are customizable!

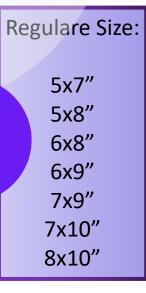
Hollywood Toupee Advantage: Breathable, not stuffy, the hairline is very natural, swiss lace is very soft and comfortable to wear
Suitable Crowd: Less than 140% density
Use Time: About 6 months
Customized : Common sizes (6*8", 6*9", 7*9", 7*10", 8*10"...), all colors , length (6inch~20inch) , gray hair(human/synthetic at any ratio)

Customized service Base Size Hair Color)4 **Grey Color Base Model** $\mathbf{08}$ Company website **Density Chart Front Shape** 06 **Base Material Curl Chart**



BASE SIZE

welcome to my shop





HAIR COLOR

welcome to my shop .

1# Jet Black







2# Darkest Brown

3# Dark Brown

4# Medium Brown 5# Medium Light Brown 6# Light Brown

7# Very Light Brown



18# Medium Blonde 20# Light Aah Blonde













DENSITY CHART

welcome to my shop



130% Medium



150% Medium Heavy





NOTE: 130% is our most commonly used density, a larger density also requires an additional charge !



CURL CHART

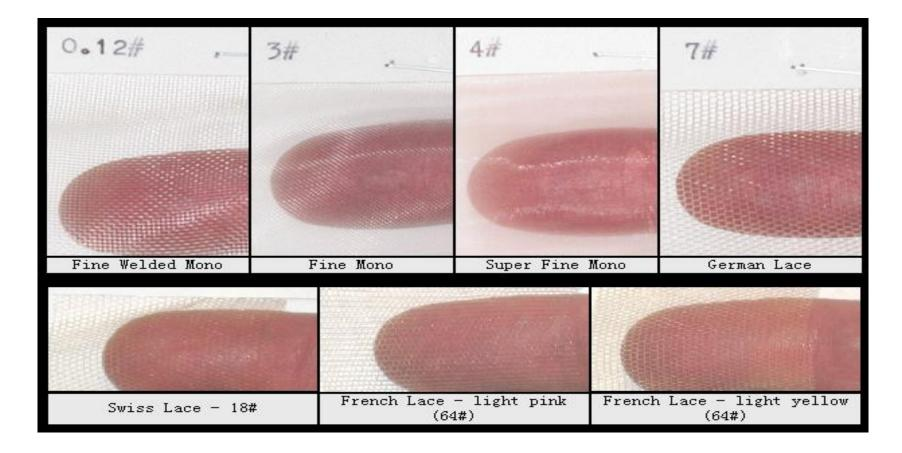
- welcome to my shop





BASE MATERIAI

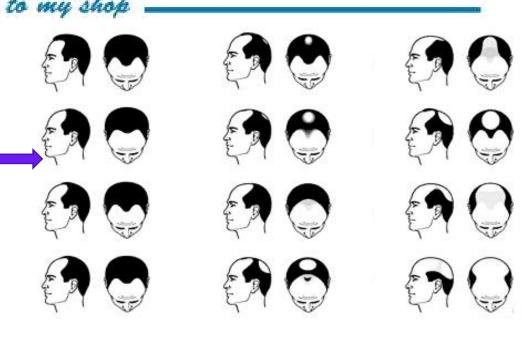
welcome to my shop

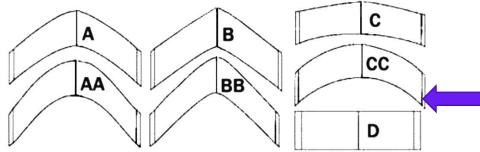


FRONT SHAPE

welcome to my shop

For customized models, customers can make a simple plastic mold according to the specific shape and size of losing hair area

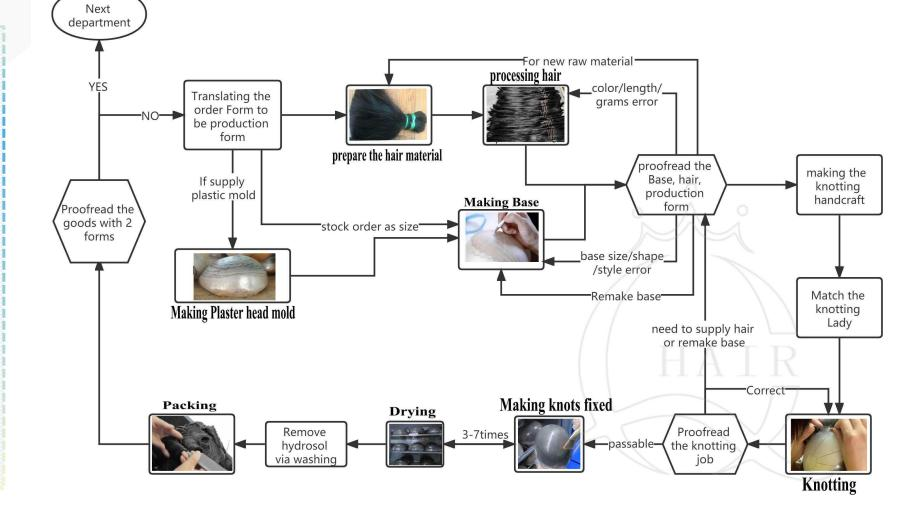




Regular size, just select the front shape (default AA)

Production Flow Chart

Customized order delivery time: 30-45 days full cap/long hair with more colors: 45-60 days. THE **High-quality** products are definitely worth the wait

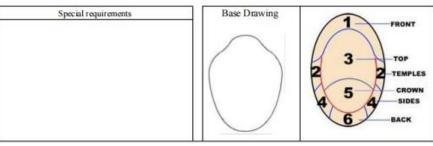





Order No.			Users		Base type			Base	e size	Base color Skin color Black Brown		Regular Order Rush	
Quantit	ty:									Others	-	Orde	
Hair style	Left crown		Right crown		Center crown		Left part		Right par	t Middle part	Pompadour Freesh		Freestyle
									9				
_	Front side	fron	t top	crow	vn back	temp	ks	side	Hair	Indian% Chinese	%	under	vent rows
Wave				Ĩ						Synthetic9	6	5.000	frontaround
Density	y								arav	human		Baby	hair) yes
Hair length									gray	yak		Front	scalloped

HAIR WIG SHOPS

	Frontl	Top3	Crown5	Back6	Left side4	Left temple2	Right side4	Right temple 2
Gray percents Extra () Total()	%	%	%	%	%	%	%	%
Highlight color Base color is:								
High color is	%	%	%	%	%	%	%	%
()hair sample			· · · · · ·					
()_color ring								





How to Wear



Notes: This picture is from google, if it involves infringement, please contact us.





QINFENGYUANYANG HAIR FACTORY

welcomes you!