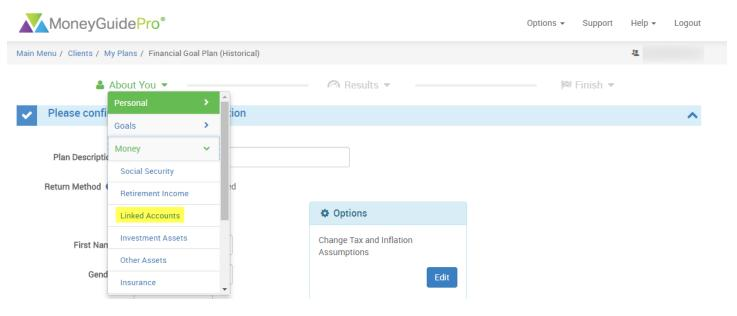


		JAL.	2
HA II	About You *  Results * ya Finish * nn relies at 67 and Ann relies at 67, your money must lass 27 years in reliement.		
Select y	exite your Coals. ore Coals by dragging them into the box bolow proof them into the appropriate section as a that within, leader appropriate section as a that within the dragging them in that he bolow the construction (every our goals) incomesting the d proof the coals of the your). Them club keep of goals the sector approximation to your the secto		
	Image         Image <th< th=""><th></th><th></th></th<>		
	Ann & Annis Goals           Needs           Retirement - Basic Living Expense         67           Bane (2017)         65           Bane (2017)         55           Ann Assen Instruct (2012 2011)         505	×	
	I Westin Care         \$12999           Loin Medicar (2017/041)         \$6,579           Ann Anne Medicare (2017/041)         \$6,579           Extra Care         \$1000           SUV         \$28,000           Becuring every Systems for a total of 5 times         \$28,000	×	
	Wants		

# **Yodlee: Adding Accounts**

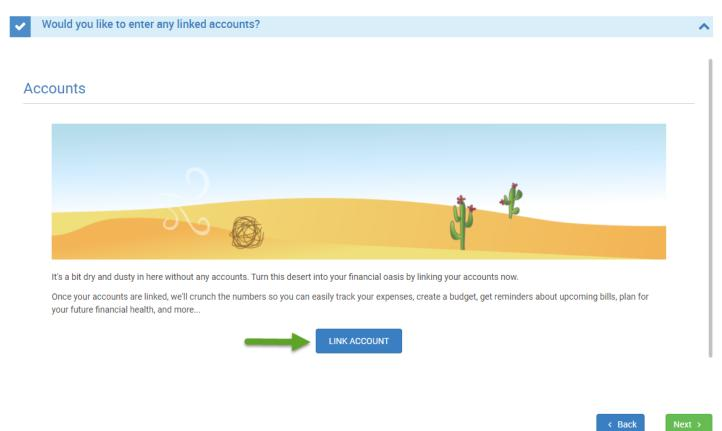



Within the Financial Goal Plan, click **About You > Money > Linked Accounts**. If you cannot see the **Linked Accounts** page, you may need to click **Next** until you get to that section.



# Step 2:

## Click Link Account.



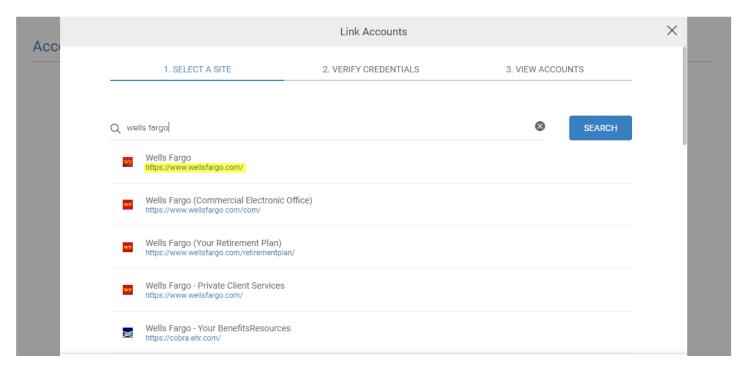


# Click Get Started.

Acc	Link Accounts	×
	See all your financial accounts in one secure place. Time is precious and so is your money. When you link your accounts you will have a safe, secure, and efficient way to view your personal finances. You can link investments, bank accounts, credit cards, and bills.	
	In three simple steps, see what you owe and how much you have to help you track your investments, spending patterns, and more.	
	1. Select a financial institution.	
	2. Enter your site credentials.	
	3. View your account details.	
	How we protect your information By providing your credentials, we verify in real time that you own the account you want to link. When you enter your login username and passwords, we use this information to establish a secure connection with your financial institution. This connection allows us to immediately link to the account you want to see. We use the latest encryption and security technology so no one has access to your personal information or funds.	
	GET STARTED	

### Step 4:

Type in the name of the institution. Please note that there may be multiple institutions with similar names. You can verify that you are adding the correct site by checking the URL located below the name of the institution; if the URL matches the URL that you use when accessing your accounts online, then you are adding the correct institution.





Once you have selected the account you want to add, enter all requested information and click **Submit** at the bottom of the window. Please note that you may need to scroll down to see the **Submit** button.

LOG IN TO YOUR ACCOUNT		-☆- TIPS	
Wells Fargo www.welisfargo.com		TROUBLE LINKING ACCOUNTS? Don't have your login? Visit your financial institution's site to retrieve	
Username		or create your username and password. This will open a ne window.	w
Password			
Password	SHOW	C TRUSTED SECURITY	$\sim$
Re-enter Password			
Re-enter Password			

#### Step 6:

Once the financial institution is aggregated, the individual accounts and balances will be displayed. You can scroll down and click **All Done** to review the accounts or click **Link Another Site** to add a new institution.

Acc	Link Accounts			×
	1. SELECT A SITE	2. VERIFY CREDENTIALS	3. VIEW ACCOUNTS	
	Congratulations! You have successfully linked your	account(s).	₩ TIPS ACCOUNT TYPES	
	Dag Site BANKING		You can link all sorts of accounts. Some examples are:	
	TESTDATA	\$44.78	Checking Savings Credit Card	l
	TESTDATA1	\$9,044.78	Rewards Investments Retirement	
	Super CD Plus	\$11,756.88	Bills (e.g., utilities, cable, phone, insurance)	
	INVESTMENTS			



### **Common Errors**

#### **402 error:**

This error appears for a number of reasons, but more than likely it is because a) you are adding the wrong financial institution site in Yodlee, or b) the username and/or password is incorrect. Please confirm you are adding the correct site by checking the URL that appears below the site name. If you click on the URL and your credentials are accepted at the end site, the site you are adding in Yodlee is correct.

	Link Accounts		×
1. SELECT A SITE	2. VERIFY CREDENTIALS	3. VIEW ACCOUNTS	
Q wells fargo		SEA SEA	ARCH
Wells Fargo https://www.wellsfargo.com/			
Wells Fargo (Commercial Electron https://www.wellsfargo.com/com/	nic Office)		
Wells Fargo (Your Retirement Plai https://www.wellsfargo.com/retiremen	n) tplan/		
Wells Fargo - Private Client Servic https://www.wellsfargo.com/	bes		
Wells Fargo - Your BenefitsResou https://cobra.ehr.com/	rces		

#### 403, 412 and 413 errors:

This is often due to variations of the financial institution's site. Please reach out your advisor for additional support.

#### 518 error:

This is due to incorrect security questions and/or unanswered security questions. For example, if the site you are trying to add asked you to create five security questions, Yodlee will need all five security questions answered before the account can be successfully added. However, you may not be asked all of the security questions you created when adding the account within Yodlee. Therefore, please hover your mouse over the **red triangle** next to the institution in question, click **Edit Credentials**, click **Submit** at the bottom of the page and answer the prompted security questions. Complete these steps until all security questions have been prompted and answered.



## **Other Tips**

To delete an account you have added, click the **ellipsis** below the account balance and click **Delete Account** at the bottom of the page (please note that you may need to scroll down the page to see the **Delete Account** button).

Accounts		C Refresh All N	fore 🗸 🔗 LINK ACCOUNT
VIEW BY INSTITUTION ACCOUNT TYPE	Dag Site     Cash     TESTDATA     TESTDATA1	Ur Checking I Savings	Account Settings
Accounts VIEW BY INSTITUTION ACCOUNT TYPE	Account Settings I ag All Iransactions as (Optional) Categorize All Transactions To (Optional)	Minimum 3 characters       + ADD         None       ~         Apply Category To Past Transactions       ~         Apply tag(s) to past transactions       •         Show Account In Account Summary       •         X Close Account       •	dated Today, 10:10 am PDT C >>>>>>>>>>>>>>>>>>>>>>>>>>>>>>>>>>>
	Insurance	SAVE CHANGES	-\$2,000.00

Some sites may appear as if they are not working even if the credentials are correct because there was a recent change to the financial institution's site that needs to address (for example, there may be a pop-up message when you login to the end site asking you to confirm your email address or address an advertisement). To resolve this, please login to the financial institution's site and address any pop-up messages.