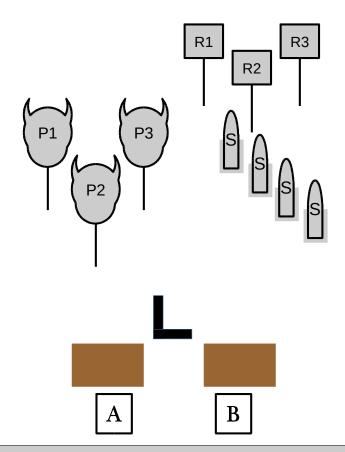
STAGE 1





10 RIFLE 10 PISTOL 4+ SHOTGUN



START: Standing at any position, hands at sides.

Rifle staged at position B.

Shotgun staged at position A or B.

Pistols holstered.

LINE: "Howdy pard."

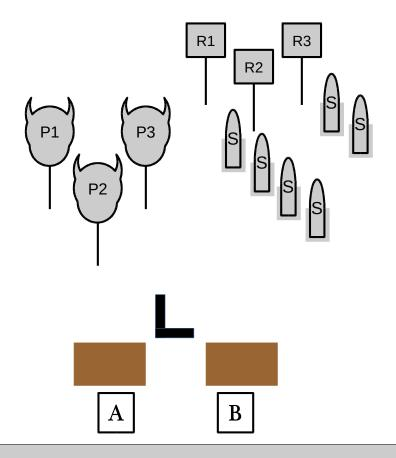
AT THE BEEP: (Guns may be shot in ANY order.)

At "A" with Pistols: Starting on either end engage the pistol targets in a 2-6-2 sweep.

At "B" with Shotgun: Engage 2 knock-downs from each position.

At "B" with Rifle: Engage rifle targets same instructions as pistols.

STAGE 2





10 RIFLE 10 PISTOL 6+ SHOTGUN



START: Standing at any position, hands at sides.

Rifle staged at position B.

Shotgun staged at position A or B.

Pistols holstered.

LINE: "I said, howdy pard!"

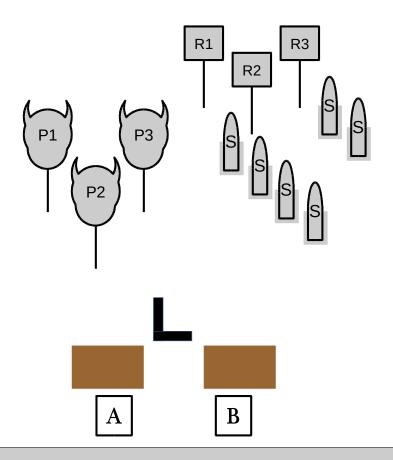
AT THE BEEP: (Guns may be shot in ANY order.)

At "A" with Pistols: Single tap each outside target THEN triple tap the center target. Repeat.

At "B" with Shotgun: Engage the 6 knock-downs.

At "B" with Rifle: Engage rifle targets same instructions as pistols.

STAGE 3





10 RIFLE 10 PISTOL 6+ SHOTGUN



START: Standing at any position, hands at sides.

Rifle staged at position B.

Shotgun staged at position A or B.

Pistols holstered.

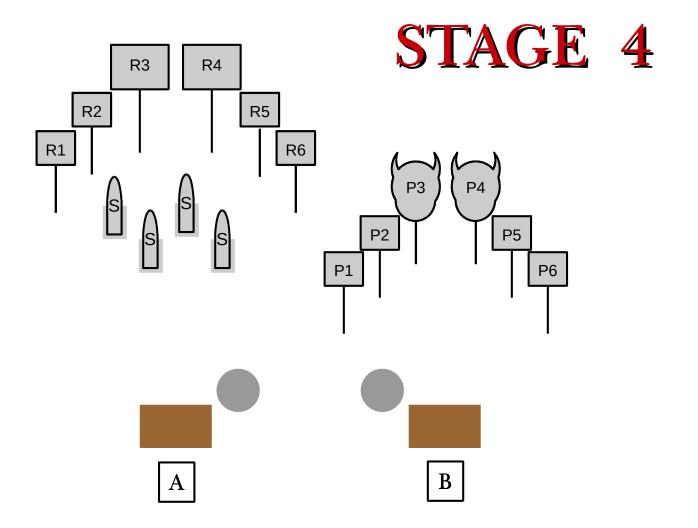
LINE: "Are you deaf, cowboy?"

AT THE BEEP: (Guns may be shot in ANY order.)

At "A" with Pistols: Engage the pistol targets for two 5 round nevada sweeps. May start on either end for each sweep, dirty sweep ok.

At "B" with Shotgun: Engage the 6 knock-downs.

At "B" with Rifle: Engage rifle targets same instructions as pistols.





10 RIFLE 10 PISTOL 4+ SHOTGUN



START: Standing at any position. Hands on hat or top of head.

Rifle loaded w/10 staged at position A.

Shotgun staged at any position.

Pistols Holstered

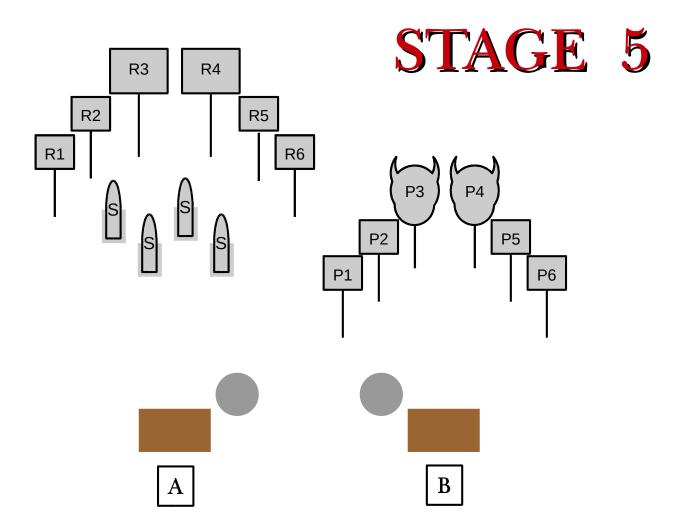
LINE: "Hold the fort."

AT THE BEEP: (Guns may be shot in ANY order.)

At "A" With Shotgun: Engage the 4 shotgun targets.

At "A" With Rifle: Starting on either end engage rifle targets in a 2-2-1-1-2-2 sweep.

At "B" With Pistols: Engage pistol targets same instructions as rifle.





10 RIFLE 10 PISTOL 4+ SHOTGUN



START: Standing at any position. Hands on hat or top of head.

Rifle loaded w/10 staged at position A.

Shotgun staged at any position.

Pistols Holstered

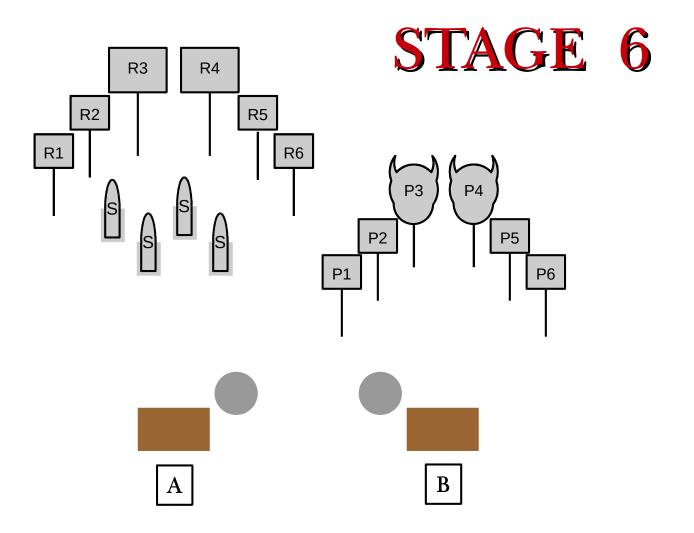
LINE: "I'll get the ones in back."

AT THE BEEP: (Guns may be shot in ANY order.)

At "A" With Shotgun: Engage the 4 shotgun targets.

At "A" With Rifle: Double tap R3 and R4, THEN double tap R2 and R5, THEN single tap R1 and R6.

At "B" With Pistols: Engage pistol targets same instructions as rifle.





10 RIFLE 10 PISTOL 4+ SHOTGUN



START: Standing at any position. Hands on hat or top of head.

Rifle loaded w/10 staged at position A.

Shotgun staged at any position.

Pistols Holstered

LINE: "Did you get the ones in the middle?"

AT THE BEEP: (Guns may be shot in ANY order.)

At "A" With Shotgun: Engage the 4 shotgun targets.

At "A" With Rifle: Starting on either end sweep the rifle targets for six rounds, then double tap the center targets.

At "B" With Pistols: Engage pistol targets same instructions as rifle.