STAGE 1 R1 R2 R3 R4 R5 R P1 P2 P3 P4 P5 A B A B ↑ 10 RIFLE 10 PISTOL 4+ SHOTGUN

START: Any position, hands on hat.

Shotgun staged on any table.

Rifle staged on table at A.

Pistols holstered.

LINE: "You turkey!"

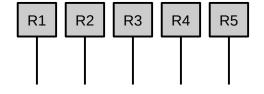
AT THE BEEP: (Guns may be shot in ANY order.)


At "A" With Shotgun: Engage the 4 SG targets.

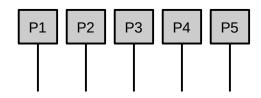
At "A" With Rifle: Starting on R1, sweep the rifle targets and plate rack from LEFT to RIGHT.


(The plates are no-miss 1 second BONUS each, solid targets are miss.)

At "C" With Pistols: Sweep pistol targets twice starting on the LEFT for both sweeps.















10 RIFLE 10 PISTOL 4+ SHOTGUN



START: Any position, hands at sides.

Shotgun staged on any table.

Rifle staged on table at A.

Pistols holstered.

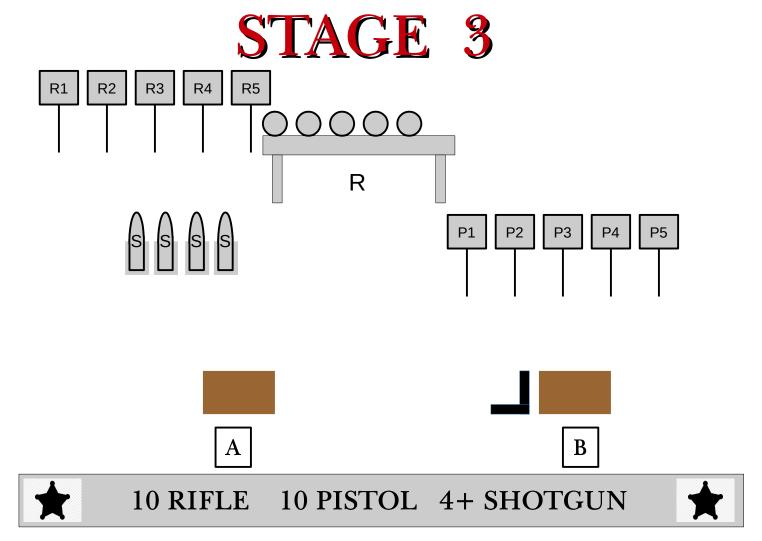
LINE: "Hold 'em back while I cook."

AT THE BEEP: (Guns may be shot in ANY order.)

At "A" With Shotgun: Engage the 4 SG targets.

At "A" With Rifle: Engage the rifle targets 1 on R1, 2 on R2 4 on R3, 2 on R4, 1 on R5. This is a round count, any order.

At "C" With Pistols: Engage pistol targets same instructions as rifle.



START: Any position, hands on belt.

Shotgun staged on any table.

Rifle staged on table at A.

Pistols holstered.

LINE: "Looks like the whole clan's here."

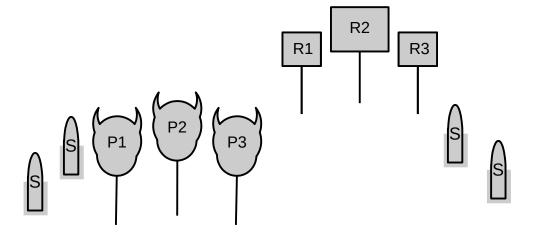
AT THE BEEP: (Guns may be shot in ANY order.)

At "A" With Shotgun: Engage the 4 SG targets.

At "A" With Rifle: Starting on the right of the plate rack, sweep the plate rack and rifle targets from RIGHT to LEFT.

(The plates are no-miss 1 second BONUS each, solid targets are miss.)

At "C" With Pistols: Sweep pistol targets twice starting on the RIGHT for both sweeps.







10 RIFLE 10 PISTOL 4+ SHOTGUN



START: At any position, firearm of choice in hands.

Shotgun staged on any table.

Rifle staged on table at B.

Pistols holstered.

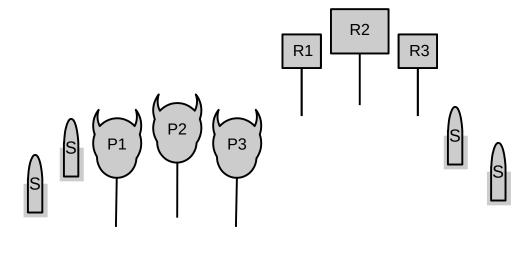
LINE: "Are you going to give me the bird or not?"

AT THE BEEP: (Guns may be shot in ANY order.)

At "A" With Pistols: Engage the pistol targets 1 on R1, 2 on R2, 2 on R3, 5 on R2.

At "B" With Rifle: Engage the rifle targets same instructions as pistols.

At "A and B" With Shotgun: Engage 2 knock-down targets from each position.







10 RIFLE 10 PISTOL 2+ SHOTGUN



START: At any position, hands at sides.

Shotgun staged on any table.

Rifle staged on table at B.

Pistols holstered.

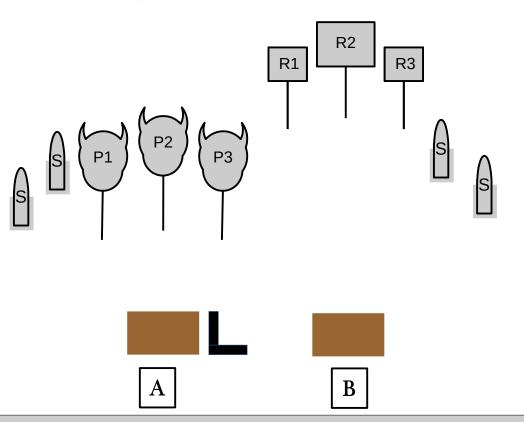
LINE: "Two helpings each."

AT THE BEEP: (Guns may be shot in ANY order.)

At "A" With Pistols: Starting on either end double tap nevada sweep the pistol targets.

At "B" With Rifle: Engage the rifle targets same instructions as pistols.

At "A or B" With Shotgun: Engage 2 knock-down targets from one position only.





10 RIFLE 10 PISTOL 4+ SHOTGUN



START: At any position, shotgun in hands.

Rifle staged on table at B.

Pistols holstered.

LINE: "Let's finish this I'm hungry."

AT THE BEEP: (Shooter must begin with shotgun, pistol and rifle any order.)

At "A and B" With Shotgun: Engage 2 knock-down targets from each position.

At "A" With Pistols: Engage the pistol targets 3 on each target (round count) for 9 rounds THEN place the 10th round on P2.

At "B" With Rifle: Engage the rifle targets same instructions as pistols.