

START: Standing at position A or B, hands on hat. Pistol loaded w/5 each and holstered. Rifle loaded w/10 staged at A. Shotgun staged at any position.

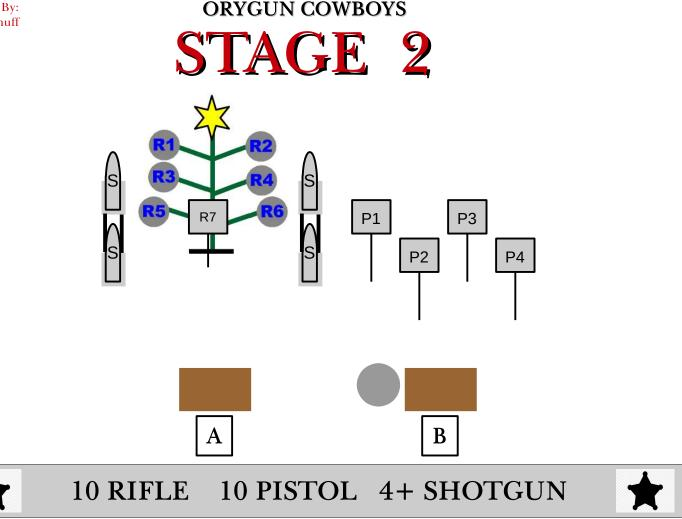
LINE: "Merry Christmas Gunfighters!"

AT THE BEEP: (Guns may be shot in ANY order)

At "A" with rifle: Hit R1-R6 once each, then place remaining rounds on the Gift Box R7. (after all 6 targets on the tree are hit, remaining shots on R7 are miss.)

At "A" with shotgun: Engage the 4 knock-downs.

At "B" with pistols: Engage pistol targets P1,P2,P3,P4 P1,P2,P3,P4 P1,P4.



START: Standing at position A or B, hands on firearm of choice. Pistol loaded w/5 each and holstered. Rifle loaded w/10 staged at A. Shotgun staged at A.

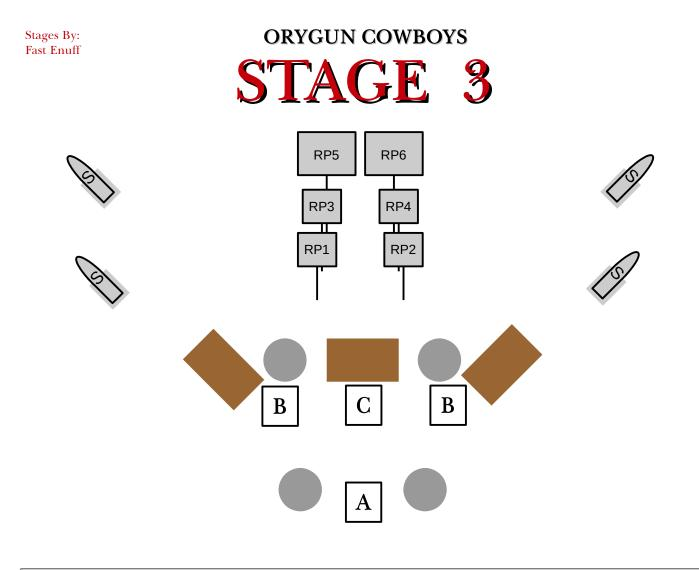
LINE: "It's the most wonderful time of the year!"

AT THE BEEP: (Guns may be shot in ANY order)

At "A" with rifle: With first 5 rounds double tap R7 (Gift Box) THEN engage the left 3 targets on the tree. Repeat instruction for second 5 rounds engaging the right side of the tree. May engage the left or right side of the tree first.

At "A" with shotgun: Engage the 4 knock-downs.

At "B" with pistols: Alternate between P2,P4 and P1,P3 for 10 rounds. May start on either pair.



10 RIFLE 10 PISTOL 4+ SHOTGUN



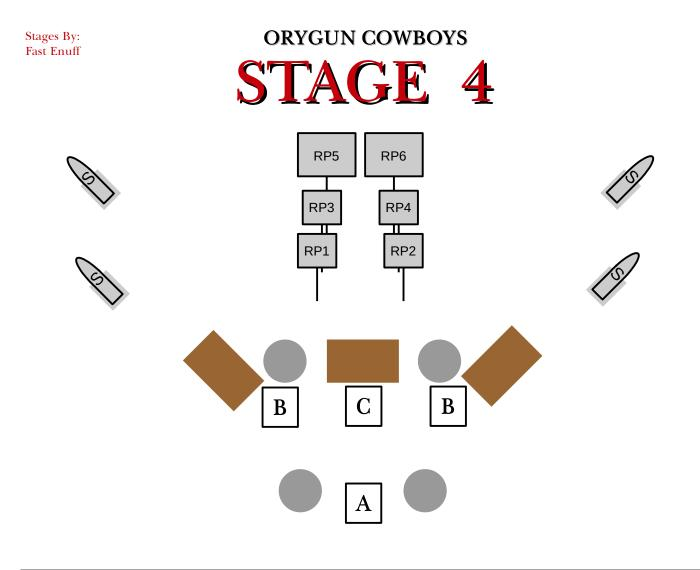
START: Standing at position A. Rifle loaded w/10 held in hands. Shotgun staged at position A. Pistols loaded w/5 rounds each and holstered.

LINE: " I'll be home for Christmas."

AT THE BEEP: (Rifle must be first, Shotgun or Pistols may be second.) At "A" with rifle: Engage RP targets front pair, middle pair, back pair, middle pair, front pair. May start on left or right target for each pair.

At "B" with shotgun: Engage 2 knock downs from each B position.

At "C" with pistols: Engage RP targets same instructions as rifle.



10 RIFLE 10 PISTOL 4+ SHOTGUN



START: Standing at position A. Rifle loaded w/10 held in hands. Shotgun staged at position A. Pistols loaded w/5 rounds each and holstered.

LINE: "Is that dinner I smell?"

AT THE BEEP: (Rifle must be first, Shotgun or Pistols may be second.) At "A" with rifle: Double tap RP1,RP2,RP3,RP4 in any order THEN place one round each on RP5 and RP6.

At "B" with shotgun: Engage 2 knock downs from each B position.

At "C" with pistols: Engage RP targets same instructions as rifle.