
## AEG

# PHOTOVOLTAIC MODULE AS-P725



#### COMPREHENSIVELY CERTIFIED

AEG solar modules and production facilities are compliant with the the latest standards to guarantee safety and reliability. Production facilities are certified according to ISO 9001, ISO 14001 and OHSAS 18001. AEG solar products are certified among others by:

#### YOUR ADVANTAGE AT A GLANCE

Premium solar panel with quality components High efficiency - up to 330 Wp Product certified IEC 61215, IEC 61730 10 years Product warranty 25 years linear Power warranty



#### More on: www.aeg-industrialsolar.de



### **PHOTOVOLTAIC MODULE AS-P725**


#### ELECTRICAL CHARACTERISTICS AT STC<sup>1</sup>

| Nominal Power (Pmax)                         | [Wp] | 310   | 315   | 320   | 325   | 330   |
|--|------|-------|-------|-------|-------|-------|
| Tolerance on Nominal Power Pmax <sup>2</sup> | [Wp] | -0/+5 | -0/+5 | -0/+5 | -0/+5 | -0/+5 |
| Maximum Power Voltage (Vmp)                  | [V]  | 36.6  | 36.8  | 37.0  | 37.2  | 37.4  |
| Maximum Power Current (Imp)                  | [A]  | 8.47  | 8.56  | 8.65  | 8.74  | 8.83  |
| Open Circuit Voltage (Voc)                   | [V]  | 45.1  | 45.3  | 45.5  | 45.7  | 45.8  |
| Short Circuit Current (Isc)                  | [A]  | 9.02  | 9.09  | 9.17  | 9.25  | 9.33  |
| Module Efficiency ( $\eta$ m)                |      | 16.0% | 16.2% | 16.5% | 16.7% | 17.0% |
| Maximum System Voltage                       | [V]  | 1000  | 1000  | 1000  | 1000  | 1000  |
| Series Fuse Maximum Rating                   | [A]  | 15    | 15    | 15    | 15    | 15    |

#### **TEMPERATURE CHARACTERISTICS**

NOCT4.Pmax Temp. Coefficient (γ)-0Voc Temp. Coefficient (β)-0Isc Temp.Coefficient (α)0Operating temperature-4

45°C ± 2°C -0.41 %/°C -0.31 %/°C 0.05%/°C -40°C to + 85°C



#### MECHANICAL CHARACTERISTICS

| Solar cells  | 72 (6 x 12) polycrystalline silicon, 156 x 156 mm (6") cells       |
|--------------|--|
| Front glass  | 4 mm (0.157") high-transparency AR coating glass                   |
| Backsheet    | White backsheet  |
| Encapsulant  | EVA (Ethylene-Vinyl Acetate)                                       |
| Frame        | Anodized aluminum alloy, silver                                    |
| Junction box | IP67 rated, 3 bypass diodes  |
| Cables       | UV resistant cable 1100 /1200 mm (43.3"/47.2"), sec.4.0 $\rm mm^2$ |
| Connectors   | MC4 compatible connectors  |
| Dimensions   | 1956 mm x 992 mm x 40 mm (77.01" x 39.06" x 1.57 ")                |
| Weight       | 26.5 kg (58.4 lbs)   |
| Maximum load | Wind: 2400 Pa / Snow: 5400 Pa                                      |

#### PACKING CONFIGURATION

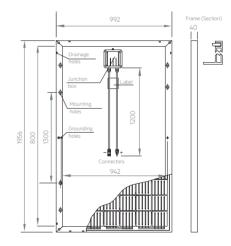
Packing configuration Loading Capacity

624 pcs / 40 ft HC

26 pcs / pallet

#### WARRANTIES

Product warranty Performance warranty 10 years 25 years, linear <sup>3</sup>



**AEG** 

Module dimensions in the technical picture are expressed in mm with tolerance ±2 mm (±0.079 ")

1 - Standard Test Conditions (STC): Irradiance 1000 W/m², Air Mass AM = 1.5, Cell Temperature 25°C); Power measurement uncertainty within ± 3%.

2 - AEG photovoltaic modules are classified according to a principle of positive power tolerance: the Power Output measured at STC of the delivered modules exceeds their assigned Nameplate Nominal Power at STC within a power tolerance range between -0 Wp and +5 Wp.

3 - No less than 97% of the minimum "Peak Power at STC"in the first year; power output decline no more than 0.7% per year thereafter)

© Solar Solutions GmbH. AEG is a registered trademark used under license from AB Electrolux (pub). Specifications in this datasheet are subject to change without notice. Code: AS-P725-06N1-4BB 310-320 version 2017081.EN

#### CONTACT US

Solar Solutions GmbH | Schneckenhofstrasse 19 | 60596 Frankfurt am Main | Germany Tel: +49 69 400 500 810 | Fax: +49 69 400 500 819 | Mail: info@aeg-industrialsolar.de www.aeg-industrialsolar.de