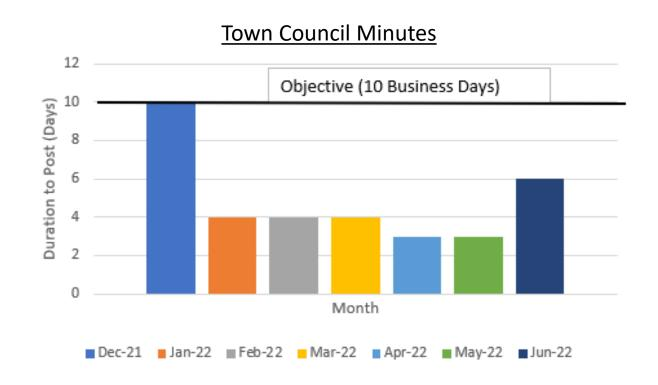
TOCL Department Metrics

July 2022

Clerk Treasurer

Meeting Minute Timeliness

- Process being measured:
 Preparation and posting of Town Council meeting minutes
- Performance Measurement (Metric): Time to post minutes after Council approval
- Performance Objective: Post on Town Web page within 10 days of Council approval

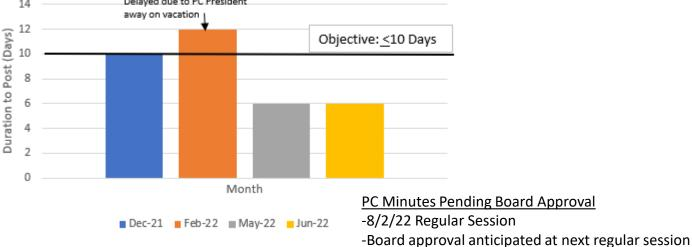


Clerk Treasurer Cont.

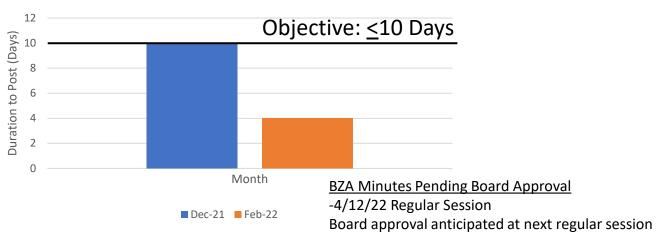
Meeting Minute Timeliness

- Process being measured:
 Preparation and posting of Plan Commission & BZA meeting minutes
- Performance Measurement (Metric): Time to post minutes after Board approval
- Performance Objective: Post on Town Web page within 10 days of Board approval





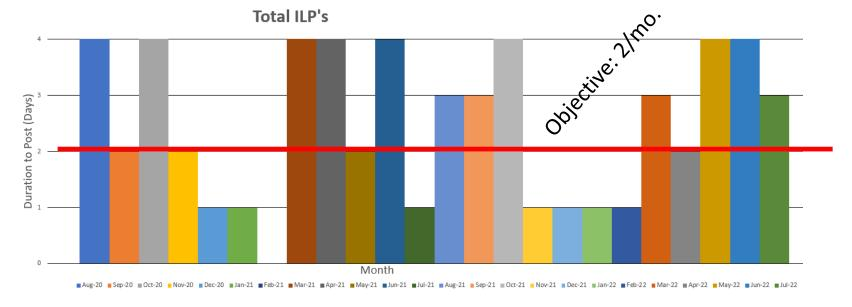
Time to Post BZA Meeting Minutes After Approval



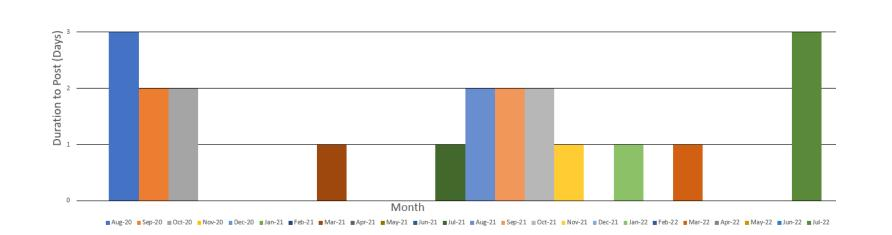
Zoning Administrator

Number of ILPs Submitted by Month

- Process being measured: ILP Applications
- Performance
 Measurement
 (Metric):
 Demand on
 Zoning
 Administration
 Office
- Performance Objective: 2 per month (TBR)





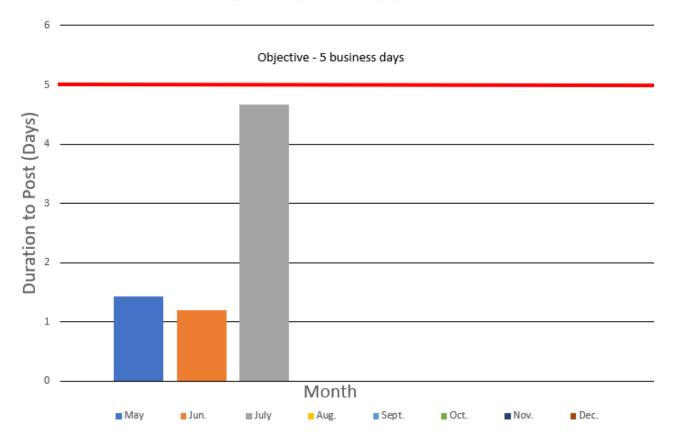


Zoning Administrator

ILP Approval Time (Avg)

- Process being measured: ILP compliance assessment
- Performance Measurement (Metric): Duration required for ILP approval once all required information is received
- Performance Objective: Complete compliance assessment within 5 days

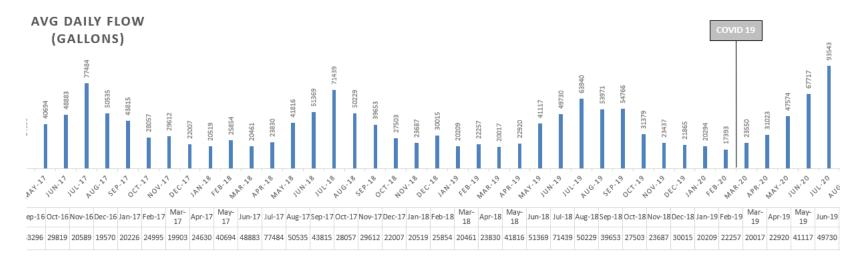
Average Days to Approve an ILP



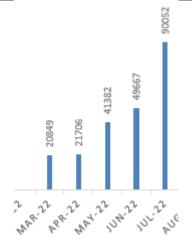
Street & Utility Superintendent

Sewer Flow Rate

- Process being measured: Lift Station Transfer Rate
- Performance
 Measurement (Metric):
 Average Sewage Transfer
 (Monthly, Peak & Yearly)
- Performance Objective:
 Measure of System
 Process Rate



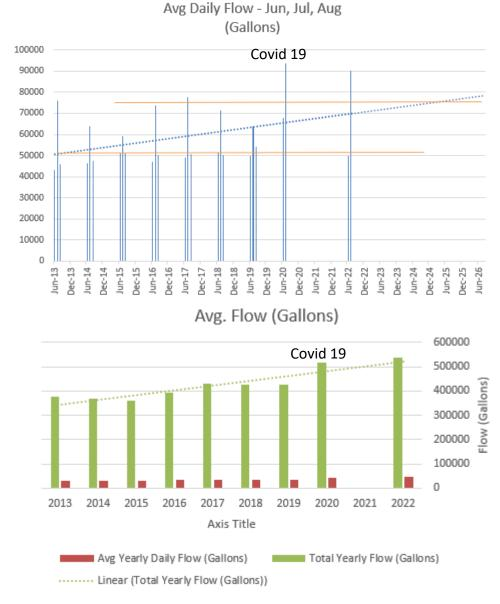
Resuming Metric Post Lift Station Upgrade



Street & Utility Superintendent Cont.

Sewer Flow Rate

- Process being measured: Lift Station Transfer Rate
- Performance
 Measurement (Metric):
 Average Sewage Transfer
 (Monthly, Peak & Yearly)
- Performance Objective:
 Measure of System
 Process Rate



Town Marshal

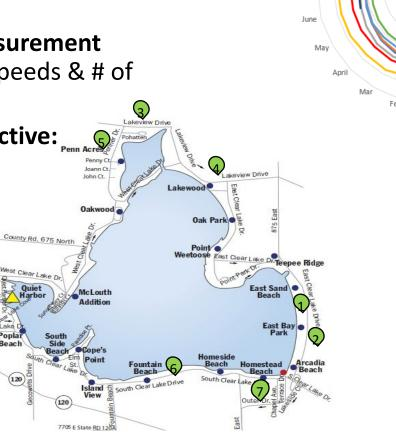
Road Congestion & Compliance to Speed Limit

 Process being measured: Enforcement of Vehicle Speeds Road Congestion

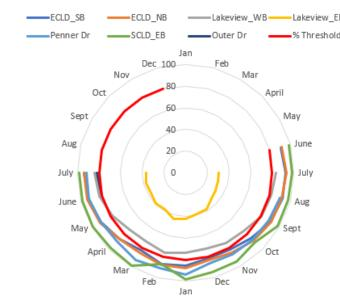
 Performance Measurement (Metric): Vehicle Speeds & # of Vehicles

• Performance Objective:

100% ≤ 25mph



<25 MPH by Location (%)</p>



of Vehicles by Month

Avg. Speed by Location (MPH)

Sept

Aug

July

