
# C Major scale

FINGERING CHART CHEAT SHEETS FOR BAND





# contents

#### PODIUM CHEAT SHEET

3 All instruments

#### STUDENT FINGERING CHARTS

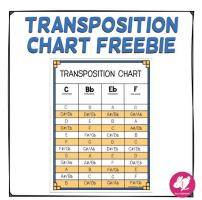
- 4 Trumpet
- 5 French Horn
- 6 Trombone
- 7 Baritone B.C.
- 8 Tuba
- 9 Flute
- 10 Oboe
- 11 Clarinet
- 12 Alto/Bari Sax
- 13 Tenor Sax
- 14 Bassoon

### IDEAS FOR WORKSHEETS

- Project the PDF onto a whiteboard and complete the lines 5, 6, and 7 in sectionals.
- Have students complete lines 5, 6, and 7 for a sub.
- After students play line 1, have them fold the top of the paper back and play line 2, which doesn't have fingerings or note names marked.
- If you don't want students to worry about the bottom of the paper, fold it back before photocopying.
- Allow students to look at the lines they need to for differentiation.

Tip: Print at "Full Scale" instead of fitting to page.

Thanks for purchasing this resource! If you find any errors, please email me at SillyOMusic@gmail.com and I will update the file ASAP. I know that elementary and middle school bands may use different octaves with their groups. Feel free to email if you would like to see an instrument play in a higher or lower octave.



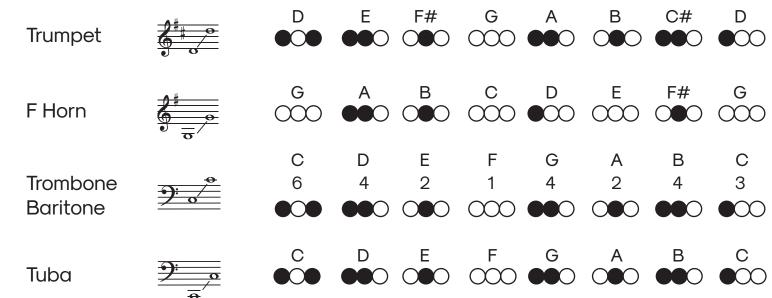





I know that your time as a teacher is valuable. Here are a few resources you may find useful.



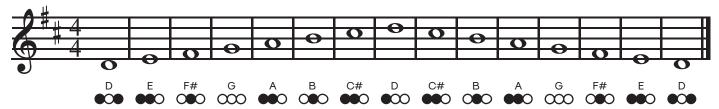
#### **BRASS**



#### WOODWINDS



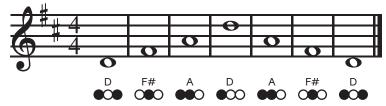
1. Scale with hints



2. Scale



3. Arpeggio with hints



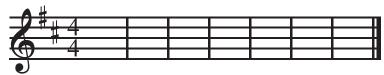
4. Arpeggio



5. Draw the notes of the scale.

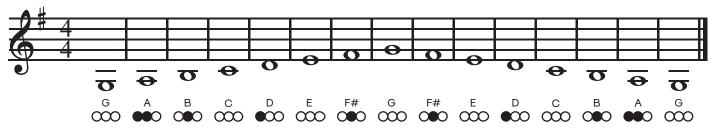


6. Draw the notes of the arpeggio.





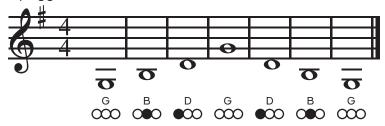
1. Scale with hints




2. Scale



3. Arpeggio with hints



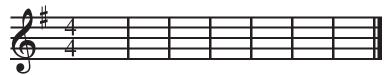
4. Arpeggio



5. Draw the notes of the scale.

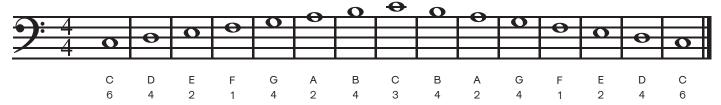


6. Draw the notes of the arpeggio.






1. Scale with hints



2. Scale




3. Arpeggio with hints




4. Arpeggio



5. Draw the notes of the scale.

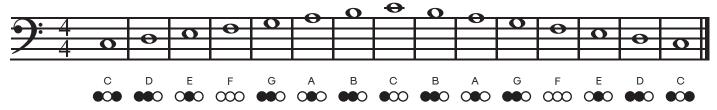


6. Draw the notes of the arpeggio.



• 1							
<b>)</b> • 4							
1							O
4							

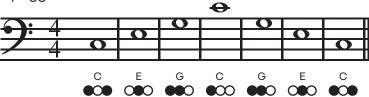
1. Scale with hints



2. Scale




3. Arpeggio with hints



4. Arpeggio



5. Draw the notes of the scale.

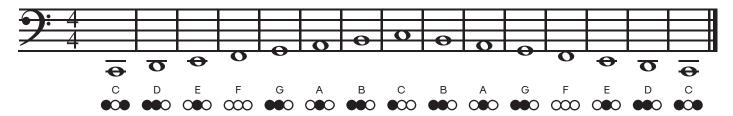


6. Draw the notes of the arpeggio.



• 1								
· 4	•							
1								
7	•							

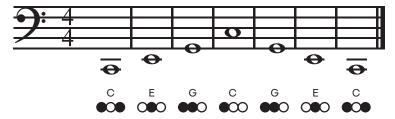
#### 1. Scale with hints



#### 2. Scale



#### 3. Arpeggio with hints



#### 4. Arpeggio




5. Draw the notes of the scale.




6. Draw the notes of the arpeggio.







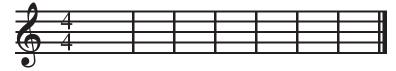




5. Draw the notes of the scale.

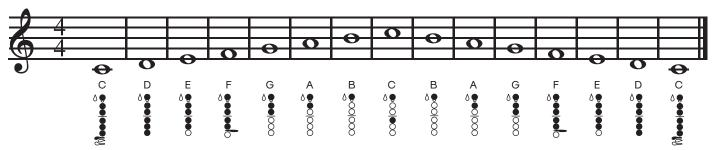


6. Draw the notes of the arpeggio.





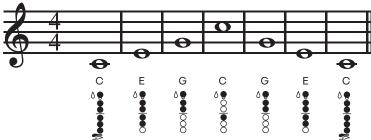
1. Scale with hints



2. Scale



3. Arpeggio with hints



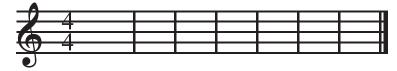
4. Arpeggio

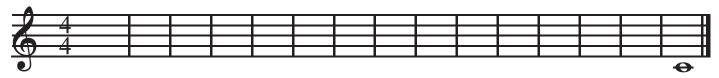


5. Draw the notes of the scale.

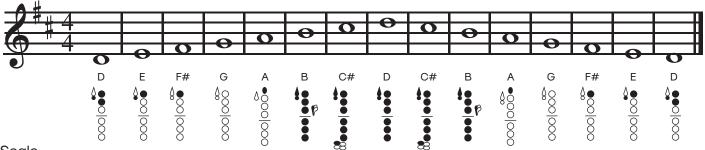


6. Draw the notes of the arpeggio.






1. Scale with hints



2. Scale



3. Arpeggio with hints



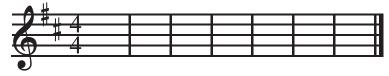
4. Arpeggio



5. Draw the notes of the scale.

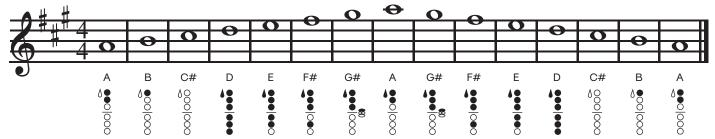


6. Draw the notes of the arpeggio.





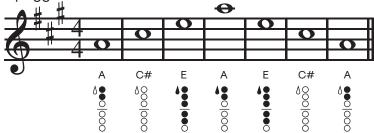
1. Scale with hints



2. Scale



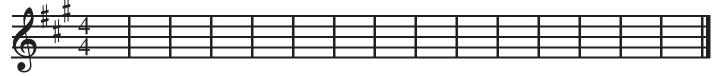
3. Arpeggio with hints



4. Arpeggio



5. Draw the notes of the scale.

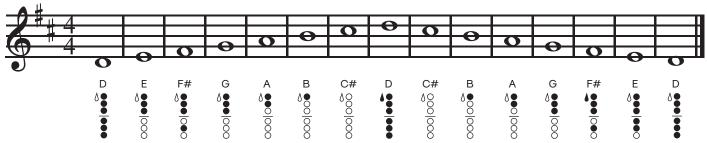


6. Draw the notes of the arpeggio.





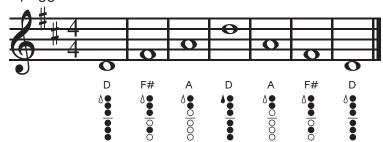
1. Scale with hints



2. Scale



3. Arpeggio with hints



4. Arpeggio



5. Draw the notes of the scale.



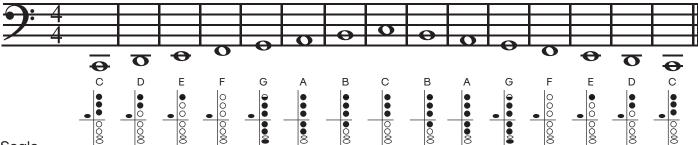
6. Draw the notes of the arpeggio.





#### 1. Scale with hints

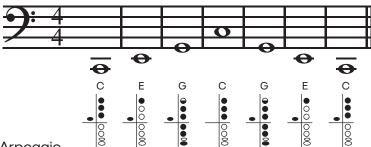
= whisper key



2. Scale




3. Arpeggio with hints




4. Arpeggio



5. Draw the notes of the scale.



6. Draw the notes of the arpeggio.





### **CLASSROOM FAVORITES**




### RECORDER MADE EASY

- -Recorder Cat streamlines every piece a seamless PowerPoint
- -Music is embedded into the slides
- -Printables for at-home practice
- -FUN! My kids loved trying to test out of each piece!



### **BEST SELLING GAME**

- -A musical way to play this favorite indoor recess game
- -Enough slides to play multiple rounds
- -Great reinforcment for many different concepts
- -Musical way to fill time or conclude your lessons



### **MUSIC COLORING**

- -Great for sub plans and centers
- -Use as a classroom reward
- -Great for early finishers
- -Looks great on bulletin boards



### **HOLIDAY PRINTABLES**

- -Perfect for Emergency Sub Plans
- -Worksheets, Games, Glyphs, and lots of COLORING!
- -Fun activities for every season
- -This bundle is always growing so check back before each holiday





## Terms of Use

The purchase or free download of this product entitles you to one, non-transferable, single-user license for personal and educational use. No part of this product may be resold or used to create other products.

All graphics and products are copyright of Jane Marsilio. If you have any concerns, requests, or suggestions, please email me. Thank you for using SillyOMusic!

SillyOMusic@gmail.com

Follow me for deals, freebies, and new products!











