Scout Real Estate Ltd

FOR LEASE

PROMINENT RETAIL
OPPORTUNITY IN
NORTHWEST COCHRANE









FEATURES

- HIGH VISIBILITY LOCATION ALONG HIGHWAY 1A
- AMPLE PARKING
- ADJACENT TO THE GROWING COMMUNITIES OF HERITAGE HILLS & HEARTLAND
- NEW CONSTRUCTION

SCOUT REAL ESTATE LTD.

SCOUTREALESTATE.CA

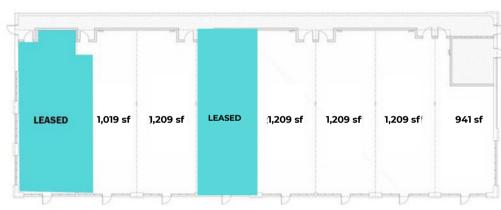
Lori Suba President & Broker 403-850-4248 Isuba@scoutrealestate.ca

Laurae Spindler Vice President & Associate 403-471-4871 Ispindler@scoutrealestate.ca The information is intended for informational purpose only and should not be relied upon by recipients hereof. Scout Real Estate Ltd. neither guarantees, warrants or assumes any responsibility or liability with respect to the accuracy, correctness, completeness, or suitability of, or decisions based upon or in connection with, the information. The Information may change and any property described herein may be withdrawn from the market at any time without notice or obligation of any kind on the part of Scout Real Estate Ltd.



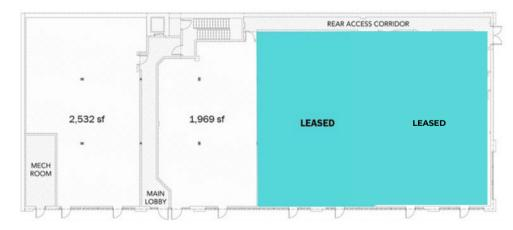
BUILDING 1
AVAILABLE SPACES

941 SF - 8,005 SF



BUILDING 2 AVAILABLE SPACES

1,971 SF - 2,532 SF



PROPERTY INFORMATION

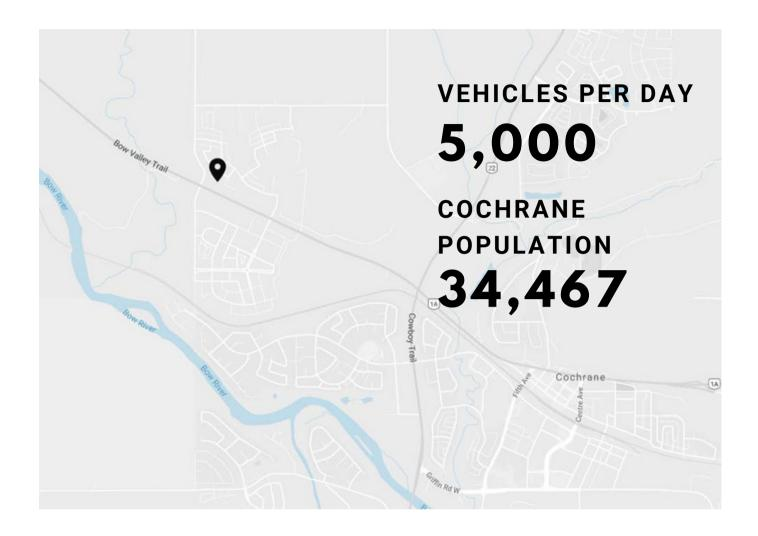
- AVAILABLE IMMEDIATELY
- LEASE TERM: 5-10 YEARS
- MARKET RENT WITH LEASE INCENTIVES
- ADDITIONAL RENT: \$7.59 PSF (2021 EST.)
- PROPERTY TAX: \$2.95 PSF (2021 EST.)
- PROMINENT FASCIA & PYLON SIGNAGE
- . ZONING: C (LOCAL COMMERCIAL DISTRICT

SCOUT REAL ESTATE LTD. SCOUTREALESTATE.CA

Lori Suba President & Broker 403-850-4248

lsuba@scoutrealestate.ca

Laurae Spindler Vice President & Associate 403-471-4871 Ispindler@scoutrealestate.ca The information is intended for informational purpose only and should not be relied upon by recipients hereof. Scout Real Estate Ltd. neither guarantees, warrants or assumes any responsibility or liability with respect to the accuracy, correctness, completeness, or suitability of, or decisions based upon or in connection with, the information. The Information may change and any property described herein may be withdrawn from the market at any time without notice or obligation of any kind on the part of Scout Real Estate Ltd.



DEMOGRAPHICS

- POPULATION: 22,929 WITHIN 5 KM RADIUS
- \$139,327 AVERAGE HOUSEHOLD INCOME
- 8,820 HOUSEHOLDS WITHIN 5 KM RADIUS
- MEDIAN AGE: 38.1

ABOUT MOUNTAIN RIDGE PLAZA

- LOCATED AT THE CORNER OF HORSE CREEK ROAD AND HIGHWAY 1A
- NEIGHBOURING TENANTS INCLUDE: CO-OP WINE & SPIRITS, ANYTIME FITNESS, DAYCARE

SCOUT REAL ESTATE LTD. SCOUTREALESTATE.CA

Lori Suba President & Broker 403-850-4248 Isuba@scoutrealestate.ca

Laurae Spindler Vice President & Associate 403-471-4871 Ispindler@scoutrealestate.ca