JEFFREY ALEXANDER® by Hardware Resources

■ L ■ M ■ N T S ® by Hardware Resources



JEFFREY ALEXANDER® by Hardware Resources

Maximized storage

Large cabinets with shelves and drawers fitted around plumbing provide ample storage in each vanity.

Solid furniture-style construction

High quality wood materials and furniture-style construction for a long-lasting vanity. All materials used in Jeffrey Alexander vanities meet the strict CARB2 certifications.

Full extension, soft-close slides

All Jeffrey Alexander vanities are equipped with full extension soft-close slides to maximize the usability of the drawer and minimize its sound.



Hardwood dovetail drawer boxes

9/16" thick solid hardwood material and dovetail joints make a box strong enough to hold any bathroom essential. Drawer box and slides have a 100 lb dynamic load rating.

Variety of styles & sizes

From 18" single to 60" double, there is an array of sizes and styles to fit any need.



Update Your Bath with a Stylish & Functional Vanity

Complete your bath with a furniture-style vanity—solid wood construction, ample storage, Soft-close drawers, and a trendy finish.

Solid countertop

Each countertop is solid granite, quartz, marble or porcelain. Granite and Quartz tops are 2.5 cm thick; Marble tops are 2 cm thick.





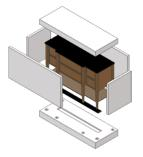
Options for tops

Most Jeffrey Alexander vanities are available with a top and bowl preassembled or without a top so that you can customize the look of the vanity.

Easy installation

All Jeffrey Alexander vanities come completely assembled. The back panel is precut for plumbing. For top and bowl preassembled models, installation is as easy as removing the box, placing the vanity and hooking up plumbing.





Upgraded packaging

Extra padding helps protect against damage in shipment.



Rich finishes

Multi-layer hand finishing process. Finish swatch kits are available from your sales representative.



Limited Lifetime Warranty

Lifetime warranty for defects in materials and craftsmanship for the original purchaser.

JEFFREY ALEXANDER®

by Hardware Resources

NEW Savino

Available in White & Grey finishes



VN-SAV-24-GR-EC



VN-SAV-24-WH-WB 24" White



VN-SAV-30-GR-EC 30" Grey



VN-SAV-30-WH-WB



VN-SAV-36-GR-EC 36" Grev



VN-SAV-36-WH-WB 36" White



VN-SAV-48-GR-EC



VN-SAV-48-WH-WB



VN-SAV-60-GR-EC 60" Double Grey



VN-SAV-60-WH-WB 60" Double White

NEW Wavecrest

Available in White & Grey finishes



VN-WAV-24-GR-EC 24" Grey



VN-WAV-24-WH-WB



VN-WAV-30-GR-EC 30" Grey



VN-WAV-30-WH-WB



VN-WAV-36-GR-EC 36" Grey



VN-WAV-36-WH-WB 36" White



VN-WAV-48-GR-EC 48" Grey



VN-WAV-48-WH-WB 48" White



VN-WAV-60-GR-EC 60" Double Grev



VN-WAV-60-WH-WB 60" Double White

JEFFREY ALEXANDER® by Hardware Resources

NEW Costrel

Available in High-Gloss White & High-Gloss Grey finishes



JEFFREY ALEXANDER®

by Hardware Resources

Chatham Shaker

Available in Chocolate, Grey, White & NEW Hale Blue finishes



VANO90-24-T



VAN102-24-T 24" Grey



VAN105-24-T 24" White



VN-CHA-24-BL-WC NEW 24" Hale Blue



VAN090-30-T 30" Chocolate



VAN102-30-T 30" Grev



VAN105-30-T 30" White



VN-CHA-30-BL-WC



VAN090-36-T 36" Chocolate



VAN102-36-T 36" Grey



VAN105-36-T 36" White



VN-CHA-36-BL-WC



48" Chocolate



VAN102-48-T 48" Grey



VAN105-48-T 48" White



NEW 48" Hale Blue



VAN090-60-T 60" Chocolate



VAN102-60-T 60" Grey



VAN105-60-T 60" Grey



VAN090D-60-T 60" Double Chocolate



VAN102D-60-T 60" Double Grey



VAN105D-60-T 60" Double White

JEFFREY ALEXANDER®

by Hardware Resources

Cade Contempo

Available in Chocolate, Grey, White and NEW Hale Blue finishes



NEW VAN104-18 18" White



VAN101-24-T 24" Black



VAN104-24-T 24" White



VAN100-24-T 24" Grey



VAN101-30-T 30" Black



VAN104-30-T 30" White



VAN100-30-T 30" Grey



VAN101-36-T

VAN100-18

18" Grev



VAN104-36-T 36" White



VAN100-36-T 36" Grev



VN-CAD-36-BL-WC NEW 36" Hale Blue



VAN101-48-T 48" Black



VAN104-48-T 48" White



36" Black

VAN100-48-T 48" Grey



VN-CAD-48-BL-WC



VAN101D-60-T 60" Double Black



VAN104D-60-T 60" Double White



VAN100D-60-T 60" Double Grey

Astoria Modern

Available in Cream White, Espresso and Grey finishes



VAN091-24-T 24" Cream White



VAN092-24-T 24" Espresso



VAN103-24-T 24" Grey



VAN091-30-T 30" Cream White



VAN092-30-T 30" Espresso



VAN103-30-T 30" Grey



VAN091-36-T 36" Cream White



VAN092-36-T 36" Espresso



VAN103-36-T 36" Grev



VAN091-48-T 48" Cream White



VAN092-48-T 48" Espresso



VAN103-48-T 48" Grey



Top & Finish Options









SAVINO



Savino provides a fresh twist on the classic Shaker style and includes innovative features to enhance the beauty of this vanity.

- Available in 24", 30", 36", 48" & 60" double sizes
- Large open cabinet with adjustable shelf and bottom rollout drawer
- Tipout storage with removable stainless steel tray under sink
- Integrated Soft-close concealed hinges on cabinets
- Larger units have drawers with full extension Soft-close undermount slides



8" widespread 3-hole pattern (faucet not included)



Bowl Shape: Rectangular All units available with or without top. 4" tall backsplash included with tops.



Satin Nickel or Matte Black finishes. Coordinating pieces in Jeffrey Alexander Annadale Collection.



24" vanity

with top & bowl preinstalled

Finishes Available: White, Grey

Top Options:

Carrara-look Engineered Marble White & Black Engineered Marble No Top*



30" vanity

with top & bowl preinstalled

Finishes Available: White, Grey

Top Options:

Carrara-look Engineered Marble White & Black Engineered Marble No Top*



36" vanity with top & bowl preinstalled

Finishes Available: White, Grey

Top Options:

Carrara-look Engineered Marble White & Black Engineered Marble No Top*



48" vanity

with top & bowl preinstalled

Finishes Available: White, Grey

Top Options:

Carrara-look Engineered Marble White & Black Engineered Marble No Top*



60" double bowl vanity

with top & bowl preinstalled

Finishes Available: White, Grey

Top Options:

No Top*

Carrara-look Engineered Marble White & Black Engineered Marble

More Information located in the back of this catalog on pages 36 – 37.

*See page 3 for an example of no top option.



Top & Finish Options









WAVECREST



Crisp, clean edges and a slatted bottom shelf evoke a feeling of stepping out into the calm of the seaside.

- Available in 24", 30", 36", 48" & 60" double sizes
- · Large open bottom shelf
- Tipout storage with removable stainless steel tray under sink
- Fully functional lower drawers with full extension Soft-close undermoint slides



8" widespread 3-hole pattern (faucet not included)



Bowl Shape: Rectangular All units available with or without top. 4" tall backsplash included with tops.



Satin Nickel or Matte Black finishes. Coordinating pieces in Jeffrey Alexander Key West Collection.



24" vanity

with top & bowl preinstalled

Finishes Available: White, Grey

Top Options:

Carrara-look Engineered Marble White & Black Engineered Marble No Top*



30" vanity

with top & bowl preinstalled

Finishes Available: White, Grey

Top Options:

Carrara-look Engineered Marble White & Black Engineered Marble No Top*



36" vanity with top & bowl preinstalled

with top & down preinstalle

Finishes Available: White, Grey

Top Options:

Carrara-look Engineered Marble White & Black Engineered Marble No Top*



48" vanity

with top & bowl preinstalled

Finishes Available: White, Grey

Top Options:

Carrara-look Engineered Marble White & Black Engineered Marble No Top*



60" double bowl vanity

with top & bowl preinstalled

Finishes Available:

White, Grey

Top Options:

Carrara-look
Engineered Marble
White & Black
Engineered Marble

No Top*

More Information located in the back

of this catalog on pages 36 - 37.

*See page 3 for an example of no top option.



Due to changes in market trends, we are updating our product line selection in 2019/2020. Please call for availability.



Top & Finish Options



COSTREL



This modern vanity design echoes European trends with sleek lines, slab front drawers, and high gloss finishes.

- Available in 24", 30", 36", 48" & 60" double sizes
- Wall-mounted floating design
- High-gloss finishes and sleek lines for European feel
- Fully functional drawers with full extension Soft-close undermount slides
- 48" and 60" units feature interior pullout top drawers fitted around plumbing



Single faucet hole design (faucet not included)



All units feature a White Acrylic Resin Vessel bowl.



N/A



24" vanity

with vessel top preinstalled

Finishes Available: High-gloss White, High-gloss Grey

Top:

White Acrylic Resin



30" vanity

with vessel top preinstalled

Finishes Available: High-gloss White, High-gloss Grey

Tons

White Acrylic Resin



36" vanity

with vessel top preinstalled

Finishes Available: High-gloss White, High-gloss Grey

Top:

White Acrylic Resin



48" vanity

with top & bowl preinstalled

Finishes Available: High-gloss White, High-gloss Grey

_

White Acrylic Resin



60" double bowl vanity

with top & bowl preinstalled

Finishes Available:

High-gloss White, High-gloss Grey

Top:

White Acrylic Resin

More Information located in the back of this catalog on pages 36 – 37.





Top & Finish Options









CHATHAM SHAKER

- Available in 24", 30", 36", 48", and 60" single and double sizes
- Fully functional top drawer fitted around plumbing
- Solid wood dovetail drawer box
- Full extension Soft-close drawer slides
- · Large open cabinet with adjustable shelf
- Integrated Soft-close hinges

More Information located in the back of this catalog on pages 36 – 37.



8" widespread 3-hole pattern (faucet not included)



Bowl Shape: Oval Most units available with or without top. 4" tall backsplash included with tops.



Satin Nickel finish. Coordinating pieces in Jeffrey Alexander Bremen 1 Collection.









White

Grey

Chocolate

NEW Hale Blue**



24" vanity

with top & bowl preinstalled

Finishes Available: White, Grey, Chocolate & NEW Hale Blue**

Top Options: Carrara Marble

Emperador Light Quartz No Top



30" vanity

with top & bowl preinstalled

Finishes Available:
White, Grey, Chocolate
& NEW Hale Blue**

Top Options: Carrara Marble Emperador Light Quartz No Top



36" vanity

with top & bowl preinstalled

Finishes Available:
White, Grey, Chocolate
& NEW Hale Blue**

Top Options: Carrara Marble

> Emperador Light Quartz No Top



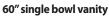
48" vanity

with top & bowl preinstalled

Finishes Available: White, Grey, Chocolate & NEW Hale Blue**

Top Options: Carrara Marble Emperador Light Quartz

No Top



with top & bowl preinstalled



Finishes Available:

White, Grey & Chocolate

Top Options: Carrara Marble Emperador Light Quartz No Top

60" double bowl vanity

with top & bowl preinstalled



Finishes Available:

White, Grey & Chocolate

Top Options: Carrara Marble

Emperador Light Quartz No Top

*See page 3 for an example of no top option.

**Only available with Carrara Marble top



Due to changes in market trends, we are updating our product line selection in 2019/2020. Please call for availability.



Top & Finish Options









Units without tops are available in all sizes except 18".*

CADE CONTEMPO

- Available in 18", 24", 30", 36", 48" and 60" double sizes
- · Large open cabinet(s) with adjustable shelf
- · Integrated Soft-close concealed hinges
- Fully functional drawers with full extension Softclose slides

-1

8" widespread 3-hole pattern (faucet not included)



Bowl Shape: Rectangle Most units available with or without top. 4" tall backsplash included with tops.



Polished Chrome finish. Coordinating pieces in Elements Stanton Collection.



White

Grey





Hale Blue**

More Information located in the back of this catalog on pages 36 – 37.



18" vanity

with vessel top preinstalled

Finishes Available: White, Grey

Top:

Porcelain Vessel



24" vanity

with top & bowl preinstalled

Finishes Available: White, Grey & Black

Top Options: Carrara Marble No Top*



30" vanity

with top & bowl preinstalled

Finishes Available: White, Grey & Black

Top Options: Carrara Marble No Top*



36" vanity

with top & bowl preinstalled

Finishes Available: White, Grey, Black & NEW Hale Blue**

Top Options: Carrara Marble No Top*



48" vanity

with top & bowl preinstalled

Finishes Available: White, Grey, Black & NEW Hale Blue**

Top Options: Carrara Marble

No Top*



60" double bowl vanity

with top & bowl preinstalled

Finishes Available: White, Grey & Black

Top Options: Carrara Marble No Top*



Top & Finish Options







ASTORIA MODERN

This solid wood vanity features clean lines with a stepped door profile for a modern look.

- Available in 24", 30", 36" & 48" sizes
- · Large open cabinet with adjustable shelf
- 30" unit has fully functional drawers fitted around plumbing
- Open shelf storage on 30", 36" & 48" units
- Integrated Soft-close hinges
- Full extension Soft-close drawer slides

More Information located in the back of this catalog on pages 36 – 37.



8" widespread 3-hole pattern (faucet not included)



Bowl Shape: Oval All units available with or without top. 4" tall backsplash included with tops.



Satin Nickel finish. Coordinating pieces in Elements Geneva Collection.







Cream White

Grey

Espresso



24" vanity

with top & bowl preinstalled

Finishes Available:

Cream White, Grey, & Espresso

Top Options: Carrara Marble Emperador

Light Quartz No Top*



30" vanity

with top & bowl preinstalled

Finishes Available:

Cream White, Grey, & Espresso

Top Options:

Carrara Marble Emperador Light Quartz No Top*



36" vanity

with top & bowl preinstalled

Finishes Available:

Cream White, Grey, & Espresso

Top Options:

Carrara Marble Emperador Light Quartz No Top*



48" vanity

with top & bowl preinstalled

Finishes Available:

Cream White, Grey, & Espresso

Top Options:

Carrara Marble Emperador Light Quartz No Top*

*See page 3 for an example of no top option.



■ L ■ M ■ N T S ® by Hardware Resources

Generous storage

Large open cabinets and drawers fitted around plumbing provide ample storage in each vanity. Models 48" and larger offer additional drawer storage.



Full extension slides

All Elements vanities are equipped with full extension slides to maximize the usability of the drawer.

Solid furniture-style construction

High quality MDF wood materials and furniture-style construction provide a long lasting furniture vanity.

High quality MDF wood

MDF provides a strong yet flexible wood material that looks beautiful painted or stained, while being more economical to produce. All materials used in Elements vanities meet strict CARB2 certifications.

Designed for 8" widespread faucet

Each countertop is precut for use with an 8" widespread faucet.



Solid countertop

Each countertop is solid granite, marble or porcelain. No composite or fillers are used.

Options for tops

The most popular Elements styles are also available without a top so that you can customize the look of the vanity.







Variety of styles & sizes

From 24" single to 60" double, there is an array of sizes and styles to fit any need.

Update Your Bath with a Stylish & Functional Vanity

Complete your bath with a furniture-style vanity—solid MDF construction, generous storage, and trendy finishes



Easy installation

Most Elements vanities come completely assembled with the top and bowl preinstalled and the holes for plumbing precut in the back panel. Installation is as easy as removing the box, placing the vanity and hooking up plumbing.



Limited Lifetime Warranty

Lifetime warranty for defects in materials and craftsmanship for the original purchaser.

Finishes created by hand

Wood grain, highlights and shading are all created by hand in the multi-layer finishing process. Finishes are designed to coordinate with multiple design schemes. Finish swatch kits are available from your sales representative.

What is MDF?

MDF is an engineered lumber combining wax, resin and wood fibers. The wax provides moisture resistance, while the resin keeps the mixture uniformly dense. This mixture is then pressed in a machine using high-heat and high-pressure to harden and cut into perfectly flat, knot-free sheets.

- Since the wood fibers are broken up into such small parts, they no longer expand and contract like solid wood or particleboard and MDF tends not to split
- to split

 MDF is much denser than particleboard and therefore is a stronger material and is commonly used as a
- replacement for plywood
- · MDF is commonly used in decorative mouldings, doors, furniture and as a component of kitchen cabinets
- Much of MDF comes from recycled content making it more friendly to the environment

What is special about the MDF used in Elements Vanities?

- MDF meets strict California CARB 2 requirements
- MDF is sealed to protect against moisture damage
- · The finish is applied in multiple layers to add extra protection against moisture damage

So, what does this mean to you?

It means the Elements vanity you purchase is not only beautiful, but is also made of a strong, durable, sealed material that will last for years.

■ L ■ M ■ N T S ® by Hardware Resources

NEW Addington

Available in White & Grey finishes













VN-ADD-24-GR-EC 24" Grey

VN-ADD-24-WH-WB 24" White

VN-ADD-30-GR-EC 30" Grey

VN-ADD-30-WH-WB 30" White

VN-ADD-36-GR-EC 30" Grey

VN-ADD-36-WH-WB 30" White







2-2012-2-014

VN-ADD-48-GR-EC 48" Grey

VN-ADD-48-WH-WB 48" White

60"Double Grey

VN-ADD-60-WH-WB 60" Double White

Adler

Available in White, Grey, Black & NEW Hale Blue finishes















VANO36-T 31" Black

VANO36-T-MW 31" Black

VANO66-T 31" White

VAN066-T-MW 31" White

VAN088-T-MW 31" Grey

VN-ADL-30-BL-WC NEW 31" Hale Blue

VN-ADL-36-WH-BG NEW 36" White



VN-ADL-36-GR-WC
NEW 36" Grey



VN-ADL-36-WH-WC NEW 36" White



VN-ADL-36-BL-WC NEW 36" Hale Blue



VAN036-48-T 48" Black



VAN036-48-T-MW 48" Black



VAN066-48-T 48" White



VAN066-48-T-MW 48" White



VAN088-48-T-MW 48" Grey



VN-ADL-48-BL-WC NEW 48" Hale Blue



VANO36D-60-T 60" Double Black



VAN036D-60-T-MW 60" Double Black



VAN066D-60-T 60" Double White



VAN066D-60-T-MW 60" Double White



VAN088D-60-T-MW 60" Double Grey

by Hardware Resources

Douglas

Available in White, Grey, Black & NEW Hale Blue finishes



BRE









NEW 30" Hale Blue



VAN057-48-T-MW 48" Black

VAN057-T-MW 24" Black

THE

VAN094-T-MW 24" White

VN-DOU-24-BL-WC NEW 24" Hale Blue

TINE

VAN057-30-T-MW 30" Black



VVII. Thi

VAN094-48-T-MW 48" White

VN-DOU-48-BL-WC

NFW 48" Hale Blue

VAN057D-60-T-MW

60" Black

VAN094D-60-T-MW 60" White

Jensen

Available in White, Grey, Black & NEW Hale Blue finishes R.B.







VAN049-T-MW 28" Black

VAN059-T-MW 28" White

VAN089-T-MW 28" Grev

VN-JEN-30-BL-WC NEW 28" Hale Blue

Clairemont

Available in Nutmeg finish





VAN062-T VAN062-T-MC 30-1/2" Nutmeg 30-1/2" Nutmeg



VAN062-48-T 48-1/2" Nutmea

VAN062-48-T-MC 48-1/2" Nutmeg

71

76



VAN062D-60-T VAN062D-60-T-MC 60-7/8" Nutmea 60-7/8" Nutmeg

Compton

Available in Walnut & White finishes









VAN029-T 32" Walnut

VAN029-T-MC 32" Walnut

VAN106-T-MW 32" White

rath:

VAN029-48-T 48" Walnut







VAN029-48-T-MC 48" Walnut

VAN106-48-T-MW 48" White

VAN029D-60-T 60-1/2" Walnut



VAN029D-60-T-MC 60-1/2" Walnut

VAN106D-60-T-MW 60-1/2" White

23



Top & Finish Options









ADDINGTON



Its simple and clean lines with tapered feet display the classy Shaker style trend with grace and sophistication.

- Available in 24", 30", 36", 48" and 60" double sizes
- Full sized bottom drawers with Soft-close slides and an expansive cabinet
- 48" and 60" units have additional drawers and storage space



8" widespread 3-hole pattern (faucet not included)



Bowl Shape: Rectangular All units available with or without top. 4" tall backsplash included with tops.



Satin Nickel or Matte Black finishes.
Coordinating pieces in Jeffrey Alexander
Roman Collection.



24" vanity

with top & bowl preinstalled

Finishes Available: White, Grey

Top Options:

Carrara-look Engineered Marble White & Black Engineered Marble No Top*



30" vanity

with top & bowl preinstalled

Finishes Available: White, Grey

Top Options:

Carrara-look Engineered Marble White & Black Engineered Marble No Top*



36" vanity

with top & bowl preinstalled

Finishes Available: White, Grey

Top Options:

Carrara-look
Engineered Marble
White & Black
Engineered Marble
No Top*



48" vanity

with top & bowl preinstalled

Finishes Available:

White, Grey

Top Options:

Carrara-look Engineered Marble White & Black Engineered Marble No Top*



60" double bowl vanity

with top & bowl preinstalled

Finishes Available:

White, Grey

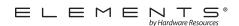
Top Options:

Carrara-look Engineered Marble White & Black Engineered Marble

No Top*

More Information located in the back of this catalog on pages 38 – 39.

*See page 3 for an example of no top option.





Top & Finish Options













ADLER

This contemporary vanity with clean lines and an open bottom shelf is available in Black, White, Grey or **NEW** Hale Blue.

- Clean shaker design
- 31", 36" and 60" double units have fully functional drawers fitted around plumbing
- 48" units have large open cabinets for ample storage
- Open bottom shelf for additional storage

More Information located in the back of this catalog on pages 38 – 39.



8" widespread 3-hole pattern (faucet not included)



Bowl Shape: Oval

Most units available with or without top. 4" tall backsplash included with tops.



Satin Nickel finish. Coordinating pieces in Jeffrey Alexander Modena Collection.







Black



Hale Blue**



31" vanity

with top & bowl preinstalled

Finishes Available:

White, Grey, Black & **NEW** Hale Blue**

Top Options: Black Granite

Carrara Marble
No Top*



NEW 36" vanity

with top & bowl preinstalled

Finishes Available:

White, Grey & **NEW** Hale Blue**

Top Options:

Black Granite
Carrara Marble
No Top*



48" vanity

with top & bowl preinstalled

Finishes Available: White, Grey, Black & **NEW** Hale Blue**

Top Options: Black Granite

Black Granite
Carrara Marble
No Top*



60" vanity

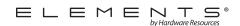
with top & bowl preinstalled

Finishes Available: White, Grey & Black

Top Options:

Black Granite Carrara Marble No Top*

*See page 3 for an example of no top option. **Only available with Carrara Marble top





Top & Finish Options







DOUGLAS

Clean lines with faceted details and tapered feet lend this vanity family a modern feel.

- Available in 24", 30", 48" and 60" double sizes
- · Faceted details and fluted moulding
- Large open cabinet for ample storage
- Fully functional banks of drawers on larger units

More Information located in the back of this catalog on pages 38 – 39.



8" widespread 3-hole pattern (faucet not included)



Bowl Shape: Oval Most units available with or without top. 4" tall backsplash included with tops.



Satin Nickel finish.







vviiite

Black

NEW Hale Blue**



24" vanity

with top & bowl preinstalled

Finishes Available:
White, Black
& NEW Hale Blue**

Top Options:

Carrara Marble No Top



30" vanity

with top & bowl preinstalled

Finishes Available:

White, Black & **NEW** Hale Blue**

Top Options:

Carrara Marble No Top



48" vanity

with top & bowl preinstalled

Finishes Available: White, Black & **NEW** Hale Blue**

Top Options:

Carrara Marble
No Top



60" double bowl vanity

with top & bowl preinstalled

Finishes Available: White, Grey & Black

Top Options:

Carrara Marble

*See page 3 for an example of no top option.

**Only available with Carrara Marble top





Top & Finish Options









JENSEN

Elegant tapered legs give this 28" wide clean-lined vanity a classy sophisticated style.

- Available in one 28" size
- Clean lines and tapered legs
- Large open cabinet for ample storage

More Information located in the back of this catalog on pages 38 - 39.



8" widespread 3-hole pattern (faucet not included)



Bowl Shape: Oval All units available with tops. 4" tall backsplash included with tops.



Satin Nickel finish. Coordinating pieces in Elements Geneva Collection.









White

Grey

Hale Blue



28" vanity

with top & bowl preinstalled

Finishes Available:

White, Grey, Black & **NEW** Hale Blue

Top Options:

Carrara Marble



VAN059-T-MW







Top & Finish Options







CLAIREMONT

Carved floral onlays and French scrolled legs add sophistication to this traditional vanity.

- Available in 30-1/2", 50-1/4" and 60-7/8" double sizes
- · Carved floral details and French feet
- Large open cabinet for ample storage

More Information located in the back of this catalog on pages 38 – 39.



8" widespread 3-hole pattern (faucet not included)



Bowl Shape: Oval All units available with tops. 4" tall backsplash included with tops.



Antique Brass finish.





30-1/2" vanity

with top & bowl preinstalled

Finishes Available:

Top Options:

Black Granite Cream Marble

No Top*





48-1/2" vanity

with top & bowl preinstalled

Finishes Available:

Nutmeg

Top Options:

Black Granite

Cream Marble

No Top*





60-7/8" double bowl vanity

with top & bowl preinstalled

Finishes Available: Nutmeg

Top Options:

Black Granite

Cream Marble

No Top*

*See page 3 for an example of no top option.





Top & Finish Options











COMPTON

Simple beadboard doors and curved shape accent this traditional cottage vanity.

- Available in 32", 48" and 60-1/2" double sizes
- Cottage beadboard doors
- Large open cabinet with pullout drawer fitted around plumbing

More Information located in the back of this catalog on pages 38 – 39.



8" widespread 3-hole pattern (faucet not included)



Bowl Shape: Oval

White units available with top and bowl preinstalled only. Walnut units available with or without top. 4" tall backsplash included.



Antique Brass finish on Walnut. Satin Nickel finish on White. Coordinating pieces in Jeffrey Alexander Bremen 2 Collection.





32" vanity

with top & bowl preinstalled

Finishes Available:

White, Walnut

Top Options:

Black Granite Cream Marble

No Top (Walnut Only)*





48" vanity

with top & bowl preinstalled

Finishes Available:

White, Walnut

Top Options:

Black Granite

Cream Marble

No Top (Walnut Only)*





60-1/2" double bowl vanity

with top & bowl preinstalled

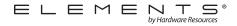
Finishes Available: White, Walnut

Top Options:

Black Granite Cream Marble

No Top (Walnut Only)*

*See page 3 for an example of no top option.



Reference Chart



| ┙ | Finish | Top Material | SKU (Top) | Dimensions | SKU (No Top) | Dimensions |
|------------|------------------|---------------------------------|---------------------------------------|--|------------------------|------------------------------|
| | Grey | Carrara-look Engineered Marble | VN-SAV-24-GR-EC | 24" x 22" x 36" | VN-SAV-24-GR-NT | 23" x 21-1/2" x 35" |
| | Grey | Carrara-look Engineered Marble | VN-SAV-30-GR-EC | 30" x 22" x 36" | VN-SAV-30-GR-NT | 29" x 21-1/2" x 35" |
| o l | Grey | Carrara-look Engineered Marble | VN-SAV-36-GR-EC | 36" x 22" x 36" | VN-SAV-36-GR-NT | 35" x 21-1/2" x 35" |
| 림 | Grey | Carrara-look Engineered Marble | VN-SAV-48-GR-EC | 48" x 22" x 36" | VN-SAV-48-GR-NT | 47" x 21-1/2" x 35" |
| SAVINO | Grey | Carrara-look Engineered Marble | VN-SAV-60-GR-EC | 60" x 22" x 36" (2 bowls) | VN-SAV-60-GR-NT | 59" x 21-1/2" x 35" |
| ۱۸ | White | White & Black Engineered Marble | VN-SAV-24-WH-WB | 24" x 22" x 36" | VN-SAV-24-WH-NT | 23" x 21-1/2" x 35" |
| 3 | White | White & Black Engineered Marble | VN-SAV-30-WH-WB | 30" x 22" x 36" | VN-SAV-30-WH-NT | 29" x 21-1/2" x 35" |
| Ž | White | White & Black Engineered Marble | VN-SAV-36-WH-WB | 36" x 22" x 36" | VN-SAV-36-WH-NT | 35" x 21-1/2" x 35" |
| | White | White & Black Engineered Marble | VN-SAV-48-WH-WB | 48" x 22" x 36" | VN-SAV-48-WH-NT | 47" x 21-1/2" x 35" |
| | White | White & Black Engineered Marble | VN-SAV-60-WH-WB | 60" x 22" x 36" (2 bowls) | VN-SAV-60-WH-NT | 59" x 21-1/2" x 35" |
| | Grey | Carrara-look Engineered Marble | VN-WAV-24-GR-EC | 24" x 22" x 36" | VN-WAV-24-GR-NT | 23" x 21-1/2" x 35" |
| -1 | Grey | Carrara-look Engineered Marble | VN-WAV-30-GR-EC | 30" x 22" x 36" | VN-WAV-30-GR-NT | 29" x 21-1/2" x 35" |
| <u>ا</u> ۵ | Grey | Carrara-look Engineered Marble | VN-WAV-36-GR-EC | 36" x 22" x 36" | VN-WAV-36-GR-NT | 35" x 21-1/2" x 35" |
| Ě | Grey | Carrara-look Engineered Marble | VN-WAV-48-GR-EC | 48" x 22" x 36" | VN-WAV-48-GR-NT | 47" x 21-1/2" x 35" |
| WAVECRESI | Grey | Carrara-look Engineered Marble | VN-WAV-60-GR-EC | 60" x 22" x 36" (2 bowls) | VN-WAV-60-GR-NT | 59" x 21-1/2" x 35" |
| ₹ | White | White & Black Engineered Marble | VN-WAV-24-WH-WB | 24" x 22" x 36" | VN-WAV-24-WH-NT | 23" x 21-1/2" x 35" |
| ا ≥ | White | White & Black Engineered Marble | VN-WAV-30-WH-WB | 30" x 22" x 36" | VN-WAV-30-WH-NT | 29" x 21-1/2" x 35" |
| | White | White & Black Engineered Marble | VN-WAV-36-WH-WB | 36" x 22" x 36" | VN-WAV-36-WH-NT | 35" x 21-1/2" x 35" |
| Ž | White | White & Black Engineered Marble | VN-WAV-48-WH-WB | 48" x 22" x 36" | VN-WAV-48-WH-NT | 47" x 21-1/2" x 35" |
| | White | White & Black Engineered Marble | VN-WAV-60-WH-WB | 60" x 22" x 36" (2 bowls) | VN-WAV-60-WH-NT | 59" x 21-1/2" x 35" |
| T | High-Gloss Grey | White Acrylic Resin | VN-COS-24-GR-RE | 23-5/8" x 18-5/16" x 25-13/16"* | N/A | N/A |
| | High-Gloss Grey | White Acrylic Resin | VN-COS-30-GR-RE | 29-1/2" x 18-5/16" x 25-13/16"* | N/A | N/A |
| : 1 | High-Gloss Grey | White Acrylic Resin | VN-COS-36-GR-RE | 35-7/16" x 18-5/16" x 25-13/16"* | N/A | N/A |
| ¥ | High-Gloss Grey | White Acrylic Resin | VN-COS-48-GR-RE | 47-1/4" x 18-1/2" x 22-5/16"* | N/A | N/A |
| COSIKE | High-Gloss Grey | White Acrylic Resin | VN-COS-60-GR-RE | 59-1/16" 18-1/2" x 22-5/16" (2 bowls)* | N/A | N/A |
| 31 | High-Gloss White | White Acrylic Resin | VN-COS-24-WH-RE | 23-5/8" x 18-5/16" x 25-13/16"* | N/A | N/A |
| 2 | High-Gloss White | White Acrylic Resin | VN-COS-30-WH-RE | 29-1/2" x 18-5/16" x 25-13/16"* | N/A | N/A |
| 4 | High-Gloss White | White Acrylic Resin | VN-COS-36-WH-RE | 35-7/16" x 18-5/16" x 25-13/16"* | N/A | N/A |
| | High-Gloss White | White Acrylic Resin | VN-COS-48-WH-RE | 47-1/4" x 18-1/2" x 22-5/16"* | N/A | N/A |
| | High-Gloss White | White Acrylic Resin | VN-COS-60-WH-RE | 59-1/16" 18-1/2" x 22-5/16" (2 bowls)* | N/A | N/A |
| - | NEW Hale Blue | Carrara Marble | VN-CAD-36-BL-WC | 36" x 22" x 36" | N/A | N/A |
| | NEW Hale Blue | Carrara Marble | VN-CAD-30-BL-WC | 48" x 22" x 36" | N/A | N/A |
| | Black | Carrara Marble | VN-CAD-40-DE-WC VAN101-24-T | 24" x 22" x 36" | VAN101-24 | 23" x 21-1/2" x 35-3/ |
| | Black | Carrara Marble | VAN101-24-1 VAN101-30-T | 30" x 22" x 36" | VAN101-24 VAN101-30 | 29" x 21-1/2" x 35-3/ |
| | Black | Carrara Marble | VAN101-36-T | 36" x 22" x 36" | VAN101-36 | 35" x 21-1/2"x 35-3/1 |
| | Black | Carrara Marble | VAN101-30-1 VAN101-48-T | 48" x 22" x 36" | VAN101-30 | 47" x 21-1/2" x 35-3/ |
| ? | Black | Carrara Marble | VAN101-46-1 VAN101D-60-T | 60" x 22" x 36" | VAN1015-46 | 59" x 21-1/2" x 35-3/ |
| ١ | | | | 17-5/16" x 13-3/8" x 35-7/8" | | |
| CONTEMPO | Grey | Carrara Marble Carrara Marble | NEW VAN100-18-T VAN100-24-T | 17-5/16 x 13-3/8 x 35-7/8 24" x 22" x 36" | N/A VAN100-24 | N/A 23" x 21-1/2" x 35-3/ |
| Z | Grey | | | | | |
| ا ک | Grey | Carrara Marble Carrara Marble | VAN100-30-T VAN100-36-T | 30" x 22" x 36" | VAN100-30 VAN100-36 | 29" x 21-1/2" x 35-3/ |
| 4 | Grey | | | 36" x 22" x 36" | | 35" x 21-1/2" x 35-3/ |
| | Grey | Carrara Marble | VAN100-48-T | 48" x 22" x 36" | VAN100-48 | 47" x 21-1/2" x 35-3/ |
| , | Grey | Carrara Marble | VAN100D-60-T | 60" x 22" x 36" | VAN100D-60 | 59" x 21-1/2" x 35-3/ |
| | White | Carrara Marble | NEW VAN104-18-T | 17-5/16" x 13-3/8" x 35-7/8" | N/A | N/A |
| | White | Carrara Marble | VAN104-24-T | 24" x 22" x 36" | VAN104-24 | 23" x 21-1/2" x 35-3/ |
| | White | Carrara Marble | VAN104-30-T | 30" x 22" x 36" | VAN104-30 | 29" x 21-1/2" x 35-3/ |
| | | Carrara Marblo | VAN104-36-T | 36" x 22" x 36" | VAN104-36 | 35" x 21-1/2" x 35-3/ |
| j | White White | Carrara Marble Carrara Marble | VAN104-30-1 VAN104-48-T | 48" x 22" x 36" | VAN104-48 | 47" x 21-1/2" x 35-3/ |

36

Reference Chart



| | Finish | Top Material | SKU (Top) | Dimensions | SKU (No Top) | Dimensions |
|----------|----------------------|------------------------|-----------------|-----------------|--------------|---------------------------|
| | NEW Hale Blue | Carrara Marble | VN-CHA-24-BL-WC | 24" x 22" x 36" | N/A | N/A |
| | NEW Hale Blue | Carrara Marble | VN-CHA-30-BL-WC | 30" x 22" x 36" | N/A | N/A |
| | NEW Hale Blue | Carrara Marble | VN-CHA-36-BL-WC | 36" x 22" x 36" | N/A | N/A |
| | NEW Hale Blue | Carrara Marble | VN-CHA-48-BL-WC | 48" x 22" x 36" | N/A | N/A |
| | Chocolate | Emperador Light Quartz | VAN090-24-T | 24" x 22" x 36" | VAN090-24 | 23-11/16" x 21-7/8" x 35" |
| | Chocolate | Emperador Light Quartz | VAN090-30-T | 30" x 22" x 36" | VAN090-30 | 29-11/16" x 21-7/8" x 35" |
| | Chocolate | Emperador Light Quartz | VAN090-36-T | 36" x 22" x 36" | VAN090-36 | 35-11/16" x 21-7/8" x 35" |
| <u>~</u> | Chocolate | Emperador Light Quartz | VAN090-48-T | 48" x 22" x 36" | VAN090-48 | 47-11/16" x 21-7/8" x 35" |
| SHAKER | Chocolate | Emperador Light Quartz | VAN090-60-T | 60" x 22" x 36" | VAN090-60 | 59-11/16" x 21-7/8" x 35" |
| ן≱ | Chocolate | Emperador Light Quartz | VAN090-60D-T | 60" x 22" x 36" | VAN090-60D | 59-11/16" x 21-7/8" x 35" |
| ᇰ | Grey | Carrara Marble | VAN102-24-T | 24" x 22" x 36" | VAN102-24 | 23-11/16" x 21-7/8" x 35" |
| Σ | Grey | Carrara Marble | VAN102-30-T | 30" x 22" x 36" | VAN102-30 | 29-11/16" x 21-7/8" x 35" |
| CHATHAM | Grey | Carrara Marble | VAN102-36-T | 36" x 22" x 36" | VAN102-36 | 35-11/16" x 21-7/8" x 35" |
| ≓∣ | Grey | Carrara Marble | VAN102-48-T | 48" x 22" x 36" | VAN102-48 | 47-11/16" x 21-7/8" x 35" |
| ן≱ | Grey | Carrara Marble | VAN102-60-T | 60" x 22" x 36" | VAN102-60 | 59-11/16" x 21-7/8" x 35" |
| さ | Grey | Carrara Marble | VAN102-60D-T | 60" x 22" x 36" | VAN102-60D | 59-11/16" x 21-7/8" x 35" |
| | White | Carrara Marble | VAN105-24-T | 24" x 22" x 36" | VAN105-24 | 23-11/16" x 21-7/8" x 35" |
| | White | Carrara Marble | VAN105-30-T | 30" x 22" x 36" | VAN105-30 | 29-11/16" x 21-7/8" x 35" |
| | White | Carrara Marble | VAN105-36-T | 36" x 22" x 36" | VAN105-36 | 35-11/16" x 21-7/8" x 35" |
| | White | Carrara Marble | VAN105-48-T | 48" x 22" x 36" | VAN105-48 | 47-11/16" x 21-7/8" x 35" |
| | White | Carrara Marble | VAN105-60-T | 60" x 22" x 36" | VAN105-60 | 59-11/16" x 21-7/8" x 35" |
| | White | Carrara Marble | VAN105-60D-T | 60" x 22" x 36" | VAN105-60D | 59-11/16" x 21-7/8" x 35" |
| | Espresso | Emperador Light Quartz | VAN092-24-T | 24" x 22" x 36" | VAN092-24 | 23-1/2" x 21-3/4" x 35" |
| z | Espresso | Emperador Light Quartz | VAN092-30-T | 30" x 22" x 36" | VAN092-30 | 29-1/2" x 21-3/4" x 35" |
| ¥ | Espresso | Emperador Light Quartz | VAN092-36-T | 36" x 22" x 36" | VAN092-36 | 35-1/2" x 21-3/4" x 35" |
| اۃ | Espresso | Emperador Light Quartz | VAN092-48-T | 48" x 22" x 36" | VAN092-48 | 47-1/2" x 21-3/4" x 35" |
| MODERN | Cream White | Emperador Light Quartz | VAN091-24-T | 24" x 22" x 36" | VAN091-24 | 23-1/2" x 21-3/4" x 35" |
| | Cream White | Emperador Light Quartz | VAN091-30-T | 30" x 22" x 36" | VAN091-30 | 29-1/2" x 21-3/4" x 35" |
| ₫ | Cream White | Emperador Light Quartz | VAN091-36-T | 36" x 22" x 36" | VAN091-36 | 35-1/2" x 21-3/4" x 35" |
| * I | Cream White | Emperador Light Quartz | VAN091-48-T | 48" x 22" x 36" | VAN091-48 | 47-1/2" x 21-3/4" x 35" |
| ASTORIA | Grey | Carrara Marble | VAN103-24-T | 24" x 22" x 36" | VAN103-24 | 23-1/2" x 21-3/4" x 35" |
| A S | Grey | Carrara Marble | VAN103-30-T | 30" x 22" x 36" | VAN103-30 | 29-1/2" x 21-3/4" x 35" |
| | Grey | Carrara Marble | VAN103-36-T | 36" x 22" x 36" | VAN103-36 | 35-1/2" x 21-3/4" x 35" |
| | Grey | Carrara Marble | VAN103-48-T | 48" x 22" x 36" | VAN103-48 | 47-1/2" x 21-3/4" x 35" |

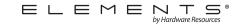
Mirrors

See page 40-41 for image list.

| Finish | SKU (Top) | Dimensions | Finish | SKU (Top) | Dimensions |
|---------------|---------------|------------|-------------|-----------|------------|
| NEW Hale Blue | MIR-CHA-22-BL | 22" x 34" | Grey | MIR100-33 | 33" x 28" |
| NEW Hale Blue | MIR-CHA-28-BL | 28" x 34" | Grey | MIR102-24 | 22" x 34" |
| NEW Hale Blue | MIR-CHA-40-BL | 40" x 34" | Grey | MIR102-30 | 28" x 34" |
| NEW Hale Blue | MIR-CAD-33-BL | 33" x 28" | Grey | MIR102-D | 40" x 34" |
| Chocolate | MIR090-24 | 22" x 34" | Grey | MIR103-24 | 22" x 34" |
| Chocolate | MIR090-30 | 28" x 34" | Grey | MIR103-30 | 28" x 34" |
| Chocolate | MIR090-D | 40" x 34" | Cream White | MIR091-24 | 22" x 34" |
| Espresso | MIR092-24 | 22" x 34" | Cream White | MIR091-30 | 28" x 34" |
| Espresso | MIR092-30 | 28" x 34" | White | MIR104-18 | 16" x 28" |
| Black | MIR101-22 | 22" x 28" | White | MIR104-22 | 22" x 28" |
| Black | MIR101-24 | 24" x 28" | White | MIR104-24 | 24" x 28" |
| Black | MIR101-33 | 33" x 28" | White | MIR104-33 | 33" x 28" |
| Grey | MIR100-18 | 16" x 28" | White | MIR105-24 | 22" x 34" |
| Grey | MIR100-22 | 22" x 28" | White | MIR105-30 | 28" x 34" |
| Grev | MIR100-24 | 24" x 28" | White | MIR105-D | 40" x 34" |

| | | | | | | 5 |
|-----------|----------------------|---------------------------------|----------------------------|---------------------------------|-----------------|----------------------------------|
| | Finish | Top Material | SKU (Top) | Dimensions | SKU (No Top) | |
| | Grey | Carrara-look Engineered Marble | VN-ADD-24-GR-EC | 24" x 22" x 35-3/16" | VN-ADD-24-GR-NT | 23-15/16" x 21-15/16" x 34-3/16" |
| z | Grey | Carrara-look Engineered Marble | VN-ADD-30-GR-EC | 30" x 22" x 35-3/16" | VN-ADD-30-GR-NT | 29-15/16" x 21-15/16" x 34-3/16" |
| ADDINGTON | Grey | Carrara-look Engineered Marble | VN-ADD-36-GR-EC | 36" x 22" x 35-3/16" | VN-ADD-36-GR-NT | 35-15/16" x 21-15/16" x 34-3/16" |
| פֿ | Grey | Carrara-look Engineered Marble | VN-ADD-48-GR-EC | 48" x 22" x 35-3/16" | VN-ADD-48-GR-NT | 47-15/16" x 21-15/16" x 34-3/16" |
| | Grey | White & Black Engineered Marble | VN-ADD-60-GR-EC | 60" x 22" x 35-3/16" (2 bowls) | VN-ADD-60-GR-NT | 59-15/16" x 21-15/16" x 34-3/16" |
| ۵ | White | White & Black Engineered Marble | VN-ADD-24-WH-WB | 24" x 22" x 35-3/16" | VN-ADD-24-WH-NT | 23-15/16" x 21-15/16" x 34-3/16" |
| | White | White & Black Engineered Marble | VN-ADD-30-WH-WB | 30" x 22" x 35-3/16" | VN-ADD-30-WH-NT | 29-15/16" x 21-15/16" x 34-3/16" |
| E | White | White & Black Engineered Marble | VN-ADD-36-WH-WB | 36" x 22" x 35-3/16" | VN-ADD-36-WH-NT | 35-15/16" x 21-15/16" x 34-3/16" |
| | White | White & Black Engineered Marble | VN-ADD-48-WH-WB | 48" x 22" x 35-3/16" | VN-ADD-48-WH-NT | 47-15/16" x 21-15/16" x 34-3/16" |
| | White | White & Black Engineered Marble | VN-ADD-60-WH-WB | 60" x 22" x 335-3/16" (2 bowls) | VN-ADD-60-WH-NT | 59-15/16" x 21-15/16" x 34-3/16" |
| | NEW Hale Blue | Carrara Marble | VN-ADL-30-BL-WC | 30" x 22-1/2" x 36" | N/A | N/A |
| | NEW Hale Blue | Carrara Marble | VN-ADL-36-BL-WC | 36" x 22-1/2" x 36" | N/A | N/A |
| | NEW Hale Blue | Carrara Marble | VN-ADL-48-BL-WC | 48" x 22-1/2" x 36" | N/A | N/A |
| | Black | Black Granite | VAN036-T | 31" x 22-1/2" x 36" | VAN036-NT | 30" x 22" x 35-1/4" |
| | Black | Black Granite | VAN036-48-T | 48" x 22-1/2" x 36" | VAN036-48-NT | 47" x 22" x 35-1/4" |
| | Black | Black Granite | VAN036D-60-T | 60" x 22-1/2" x 36" (2 bowls) | VAN036D-60-NT | 59" x 22" x 35-1/4" |
| | Black | Carrara Marble | VAN036-T-MW | 31" x 22-1/2" x 36" | VAN036-NT | 30" x 22" x 35-1/4" |
| | Black | Carrara Marble | VAN036-48-T-MW | 48" x 22-1/2" x 36" | VAN036-48-NT | 47" x 22" x 35-1/4" |
| | Black | Carrara Marble | VAN036D-60-T-MW | 60" x 22-1/2" x 36" (2 bowls) | VAN036D-60-NT | 59" x 22" x 35-1/4" |
| ~ | Grey | Carrara Marble | VAN088-T-MW | 31" x 22-1/2" x 36" | VAN088-NT | 30" x 22" x 35-1/4" |
| 빌 | Grey | Carrara Marble | NEW VN-ADL-36-GR-WC | 36" x 22" x 35-15/16" | VN-ADL-36-GR-NT | 35" x 21-1/2" x 35-1/8" |
| ADLI | Grey | Carrara Marble | VAN088-48-T-MW | 48" x 22-1/2" x 36" | VAN088-48-NT | 47" x 22" x 35-1/4" |
| | Grey | Carrara Marble | VAN088D-60-T-MW | 60" x 22-1/2" x 36" (2 bowls) | VAN088D-60-NT | 59" x 22" x 35-1/4" |
| | White | Black Granite | VAN066-T | 31" x 22-1/2" x 36" | VAN066-NT | 30" x 22" x 35-1/4" |
| | White | Black Granite | <i>NEW</i> VN-ADL-36-WH-BG | 36" x 22" x 35-15/16" | VN-ADL-36-WH-NT | 35" x 21-1/2" x 35-1/8" |
| | White | Black Granite | VAN066-48-T | 48" x 22-1/2" x 36" | VAN066-48-NT | 47" x 22" x 35-1/4" |
| | White | Black Granite | VAN066D-60-T | 60" x 22-1/2" x 36" (2 bowls) | VAN066D-60-NT | 59" x 22" x 35-1/4" |
| | White | Carrara Marble | VAN066-T-MW | 31" x 22-1/2" x 36" | VAN066-NT | 30" x 22" x 35-1/4" |
| | White | Carrara Marble | <i>NEW</i> VN-ADL-36-WH-WC | 36" x 22" x 35-15/16" | VN-ADL-36-WH-NT | 35" x 21-1/2" x 35-1/8" |
| | White | Black Granite | VAN066-48-T | 48" x 22-1/2" x 36" | VAN066-48-NT | 47" x 22" x 35-1/4" |
| | White | Carrara Marble | VAN066D-60-T-MW | 60" x 22-1/2" x 36" (2 bowls) | VAN066D-60-NT | 59" x 22" x 35-1/4" |
| | NEW Hale Blue | Carrara Marble | VAN-DOU-24-BL-WC | 24" x 22-1/2" x 36" | N/A | N/A |
| | NEW Hale Blue | Carrara Marble | VAN-DOU-30-BL-WC | 30" x 22" x 36" | N/A | N/A |
| | NEW Hale Blue | Carrara Marble | VAN-DOU-48-BL-WC | 48" x 22" x 36" | N/A | N/A |
| S | Black | Carrara Marble | VAN057-T-MW | 24" x 22" x 36" | VAN057-NT | 22-7/8" x 21-1/4" x 35-1/4" |
| i. | Black | Carrara Marble | VAN057-30-T-MW | 30" x 22" x 36" | VAN057-30 | 28-7/8" x 21-1/4" x 35-1/4" |
| o l | Black | Carrara Marble | VAN057-48-T-MW | 48" x 22" x 36" | VAN057-48 | 46-7/8" x 21-1/4" x 35-1/4" |
| DOOG | Black | Carrara Marble | VAN057D-60-T-MW | 60" x 22" x 36" (2 bowls) | VAN057D-60 | 58-7/8" x 21-1/4" x 35-1/4" |
| | White | Carrara Marble | VAN094-T-MW | 24" x 22" x 36" | VAN094-NT | 22-7/8" x 21-1/4" x 35-1/4" |
| | White | Carrara Marble | VAN094-30-T-MW | 30" x 22" x 36" | VAN094-30 | 28-7/8" x 21-1/4" x 35-1/4" |
| | White | Carrara Marble | VAN094-48-T-MW | 48" x 22" x 36" | VAN094-48 | 46-7/8" x 21-1/4" x 35-1/4" |
| | White | Carrara Marble | VAN094D-60-T-MW | 60" x 22" x 36" (2 bowls) | VAN094D-60 | 58-7/8" x 21-1/4" x 35-1/4" |
| | | | | | | |

Reference Chart



| | Finish | Top Material | SKU (Top) | Dimensions | SKU (No Top) | Dimensions |
|------------|----------------------|----------------|-----------------|---------------------------------------|---------------|-----------------------------|
| z | NEW Hale Blue | Carrara Marble | VN-JEN-30-BL-WC | 30" x 22-1/2" x 36" | N/A | N/A |
| ENSEN | Black | Carrara Marble | VAN049-T-MW | 28" x 21" x 36" | N/A | N/A |
| | Grey | Carrara Marble | VAN059-T-MW | 28" x 21" x 36" | N/A | N/A |
| ا ح | White | Carrara Marble | VAN089-T-MW | 28" x 21" x 36" | N/A | N/A |
| | Walnut | Black Granite | VAN029-T | 32" x 23" x 35" | VAN029-NT | 30" x 21-1/2" x 34-1/4" |
| | Walnut | Black Granite | VAN029-48-T | 48" x 23" x 35" | VAN029-48-NT | 46-1/2" x 22-1/4" x 34-1/4" |
| _ | Walnut | Black Granite | VAN029D-60-T | 60-1/2" x 23" x 35" (2 bowls) | VAN029D-60-NT | 60-1/2" x 22-1/2" x 34-1/4" |
| COMPTON | Walnut | Cream Marble | VAN029-T-MC | 32" x 23" x 35" | VAN029-NT | 30" x 21-1/2" x 34-1/4" |
| | Walnut | Cream Marble | VAN029-48-T-MC | 48" x 23" x 35" | VAN029-48-NT | 46-1/2" x 22-1/4" x 34-1/4" |
| | Walnut | Cream Marble | VAN029D-60-T-MC | 60-1/2" x 23" x 35" (2 bowls) | VAN029D-60-NT | 60-1/2" x 22-1/2" x 34-1/4" |
| | White | Carrara Marble | VAN106-T-MW | 32" x 23" x 35" | N/A | N/A |
| | White | Carrara Marble | VAN106-48-T-MW | 48" x 23" x 35" | N/A | N/A |
| | White | Carrara Marble | VAN106D-60-T-MW | 60-1/2" x 23" x 35" (2 bowls) | N/A | N/A |
| ا ـ | Nutmeg | Black Granite | VAN062-T | 30-1/2" x 20-1/4" x 35-1/2" | VAN062-NT | 29" x 19-1/4" x 34-3/4" |
| N S | Nutmeg | Black Granite | VAN062-48-T | 50-1/4" x 23" x 35-3/4" | VAN062-48-NT | 48-1/2" x 22-1/4" x 35" |
| CLAIREMONT | Nutmeg | Black Granite | VAN062D-60-T | 60-7/8" x 22-7/8" x 35-3/4" (2 bowls) | VAN062D-60-NT | 60" x 22-1/2" x 35" |
| | Nutmeg | Cream Marble | VAN062-T-MC | 30-1/2" x 20-1/4" x 35-1/2" | VAN062-NT | 29" x 19-1/4" x 34-3/4" |
| | Nutmeg | Cream Marble | VAN062-48-T-MC | 50-1/4" x 23" x 35-3/4" | VAN062-48-NT | 48-1/2" x 22-1/4" x 35" |
| | Nutmeg | Cream Marble | VAN062D-60-T-MC | 60-7/8" x 22-7/8" x 35-3/4" (2 bowls) | VAN062D-60-NT | 60" x 22-1/2" x 35" |

Mirrors

See page 42-43 for image list.

| Finish | SKU (Top) | Dimensions |
|---------------|---------------|-------------------|
| | | |
| NEW Hale Blue | MIR-DOU-20-BL | 20" x 24" |
| NEW Hale Blue | MIR-JEN-22-BL | 22" x 24" |
| NEW Hale Blue | MIR-ADL-24-BL | 24" x 28" |
| NEW Hale Blue | MIR-DOU-42-BL | 42" x 28" |
| Nutmeg | MIR062 | 23-3/4" x 31-1/2" |
| Walnut | MIR029 | 26" x 36" |
| Walnut | MIR029-48 | 44" x 34" |
| Walnut | MIR029D-60 | 22" x 30" |
| Black | MIR036 | 24" x 28" |
| Black | MIR049 | 22" x 24" |
| Black | MIR057 | 20" x 24" |
| Black | MIR057D | 42" x 28" |

| Finish | SKU (Top) | Dimensions |
|--------|------------|------------|
| Grey | MIR088 | 24" x 28" |
| Grey | MIR089 | 22" x 24" |
| White | MIR059 | 22" x 24" |
| White | MIR066 | 24" x 28" |
| White | MIR094 | 20" x 24" |
| White | MIR094D | 42" x 28" |
| White | MIR106 | 26" x 36" |
| White | MIR106-48 | 44" x 34" |
| White | MIR106D-60 | 22" x 30" |

JEFFREY ALEXANDER® by Hardware Resources



MIR-CHA-22-BL Finish: NEW Hale Blue 22" x 34"



MIR-CHA-28-BL Finish: NEW Hale Blue 28" x 34"



MIR-CHA-40-BL Finish: NEW Hale Blue 40" x 34"



MIR-CAD-33-BL Finish: NEW Hale Blue 33" x 28"



MIR090-24 Finish: Chocolate 22" x 34"



MIR090-30 Finish: Chocolate 28" x 34"



MIR090-D Finish: Chocolate 40" x 34"



MIR092-24 Finish: Espresso 22" x 34"



MIR092-30 Finish: Espresso 28" x 34"



MIR101-22 Finish: Black 22" x 28"



MIR101-24 Finish: Black 24" x 28"



MIR101-33 Finish: Black 33" x 28"



MIR100-18 Finish: Grey 16" x 28"



MIR100-22 Finish: Grey 22" x 28"



MIR100-24 Finish: Grey 24" x 28"



MIR100-33 Finish: Grey 33" x 28"



MIR102-24 Finish: Grey 22" x 34"



MIR102-30 Finish: Grey 28" x 34"



MIR102-D Finish: Grey 40" x 34"



MIR103-24 Finish: Grey 22" x 34"



MIR103-30 Finish: Grey 28" x 34"



MIR104-18 Finish: White 16" x 28"



MIR104-22 Finish: White 22" x 28"



MIR104-24 Finish: White 24" x 28"




MIR104-33 Finish: White 33" x 28"



MIR105-24 Finish: White 22" x 34"



MIR105-30 Finish: White 28" x 34"



MIR105-D Finish: White 40" x 34"



MIR091-24 Finish: Cream White 22" x 34"



MIR091-30 Finish: Cream White 28" x 34"



MIR-DOU-20-BL Finish: NEW Hale Blue 20" x 24"



MIR-ADL-24-BL Finish: NEW Hale Blue 24" x 28"



MIR-JEN-22-BL Finish: NEW Hale Blue 22" x 24"



MIR-DOU-42-BL Finish: NEW Hale Blue 42" x 28"



MIR061 Finish: Nutmeg 22-3/4" x 31-1/2"



MIR029D-60 Finish: Walnut 22" x 30"



MIR029 Finish: Walnut 26" x 36"



MIR029-48 Finish: Walnut 44" x 34"



MIR036 Finish: Black 24" x 28"



MIR049 Finish: Black 22" x 24"



MIR057 Finish: Black 20" x 24"



MIR057D Finish: Black 42" x 28"



MIR088 Finish: Grey 24" x 28"



MIR089 Finish: Grey 22" x 24"



MIR059 Finish: White 22" x 24"



MIR066 Finish: White 24" x 28"



MIR094 Finish: White 20" x 24"



MIR106 Finish: White 26" x 36"



MIR106D-60 Finish: White 26" x 36"



MIR094D Finish: White 42" x 28"



MIR106-48 Finish: White 44" x 34"

Customize the Look:Switch out knobs and pulls





Chatham Shaker vanity

Swap the Satin Nickel knobs and pulls on a grey vanity with Carrara marble top to Brushed Gold knobs and pulls





Douglas vanity

Swap the Satin Nickel knobs on a white vanity with Carrara marble top to Matte Black knobs

