



acrylic doors

High Gloss



White & Aluminum

Add a contemporary element with an accent cabinet of high-gloss Acrylic in your kitchen.



alumina doors

Finishes, Frames & Inserts



FRAME A2 The glass is adhered to the front of the frame.



FRAME 82 0.27" of the frame is exposed. The rest is behind the glass. Built-in handle.



FRAME 85 This frame is for opaque glass only. A tiny 0.15" of the frame is exposed.

TIMELESS GLASS INSERTS



Frame 87 0.79" of the frame is exposed. The rest of the frame is behind glass.



FRAME 89 0.27" of the frame is exposed. The rest is covered by glass.



FRAME 90 The 1.97" frame is exposed.

CLASSIC GLASS INSERTS



Clear Float White Acid Etched



Damier White



Superline



Aqualite



Clear Flutex



BACK LACQUERED **GLASS INSERTS** GLOSS OR MATTE



Basalt Grey



Clear Salto

hoose your frame and insert for a cabinet that will add sparkle to your contemporary kitchen.



Forest



Clear Anodized Aluminum Finish



Stainless Steel Finish



Black



Red



White



high pressure laminate doors

Pullano

















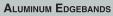


PULLANO PROFILE Slab Panel Door

Ontemporary slab doors with square corners. Durable laminate in any one of 100's of colors, with a matte or gloss finish.












Black & Aluminum



White & Aluminum



high pressure laminate doors

Squareline





SQUARELINE

NATURAL

SUMATRA TEAK & 1900 AFRICAN MAHOGANY





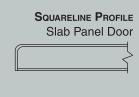












...



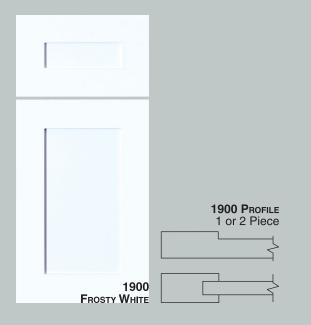


ontemporary slab doors with 90° vertical edges. Durable laminate in any color with a matte or gloss finish.

4

painted mdf doors

Painted Two Sides





CONTEMPO PROFILE 1 Piece



SHAKER BEVEL PROFILE
1 Piece






WEST COAST FROSTY WHITE West Coast Profile
1 Piece

W ith styles from contemporary to traditional, Painted MDF doors have something for everyone.

Premium grade MDF is a uniform surface that provides a smooth base for paint.

Our standard color is Frosty White. Custom colors are available on request.


The backs of the doors that are painted on one side are white melamine.

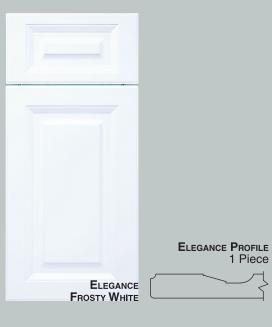



painted mdf doors

1 Piece

Painted Two Sides














painted wood doors Heirloom Series





W ith the rounded corners and rub-through edges in the middle section of the profile, the Heirloom Series offers a rustic look. To further this look, cosmetic cracks and openings are not filled. The standard colors are Superwhite and Black.





SANTA MARIA PROFILE 5 Piece

BRIDGEPORT PROFILE

5 Piece



painted wood doors

Impressions Series



1900 PROFILE 5 Piece



CASCADE PROFILE 5 Piece

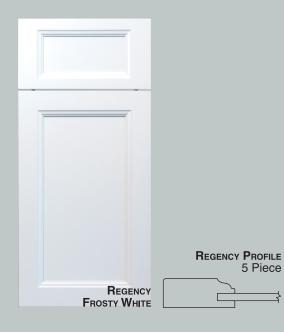


NEWPORT PROFILE 5 Piece

5 Piece



This hybrid door has a paint grade maple frame with an MDF center panel. The door is sanded, cosmetic cracks and openings are filled, then primer and paint are applied. Frosty White is the standard color.



6

thermally fused laminate doors

Fremont












FREMONT PROFILE
Slab Panel Door



One of our most popular and versatile styles, this durable scratch resistant surface is suitable for every kitchen.



inspiration

Fremont Trytoo Savatre & Woodline Slab Pewter











thermo structured surface doors

Woodline 1900
















A highly textured Shaker style that works in traditional and contemporary settings.

Woodline 1900 Profile 5 Piece



thermo structured surface doors

Woodline Slab
































 $T^{he\ highly\ textured\ Woodline\ Slab\ is\ available\ in\ horizontal\ or\ vertical}$ grain, and plays well with many other textures to create the look you want.



thermofoil doors

2DL










Thermofoil doors have a flawless smooth surface that gives a uniform look from door to door. The variety of colors combined combined with the easy-care durability makes these doors a great choice for any kitchen, bath, laundry room or mud room.



thermofoil doors

3DL





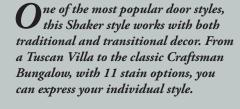
1900



Wood Species Brazilian Cherry Cherry Clear Alder Knotty Alder Sapele

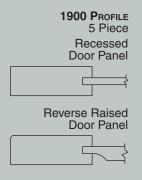


Wood Species Beech Fir Hickory Maple





Wood Species Oak Qtr. Sawn White Oak Walnut





Recessed Panel Door Slope Outside Profile Slope/Raised Panel Door Eased Outside Profile BRIDGEPORT PROFILE 5 Piece Reverse Raised Panel Door Slope Outside Profile Crown/Raised Panel Door 1/8" Round Over Outside Profile

This classic style with striking details such as the applied molding look, offers four different panel profiles and two edge details to mix and match.

Choose from 11 Stains and 10 Stains with Accents to make your kitchen reflect your personal style.



Wood Species Brazilian Cherry Cherry Clear Alder Sapele

Bridgeport



Wood Species Beech Fir Hickory Maple





Wood Species Oak Qtr. Sawn White Oak

Carona



Wood Species Cherry Clear Alder Knotty Alder



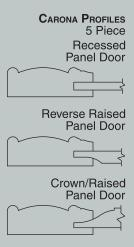
Wood Species Maple



Wood Species Oak

The elegant classic raised panels give the kitchen an upscale yet warm feel.

You can customize this mitered frame door with one of the three door panel options, 11 Stains and 10 Stains with Accents.





This style is a favorite for the transitional kitchen. By choosing one of the several inside and outside profiles, you will create the kitchen of your dreams.

To further personalize your cabinets, choose from 11 Stains and 10 Stains with Accents.





Wood Species Brazilian Cherry Cherry Clear Alder Knotty Alder Sapele







FLOPAN PROFILES
5 Piece
Recessed
Door Panel

Reverse Raised
Door Panel



Wood Species Oak Qtr. Sawn White Oak Walnut

Meili



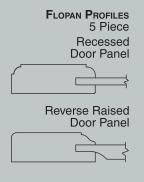
Wood Species
Brazilian Cherry
Cherry
Clear Alder
Knotty Alder
Sapele



Wood Species
Beech
Fir
Hickory
Maple




Wood Species Oak Qtr. Sawn White Oak Walnut



W ith an integrated beaded panel profile, Meili has a graceful traditional feel.

Choose from 2 edge details and 2 panel profiles.

Create your look with 11 Stains and 10 Stains with Accents.



With the unique detailed raised center panel Royal's style is pure sophistication.

Mix and match 3 inside profiles, 4 outside profiles, 11 Stains and 10 Stains with Accent to create the look you'll love.



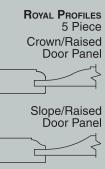


Wood Species
Brazilian Cherry
Cherry
Clear Alder
Knotty Alder
Sapele



Royal

Wood Species Beech Hickory Maple





Wood Species Oak Qtr. Sawn White Oak Walnut

Santa Maria



Wood Species Cherry Clear Alder Knotty Alder

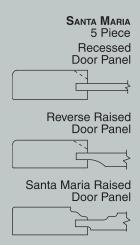


Wood Species Maple

With unique rails combined with chamfered stiles, Santa Maria offer an inviting and comfortable style. Choose from 11 Stains and 3 Stains with Accents.



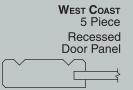
Wood Species Oak Qtr. Sawn White Oak Walnut





West Coast

From transitional to traditional, West Coast offers a unique profile with a v-groove detail that works with a variety of styles. Choose your color from 11 Stains.





Wood Species Fir





Wood Species Cherry Maple Oak Walnut



wood veneer doors

Echo Wood














Echo Wood Profile Slab Panel Door

SLATE

BA-03S Natural

Composite wood veneer is an environmentally responsible product. The reconstituted real wood veneer provides endless opportunities to create the look of rare species without impacting the sustainability of the forests. Choose your favorite for your next project.




wood veneer doors

Riviera


Flat panel veneer doors are stylish, clean and modern. Riviera is the choice for transitional and contemporary styles.

Choose from 4 Stains to make your statement.






Wood Species Beech Fir Maple Hickory





OAK

Wood Species
Brazilian Cherry
Cherry
Clear Alder
Oak
Qtr. Sawn
White Oak
Sapele
Walnut



HERTCO KITCHENS, LLC

OR

PHONE: 360.380.1100 Websites: www.hertco.com

Fax: 360.380 1101 WWW.HERTCOEXPRESS.COM

WWW.TOTALBUILDINGPRODUCTS.COM

888.437.8261 EMAIL: HERTCO@HERTCO.COM