Zybek Sports Standardized Athlete Test (SAT®) Results

©	EK rts	James Zybek S 265032_Ja	LB 2024	
ΝŪ		Height: Weight:	5 ft 8 in. 172 lbs	Event Jflora Showcase
Ż		Reach Height:	86.5	5/21/2023
(U	James's Zvt		T® Performanc	e Results

ZYBEK

SPORTS

James's Zybek Sports SAT® Performance Results

1.645 2.750 4.798 2.456 4.627 7.851 32.50 106 Seconds <	10 Yard	20 Yard	40 Yard	20 YD Shuttle Split	20 YD Shuttle	3 Cone Drill	Vertical Jump	Broad Jump

Zybek Sports SAT® Comparison and Targets for James

			Average Pe	rformance Me	asures From 2	ybek Sports S	AT® for 2024	LB Athietes:					
	-	10 YD Dash	20 YD Dash	40 YD Dash	ProAgility Split	ProAgility	3 Cone Drill	Vertical Jump	Broad Jump				
		1.943	3.207	5.576	2.602	5.001	8.944	22.1	89				
6	This yea	How James compares to other 2024 LB											
S S	E	0.298 above	0.457 above	0.778 above	0.146 above	0.374 above	1.093 above	10.4 inches	17 inches				
umbe		average	average	average	average	average	average	above average	above average				
 E			=	-				-					
2													
0		W	here James no	eds to be nex	t year: Avera	ge Performan	ce Measures f	or 2023 Athlet	es:				
<u>ě</u>		10 YD Dash	20 YD Dash	40 YD Dash	ProAgility Split	ProAgility	3 Cone Drill	Vertical Jump	Broad Jump				
	Š	1.894	3.124	5.415	2.561	4.892	8.778	23.7	93.7				
What James Gescheidle needs to do by next year: Is already 0.249 Is already 0.374 above average above average above average above average above average above average													
	Ž	Is already 0.249	Is already 0.374	Is already 0.617	Is already 0.105	Is already 0.265	Is already 0.927	Is already 8.8 inches above	Is already 12 inches above				
l ă		above average	above average	above average	above average	above average	above average	average	average				
0			-										
era			Aver	age performa	nce measures	for college at	hletes - LB pos	sition					
Ave	8	10 YD Dash	20 YD Dash	40 YD Dash	ProAgility Split	ProAgility	3 Cone Drill	Vertical Jump	Broad Jump				
	e	1.832	3.018	5.212	2.460	4.720	8.477	26.5	100.6				
	College	James Ge	scheidle need	s to do this to	be in average	e performance	on the Zybek	Sports SAT®	oy College:				
		Is already 0.187	Is already 0.268	Is already 0.414	Is already 0.004	Is already 0.093	Is already 0.626	Is already 6	Is already 5				

N J B E K

Zybek Sports SAT® 2020-2023 Information and Rank for James Gescheidle

							Grade	Grad Year	Group Size	
							12	2023	4246	
							11	2024	3440	5
						u	10	2025	2463	Position
						uati	9	2026	1840	Bo e
						adı	8	2027	1234	by
Details fo	or LB po	sition gro	oup for Jam	es Gesch	eidle	/ g r	7	2028	951	ers
	Avera	ige for LE	Bs tested in	20/23		ģ	6	2029	768	umbers by
			Reach			Numbers by graduation	5	2030	651	Ž
Grad. Year	Number	Height	Height	Grade		Ш	4	2031	538	
						Z	3	2032	340	
2023	303	70.1	90.4	College			2	2033	306	
2022	389	70.3	90.5	12			1	2034	44	
2023	303	70.1	90.4	11						
2024	216	69.4	89.5	10						
2025	109	69.8	90.3	9						
2026	87	67.7	86.8	8					POSITIONS	
2027	32	66.3	84.1	7				WR		
2028	20	63.0	81.8	6				16%		
2029	29	58.9	76.8	5						
2030	12	56.5	75.4	4			TE			
2031	10	56.9	73.7	3			2%			
							RB			
							9%			
	Averag	es for LB	position gr	oup:			QB			
40 Yard	5.387	Sec.	Pro	Agility 4	4.821 sec.		9%			
20 Yard	3.107	Sec.	ProAgili	ty Split 2	2.535 sec.					
10 Yard	1.878	Sec.	Broad	d Jump 9	97.48 in.			OL 9%	LB	DL 9%
		Sec.	Vertica						9%	

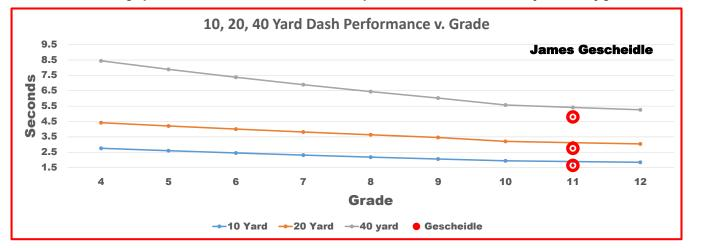
neidle

	Compared to		18,411	Athletes	tested 20	20/2023		
Г	10 YD Dash	20 YD Dash	40 YD Dash	ProAgility Split	ProAgility	3 Cone Drill	Vertical Jump	Broad Jump
Sample size	21470	20497	21615	19465	19621	14215	17148	21269
Rank	790	638	859	5849	4973	3901	825	3432
Percentage	96.3%	96.9%	96.0%	70.0%	74.7%	72.6%	95.2%	83.9%
	Com	pared to	3,440	Athletes	graduatin	g in 2024 t	ested 202	0/2023
Γ	10 YD Dash	20 YD Dash	40 YD Dash	ProAgility Split	ProAgility	3 Cone Drill	Vertical Jump	Broad Jum
Sample size	2770	2600	2765	2600	2616	1733	2538	2766
Rank	66	54	97	582	454	414	71	353
Percentage	97.6%	97.9%	96.5%	77.6%	82.6%	76.1%	97.2%	87.2%
	Com	pared to	1,656	LBs test	ed 2020 /	2023		
Γ	10 YD Dash	20 YD Dash	40 YD Dash	ProAgility Split	ProAgility	3 Cone Drill	Vertical Jump	Broad Jum
Sample size	1385	1358	1411	1363	1381	1057	1219	1339
Rank	59	39	32	601	477	362	80	362
Percentage	95.7%	97.1%	97.7%	55.9%	65.5%	65.8%	93.4%	73.0%
	Com	pared to	216	all 2024	LB athlet	letes tested 2020 / 2023		3
	10 YD Dash	20 YD Dash	40 YD Dash	ProAgility Split	ProAgility	3 Cone Drill	Vertical Jump	Broad Jum
Sample size	180	177	180	166	168	131	168	176
Rank	6	6	8	35	30	10	11	45
Percentage	96.7%	96.6%	95.6%	78.9%	82.1%	92.4%	93.5%	74.4%
			Rec	ommendat	ions for J	ames		
	10 YD Dash	20 YD Dash	40 YD Dash	ProAgility Split	ProAgility	3 Cone Drill	Vertical Jump	Broad Jum
ent Performance	1.645	2.750	4.798	2.456	4.627	7.851	32.50	106
uggested Target	1.645	2.723	4.606	2.333	4.581	7.694	33.2	108.1
Improvement	Maintain	0.027	0.192	0.123	0.046	0.157	0.650	2.1

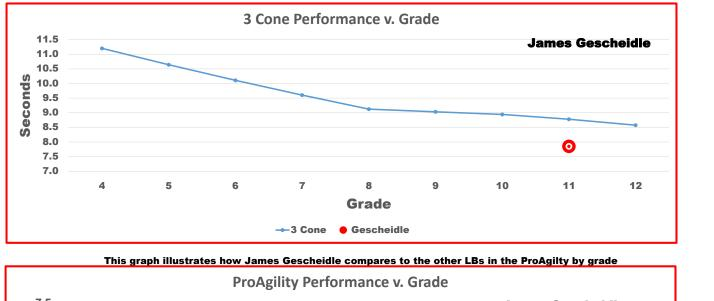


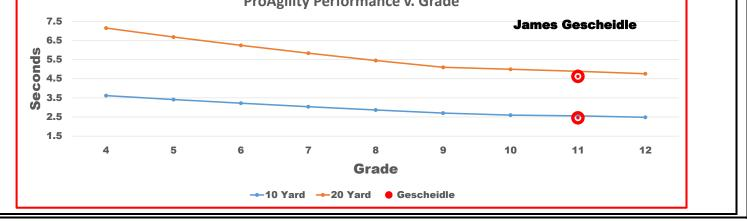
Zybek Sports SAT® Comparison and Targets for James Gescheidle

This graph illustrates how James Gescheidle compares to the other LBs in the 40 yard dash by grade



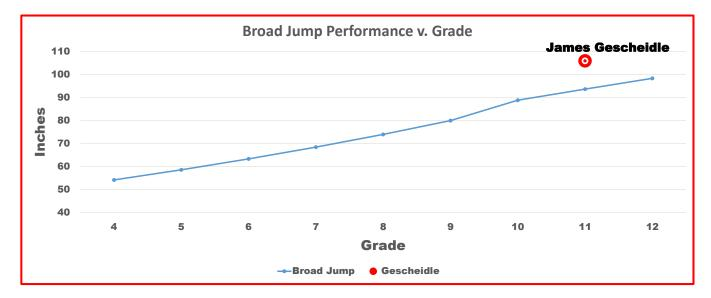
This graph illustrates how James Gescheidle compares to the other LBs in the 3-Cone by grade





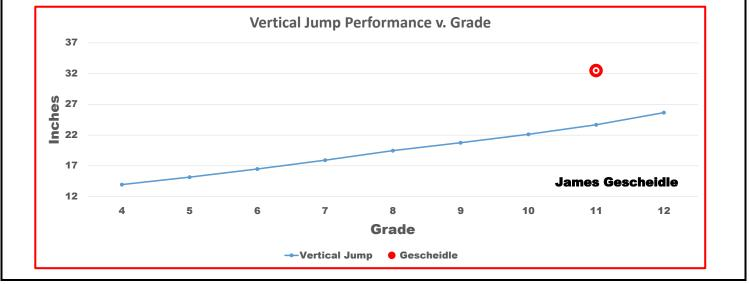


SAT® Comparison and Targets for James Gescheidle



This graph illustrates how James Gescheidle compares to the other LBs in the Broad Jump by grade

This graph illustrates how James Gescheidle compares to the other LBs in the Vertical Jump by grade





It's On You®

Athlete ID 265032_James_Gescheidle

> Height: 5 ft 8 ln. Weight: 172 lbs

Reach Height: 86.5 In





Full Athlete Results



Athlete Performance

James Gescheidle

Highland HS

Position: LB

Graduation: 2024

Performance Results

	Full Electronic	Estimated Hand Start	
40 Yard	4.798	4.713	(0
20 Yard	2.750	2.665	Seconds
10 Yard	1.645	1.560	Ö
ProAgility	4.627	4.572	Sb
ProAgility Split	2.456	2.401	
3 Cone	7.851	7.786	
Broad Jump	106.0	2	
Max Jump	119.0	Inches	
Vertical Jump	32.5	S .	

SAT® Testing Event: Jflora Showcase 5/21/2023

Fully automated electronic time used for 10, 20, and 40. Equivalent hand-start / laser finish are estimated from 5 year average by position from Zybek data.

See: www.zybeksports.com blog and @ZybekSports on social media for more information.