

# DENVER HEALTH 2020 Paramedic Division Annual Report

THEF

TITI I

25 16 4



Response Time Compliance				
Response - 90% (Unit Assigned to Unit Arrived)	2017	2018	2019	2020
Goal	09:00	09:00	09:00	09:00
90th Percentile Time	08:49	09:00	09:19	08:57
% Compliant	91.0%	90.0%	88.6%	90.3%



## Responses by Priority

Priority	Number	Percent
Emergency	86,638	67.3%
Non-Emergency	40,099	31.2%
Other	1,914	1.5%

#### **QUALITY**

Paramedic peer reviewers read

6097

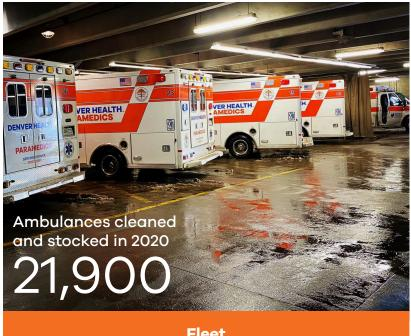
PATIENT CARE REPORTS

resulting in over

4064 1531

MESSAGES CONVERSATIONS

Other System Highlights			
Intervention	2019 count	2020 count	
Field deliveries	17	15	
Naloxone administrations	1,208	1,352	
STEMIs recognized (cardiac alerts documented)	43	42	
CPAP	486	304	
Defibrillated a heart	578	552	
Tourniquets placed	59	102	
Pleural decompressions	29	44	
Code 10 trauma returns	823	882	
Advanced airways placed	763	765 – 77% first pass success rate	
Surgical airways placed	4	2	
Cardiac arrest patients saved	66	77	
IOs placed	398	489	



Fieet			
Unit Type	Units	Miles Driven	Maintenance Cycles
Ambulances	39	1,065,685	305
ESP Vehicles	5	40,118	8
Command Vehicles	15	112,503	25
TOTAL	59	1,228,306	338

Transports by Age		
	Transports	Percent
Under 10	868	1.3%
10-19	2,901	4.3%
20-29	9,694	14.2%
30-39	11,979	17.6%
40-49	9,764	14.3%
50-59	11,664	17.1%
60-69	9,846	14.4%
70-79	5,794	8.5%
80-89	3,938	5.8%
90+	1,730	2.5%

Mechanisms of Injury			
	Patients	Percent	
Falls	8,867	38.3%	
Assault	5,209	22.5%	
Motorized Vehicle Accident	4,788	20.7%	
Sharp Objects	745	3.2%	
Intentional Self Harm	662	2.9%	
Struck by Object	534	2.3%	
Pedestrian - Vehicle Accident	498	2.1%	
All Others	1,863	8.0%	
TOTAL	23,166	100.0%	



Paramedics	220
EMTs	24
VSTs	14
Fleet	5
EMS Educators	11
Dispatchers	23
Command Staff	34
Administrative	3
Emergency Management	2

Retirements	3
Internal promotions	5





**TOTAL** 

#### COVID

NEW UNIFORM EQUIPMENT PURCHASED:

3634
Long sleeve (COVID uniform) shirts

400 1000 DHPD masks DHPD gaiters

#### PPE SUPPLIED:

20,000 3897 N95 masks Gowns

1000+ Ambulances aeroclaved

#### **EDUCATION**

### 375 EMT STUDENTS 30 PARAMEDIC STUDENTS







#### Channel Radio **Total Talk Time Transmissions AMBOPS** 999,125 32d 19h 22m 59s ETAC1 1,040,266 39d 18h 21s ETAC2 2,066 2h 10m 44s **DENCARE** 101,769 3d 12h 34m 6s **GREEN1** 21,029 2d 2h 6m 49s

78d 6h 14m 59s

2,164,255





#### **DEN | Denver International Airport**

4067 1402
Patient Care Reports Transports



#### **Denver CARES**

1905 7420
AMBULANCE TRANSPORTS
REFERRALS



All photos were taken by Paramedic Division employees. Systems Volumes photo by Jake McCaig Paramedic photo by Julia Arellano Fleet photo by Heather Edwards Staffing photo by Rose Rivera COVID photos by Leigh Foster Command photo by Eric Gilles Communication Center photo by Tirza Redman Wildland photo courtesy of Chris Pattinson Bicycle photo by Julia Arellano DEN photo by Will Berry