Getting set up on Medicare Made Simple's Broker Connect

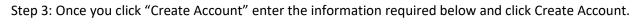
Medicare Made Simple offers you MMS Broker Connect for FREE. To access broker connect you must have at least 2 core Medicare carriers under the MMS & TLC Insurance Group umbrella. Getting registered is as simple as following the steps below.

Step 1: Go to <u>www.medicaremadesimpleonline.com</u> or <u>www.mmsonline.us</u> and click on the profile icon in the upper right corner of the page.



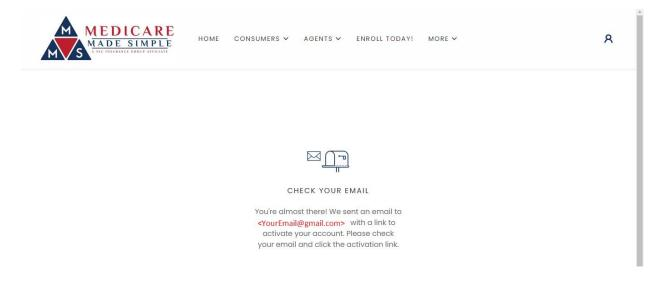
Step 2: If you have already set up an account... Login. If you already have an account and have forgotten your password, there is a password reset link on the login page. If you have not click create Account.





MEDICAR MADE SIMPI		8
	CREATE ACCOUNT	
	By creating an account, you may receive newsletters or promotions.	
	First name	
	Last name	
	Email	
	Phone (optional)	
	Already have an account? Sign in	_

Step 4: Once clicking "Create Account" you will get the screen below. You will need to go to the email you signed up with to activate your new account.

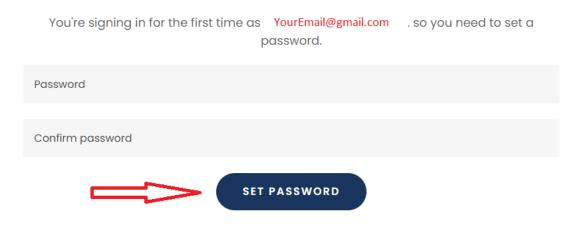


Step 5: Go to your email and click the activation link as seen below.

Activate your account for Medicare Made Simple $\ \ \ \ \ \ \ \ \ \ \ \ \ \ \ \ \ \ \$	€, ~			
Medicare Made Simple <donotreply@secureserver.net> To: You</donotreply@secureserver.net>	← ≪			
Hi Agent Thanks for creating an account with us. Please click the link below to activate your account and set a password. Activate account				
Once you create an account, you will be able to check out faster with your saved information, view your profile, bookings, and orders.				
If you did not create an account with us, please disregard this email.				
Thanks, Medicare Made Simple				
← Reply ← Forward				

Step 6: After clicking the activation link. You will be brought back to the MMS website. Here you will be prompted to set a password as seen below.

SET PASSWORD



MEDICARE MADE SIMPLE	HOME CONSUMERS 🗸 AGENTS 🗸 ENROLL TODAY! MORE 🗸	R		
HELLO Agent Smith				
Account	Account Created, Congrats!			
	Agent Smith			
	Email			
	YourEmail@gmail.com			
	Edit Profile			

Step 7: Once your password is set your MMS profile has been created.

Step 8: **DON'T PANIC.** Once your account has been created **we** need to activate your profile. You WILL get an access denied notice (below) when you try to access the Broker Connect portal until we give you access. This is a MANUAL process as each account request must be verified as this is not a public portal. Email <u>jayrayl@tlcinsurancegroup.com</u> and let us know you signed up for access, our webhosting system does not notify us a new account has been set up. If you don't notify us it will cause delays.

MEDICARE MADE SIMPLE	HOME CONSUMERS - AGENTS - ENROLL TODAY! MORE -	R
	Ţ	
	SORRY, YOU DON'T HAVE ACCESS.	
	You don't have permission to access this page. Please contact this site owner for access.	
	Back to site	

Step 9: Once we active your account you will have full access to Broker Connect. Through Broker Connect get quick access to our various platforms such as Smart Enroll, MyQuote, AgencyBloc, TLC Agent Hub, and JSA's ARC.



Broker Connect also brings many trainings, tools and resources together into one place. Browse though an archive of our training videos, view and download copies of our various MA grids and view upcoming events on the agent calendar. Also, check out the Resources section with quick links and instructions for carrier enrollment tools, provider lookups, supply ordering and carrier specific certifications. You can also access an archive of important documents and tools. Broker Connect is your one stop shop to keep you connected.

