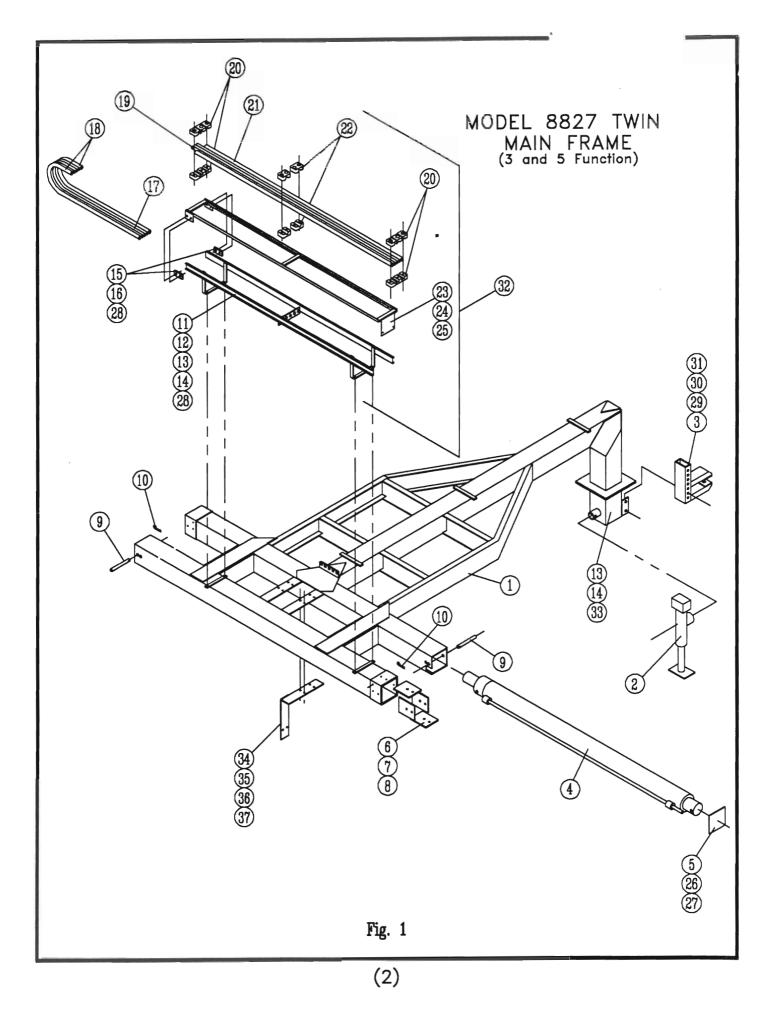


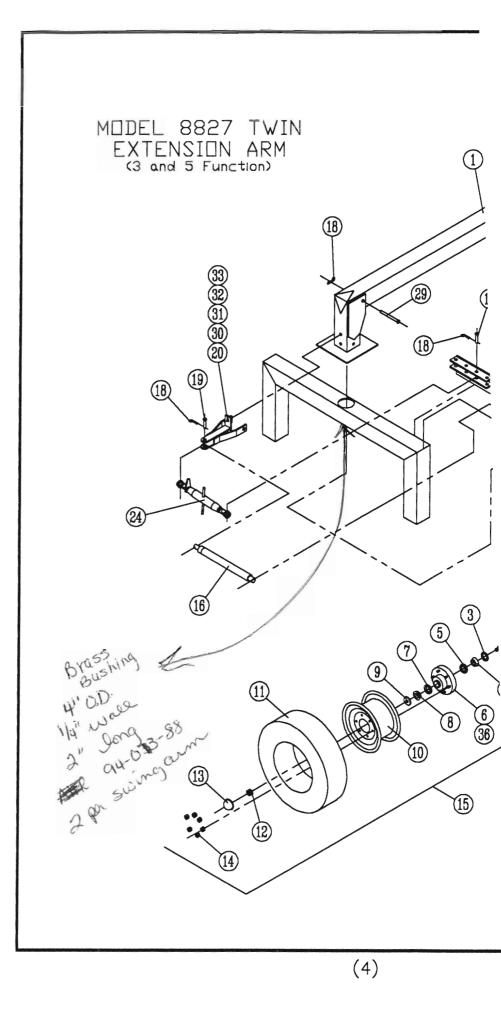
CONTENTS

MAIN FRAME
EXTENSION ARMS
BASKET ADAPTER, HANGER & LIFT 6
HUB & STAR ASSEMBLY
BASKET FRAME, GUARDS & STRIPPER BARS
BOTTOM RACK HYDRAULIC SCHEMATIC
TOP RACK HYDRAULIC SCHEMATIC
SPOOL & CHECK VALVE HYDRAULIC LINE ROUTING
BASKET HANGER & DRIVE MOTOR HYDRAULIC LINE ROUTING (5 func) 18
FLOW CONTROL VALVE
BASKET HANGER & DRIVE MOTOR HYDRAULIC LINE ROUTING (3 func) 20
CONTROL BOX
MAIN CYLINDER
LIFT CYLINDER
SWING CYLINDER
GAUGE WHEEL
INDEX



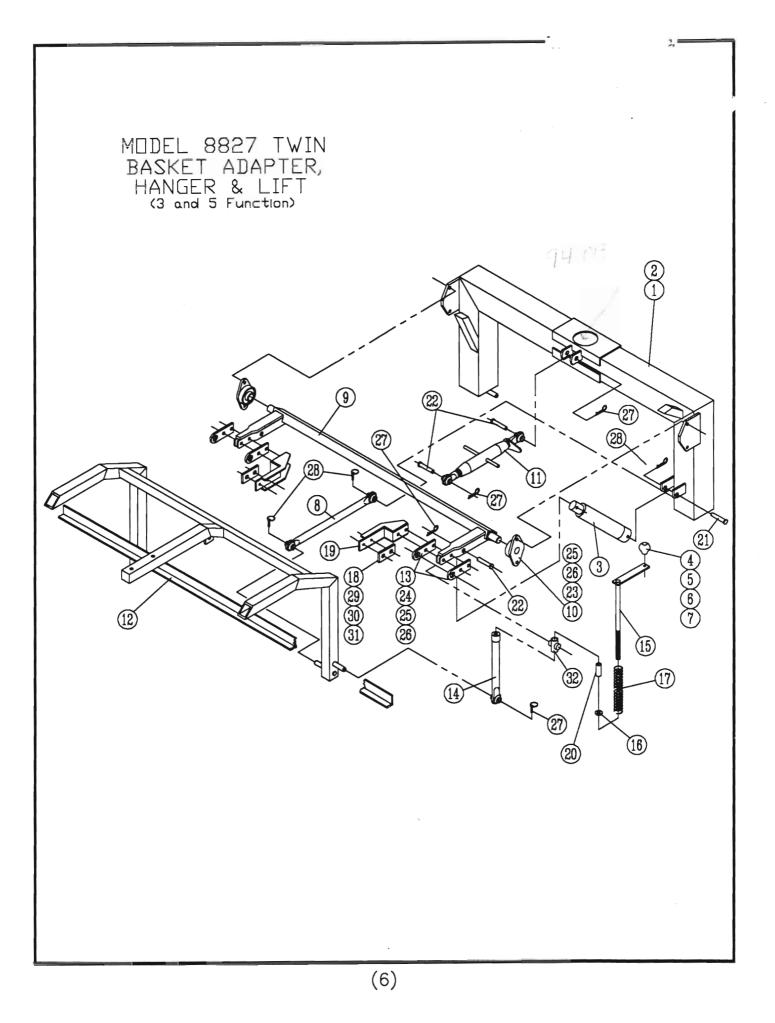
Main Frame Assembly

				No.	Req'd.
Ref. No	. Allen No.	Harrell No.	Description	3 Function	5 Functior
1	82100	85-012-88	Main Frame	1	1
2	77115	79-040-88	Jack Stand	1	1
3	76108	85-026-88	Double Lip Hitch	1	1
4	82561	79-007-88	Main Cylinder 1992 & Before	2	2
		79-113-88	Telescoping Cylinder 1993	2	2
5	81114	93-018-88	End Cap	2	2
6	81125	79-003-88	Poly Slide Bearing	8	8
7		2814-1004	Cap Screws 5/16UNC x 1/2"	16	16
8		1412-1000	Hex Lock Nut 5/16UNC	16	16
9	81207	79-086-88	Clevis Pin 3/4" x 6 1/2"	2	2
10	81206	79-043-06	Hair Pin Clip	4	4
11	87313	85-009-88	Guide Rail Right Extension	2	2
12		2814-0810	Cap Screws 1/4UNC x 1"	8	8
13		85-050-88	Lower Hitch Tube	1	1
14		2816-2420	Hex Head Bolt 3/4UNC x 2"	4	4
15	81146	79-001-88	Poly Slide Bearing	4	4
16		1412-0806	Flat Head Screws 1/4UNC x 3/4UNC	8	8
17	87661-A	79-041-88	Hose Ass'y 51" OAL - AR-17	1	6
18	87661-B	79-015-88	Hose Ass'y 51" OAL - AR-17	2	4
19	81155	84-021-88	Tubing 3/8" x 75 1/2"	2	6
20	76389	79-016-88	Tubing Clamp 3/8"	6	18
21	81166	84-022-88	Tubing 1/2" x 75 1/2"	4	4
22	76390	79-012-88	Tubing Clamp 1/2"	12	12
23	82105	85-028-88	Tubing Rack	2	2
24		2814-0804	Cap Screws 1/4UNC x 1/2"	4	4
25		1702-0800	Flat Washers 1/4"	4	4
26		2814-0806	Cap Screw 1/4UNC x 3/4UNC	4	4
27		1702-0800	Flat Washer 1/4" SAE	4	4
28		1412-0800	Hex Lock Nut 1/4UNC	15	15
29		2816-2060	Cap Screw 5/8UNC x 6"	2	2
30		1412-2000	Hex Lock Nut 5/8UNC	2	2
31		1702-2000	Flat Washer 5/8" SAE	2	2
32	82101	84-002-88	Rack Ass'y. (includes items 11-28)		1
33		1412-2400	Hex Lock Nut 3/4UNC	4	4
34		85-040-88	Check Valve Mount	1	1
35		2816-1254	Hex Head Bolt 3/8UNC x 5 1/2"	2	2
36		1412-1200	Hex Lock Nut 3/8UNC	2	2
37			Flat Washer 3/8" SAE	2	2

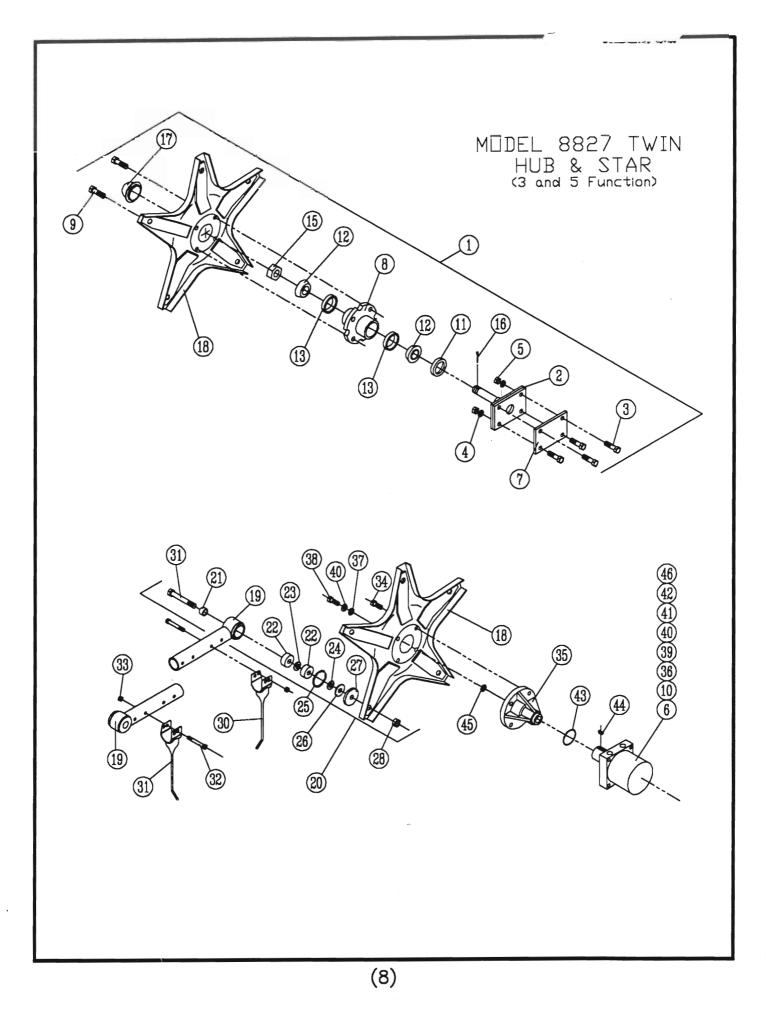


Extension Arm Assembly

			· · · · · · · · · · · · · · · · · · ·	No.	Req'd.
Ref. No.	Allen No.	Harrell No.	Description	3 Function	5 Function
1	87200	85-015-88	Extension Arm	2	2
2	81216	96-004-88	Spindle Shaft	4	4
3	81222	77-017-88	Seal	4	4
4	81233	77-018-88	Rear Bearing	4	4
5	81220	77–019–88	Rear Race	4	4
6	81218	77–020–88	6 Bolt Hub With Bolts, & Race	4	4
7	76224	77-021-88	Front Race	4	4
8	76222	77–008–02	Outer Bearing	4	4
9	81224	77-040-88	Special Flat Washer	4	4
10	81235	79-017-88	6 Hole Wheel	4	4
11	81236	19-018-88	Tire (7.50 x 15 Smooth)	4	4
12	81217	77-023-88	Castell Nut	4	4
13	81234	77-026-88	Hub Cap	4	4
14	81223	77-024-88	Lug Nuts	24	24
15	81215	84-008-88	Hub Ass'y.(includes items 2–9 & 12–14)	4	4
16	81501	79-020-88	Cylinder 1992 & Before		2
		79-115-88	Cylinder 1993		2
17	81366	79-079-88	Clevis Pin 5/8" x 2 1/4"		2
18	81522	79-043-06	Hair Pin Clip		-4
19	81507	79-080-88	Clevis Pin 3/4" x 2 3/4"	4	2
20	87001	85-016-88	Swing Cylinder Rear Mount	2	2
21	81125	79-003-88	Poly Slide Bearing	8	8
22		2814-1004	Cap Screws 5/16UNC x 1/2"	16	16
23		1412-1000	Hex Lock Nut 5/16UNC	16	16
24	76188	79-022-88	Angle Adjusting Arm	2	
25	87201	85-007-88	Right Hand Lower Axle	1	1
26	87201	85-006-88	Left Hand Lower Axle	1	1
27	87002	85-017-88	Swing Cylinder Front Mount		2
28	87003	85-039-88	Adjustng Arm Front Mount	2	
29		79-087-88	Pin 3/4" x 6"	2	2
30		2816-2460	Hex Head Bolt 5/8UNC x 6"	2	2
31		2816-2064	Hex Head Bolt 5/8UNC x 6 1/2"	2	2
32		1412-2000	Hex Lock Nut 5/8UNC	4	4
33		1702-2000	Flat Washer 5/8"	8	8
34		2816-1234	Hex Head Bolt 3/8UNC x 3 1/2"	4	4
35 I		1412-1200	Hex Lock Nut 3/8UNC	4	4
36	81238	77-025-88	Stud	6	6



			Description	3 Function	Req'd.
	Allen No.	Harrell No.		3 Function	
1	87004		Left Hand Swing Arm	1	1
2	05104	85-014-88	Right Hand Swing Arm	2	2
3	85124		Lift Cylinder 1992 & Before	2	2
4	77005	79-114-88	Lift Cylinder 1993 Crank Knob	4	4
	77035	79-024-88	Cap Screws 3/8UNC × 2 1/4"	4	4
5		2814-1222	Flat Washers 3/8" SAE	4	4
6		1702-1200		4	4
7	05000	1412-1200	Hex Lock Nut 3/8UNC Bottom Basket Standoff	4	4
8	85009	85-029-88		2	2
9	85010	85-011-88	Basket Pivot Bar	4	4
10	77102-A	79-025-88 79-022-88	Two Bolt Flange Bearing	2	2
11	76188		Angle Adjusting Arm	2	2
12	85011	85-001-88	Basket Adapter	4 set	_ 4 set
13	76190	98-039-88	Guide Mounts	4 Set 4	4 Set 4
14	87005	85-030-88	Ground Pressure Adjusting Arm	4	4
15	87006	85-008-88	Crank Arm 17"		
16		79-126-88	Flat Washer 3/4" Narrow	4	4 4
17	77042	79-028-88	Spring	4	
18	87304	79-002-88	Poly Slide Bearing	4	4 4
19	87305	85-021-88	Basket Adapter Guide		
20		77-066-88	Nylon Bushing	4	4
21		79-082-88	Clevis Pin 3/4" x 3 3/4"	2	2
22		79-081-88	Clevis Pin 3/4" x 3"	6	6
23		2816-1620	Cap Screw 1/2UNC × 2"	8	8
24		2816-1634	Cap Screw 1/2UNC × 3 1/2"	8	8
25		1412-1600	Hex Lock Nut 1/2UNC	16	16
26		1702-1600	Flat Washers 1/2' SAE	16	16
27	81522	79-043-06	Hair Pin Clip	8	8
28		79-045-06	Lynch Pin	12	12
29		0315-1414	Plow Bolt 7/16" x 1 1/2"	8	8
30		1702-1400	Flat Washer 7/16' SAE	8	8
31		1412-1400	Hex Lock Nut 7/16UNC	8	8
32		77-065-88	Adjusting Rod Guide	4	4
1			5 MM-045-884 MM-061 M6191 M639	0-88	
	769	1-011	5 11-045 00 T M1-30	72	
1 .	201 00	83 01	76191	the Ban	
1,	1-00	27-88	Guell	any an	and)
	1		Guld		
		1			
			1		
		14 0	Bar h		



Hub & Star Assembly

No. Req'd

				No.	Req'd.
Ref. No.	Allen No.	Harrell No.	Description	3 Function	5 Functio
1	77127	84-004-88	Hub Ass'y, (inc. items 2-17 exc. 14) @	Ator 292	2
DEAD	11 92	84-008-88	Hub Ass'y. (Inc. items 2–17 exc. 14)	2	2
2	77128	85-033-88	Hub Spindle 1992 & After	2	2
	77128	85-051-88	Hub Spindle Prior to 1992	2	2
3		2816-1620	Cap Screws 1/2UNC x 2"	8	8
4		1602-1600	Lock Washers 1/2" SAE	8	8
5		1412-1600	Hex Lock Nut 1/2UNC	8	8
6	87308	72-007-88	White Motor Seal Kit	1	1
7	77129	98-035-88	Hub Backing Plate	2	2
8	77014	77-041-88	Hub with Cups 1992 & After	2	2
		77-070-88	Hub with Cups Prior to 1992	2	2
9	77015	77-013-02	Hub Bolt	8	8
10	Co	79-110-08	White Motor Drive Shaft 79-039-88	1	1
11	77016	77-044-88	Seal	2	2
12	77077	77-045-88	Bearing	4	4
13	77017	77-046-88	Race (pressed in hub)	4	4
14		2836-2434 -	Hex Head Bolt 3/4UNF x 3 1/2"	20	20
15	77057	77-048-88	Spindle Nut	2	2
16	77085	77-049-88	Cotter Pin 1/8" x 2"	2	2
17	77058	77-050-88	Hub Cap	2	2
18	77111	85-031-88	Star w/o	4	4
19	81,417	85-032-88	Star 010 Tine Bar 84-010-58 Bearing & Bolt Ass'v. (Items 14,21-29)	10	10
19 0020	7/067	84-005-88	Bearing & Bolt Ass'y. (Items 14,21-29)	20	20
21771	81417 77067	94-021-88 -	-Bushing	20	20
22	77069	77-052-88	Sealed Roll Bearing	40	40
23	77070	77-05-88	Shim 77-054-88	20	20
24	77071	77-064-88	Spacer	20	20
25	77072	77-055-88	Snap Ring	20	20
26	77073	77-067-88	Snap Ring Heavy Washer (1102-2400 on Principal)	20	20
27	77074	77-056-88	Shield	20	20
28	77082	1432-2400	3/4UNF Stover Lock Nut	20	20
29	87306	92-003-88	Plastic Motor Guard Discontinued After 1992	2	2
30	78020	79-026-88	Tine, R.H. (import)	110	110
		79-109-88	Tine, R.H. (domestic)	110	110

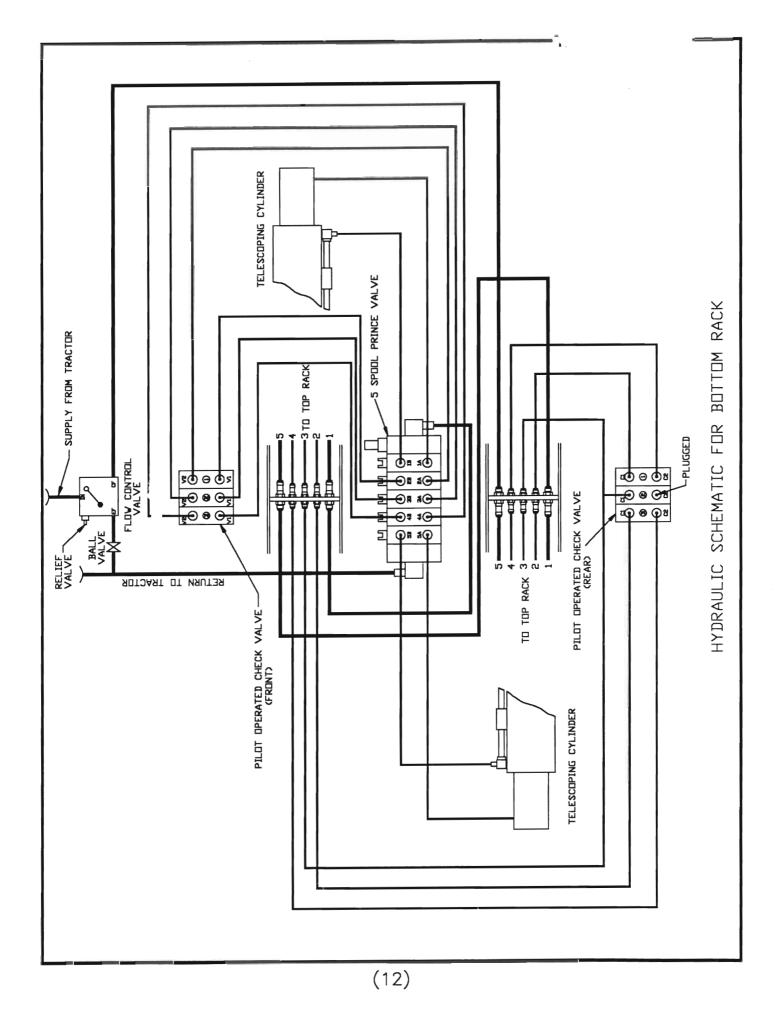
96-022 88 time Var Head

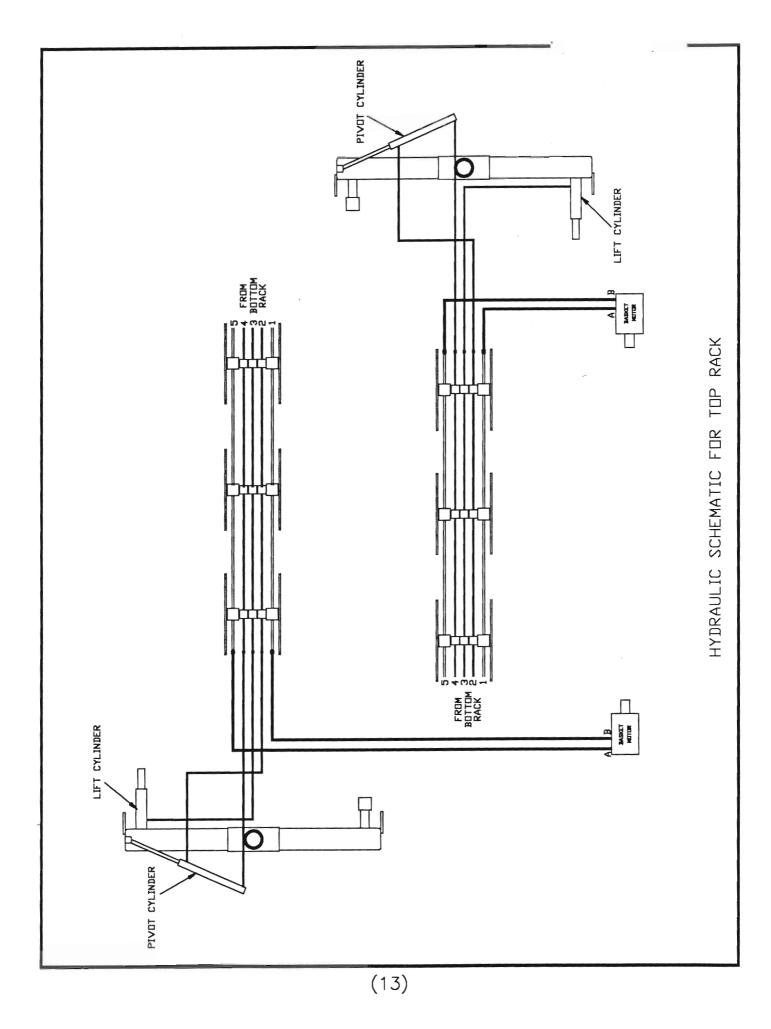
(Cont'd.)

	Hub & Star Assembly (Cont'd.)							
			Description		Req'd.			
	Allen No.	Harrell No.	Description		5 Function			
31	78120	79-030-88	Tine, L.H. (import)	110	110			
		79-110-88	Tine, L.H. (domestic)	110	110			
32		2816-1224	Cap Screws 3/8UNC x 2 1/2" Gr 5	220	220			
33		1412-1200	Lock Nuts 3/8UNC	220	220			
34	77112	77-013-02	Drive Hub Bolt 1/2UNF	8	8			
35	87307	79-031-88	Drive Hub Bolt 1/2UNF Drive Hub = 82401 - 20088 add Key wa	J 2	2			
36	81433	79-032-88	Drive Motor (Standard)	2	2			
37		1702-2000	Flat Washer 5/8"	2	2 2			
38		2836-2012	Cap Screw 5/8UNF x 1 1/4"	2	2			
39		2816-1624	Cap Screw 1/2UNC x 2 1/2' Gr 5	8	8			
40		1602-2000	Lock Washer 5/8' SAE	2	2			
41		1412-1600	Hex Lock Nut 1/2UNC	8	8			
42	87311	79-033-88	Drive Motor Green Chop	2	2			
43	16011-A1	79-034-88	Wire Ring	2	2			
44	1/4×5/16	79-035-88	Rectangle Key	2	2			
45 46	87312 87309	79-036-88 79-038-88	Shim (as needed) 9 1-050-58 pacer White Motor Thrust Bearing Used #3	2	2			

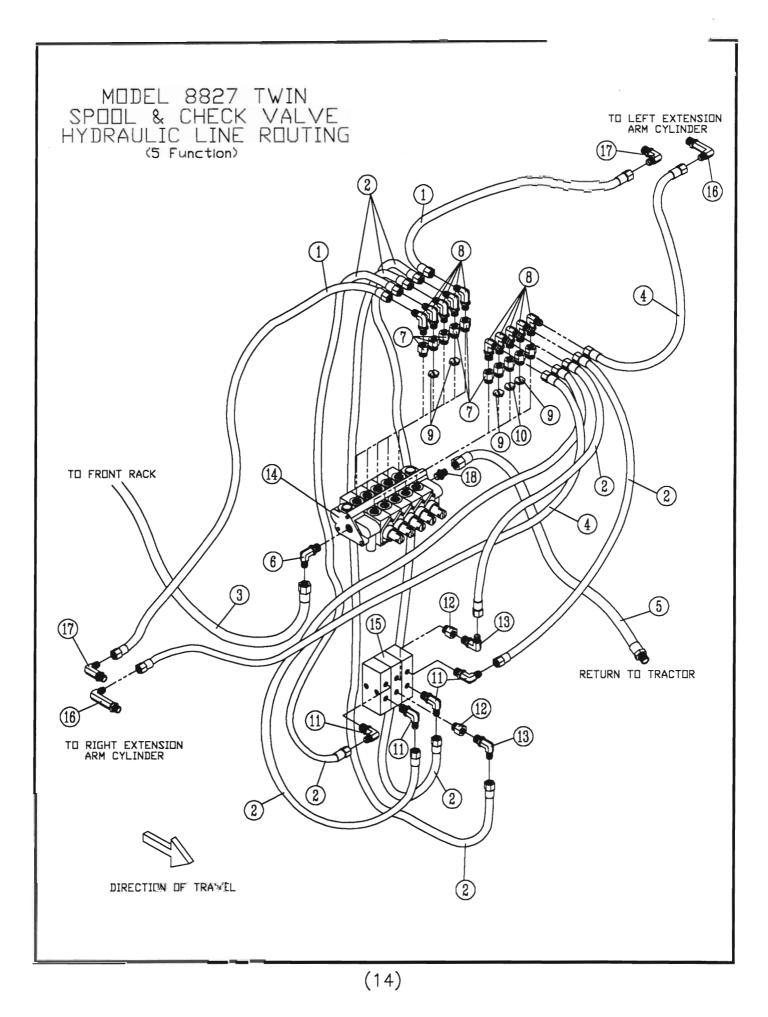
l

Image: space spa]	MDDEL 8827 TWIN BASKET FRAME, GUARDS AND STRIPPER BARS (3 and 5 Function) (1) (1) (1) (1) (1) (1) (1) (1) (1) (1						
No. Req'd. No. Req'd. Ref. No. Allen No. Harrell No. Description 3 Function 5 Function 1 78242 85-034-88 Right Hand Basket Frame 1 1 2 78342 85-035-88 Left Hand Basket Frame 1 1 3 78016 92-005-88 Hand Front Guard Left 1 1 4 78116 92-008-88 Hand Rear Guard Fight 1 1 5 2814-1616 Cap Screw 1/2UNC x 1 3/4' 8 8 6 1702-1600 Flat Washer 1/2' SAE 8 8 7 1412-1600 Hex Lock Nut 1/2UNC 8 8 8 82404 85-036-88 Right Hand Guard Brace 1 1 9 82405 85-037-88 Left Hand Guard Brace 1 1 10 0514-1220 Carriage Bolt 3/8UNC x 1 1/2' 2 2 2 11 2814-1214 Cap Screw 3/8UNC x 1 1/2' 2 2 2 11 2814-1214 Cap Screw 3/8UNC x 1 1/2' 2 2 </td <td></td> <td>5)</td> <td></td> <td></td> <td></td> <td>515</td>		5)				515		
Ref. No.Allen No.Harrell No.Description3 Function5 Function17824285-034-88Right Hand Basket Frame1127834285-035-88Left Hand Basket Frame1137801692-005-88Hand Front Guard Left1147811692-008-88Hand Rear Guard Left1152814-1616Cap Screw 1/2UNC x 1 3/4'8861702-1600Flat Washer 1/2'SAE8871412-1600Hex Lock Nut 1/2UNC88888240485-036-88Right Hand Guard Brace1198240585-037-88Left Hand Guard Brace11100514-1220Carriage Bolt 3/8UNC x 2'22112814-1214Cap Screw 3/8UNC x 1 1/2'22121702-1200Flat Washer 3/8' SAE44131412-1200Hex Lock Nut 3/8UNC441493-081-88Flat Spacer44157801792-009-88Hand Rear Guard Left11167811792-006-88Hand Stripper Bar Left1111187811896-021-88Hand Stripper Bar Left1111191412-2000Flat Washer 5/8' SAE4444201702-2000Flat Washer 5/8' SAE4444218147172-004-88Stripper Bar Support Group22		7) .6)		(17)(19)(20)(18)				
$ \begin{array}{c ccccccccccccccccccccccccccccccccccc$	Ref. No.	Allen No.	Harrell No.	Description	1			
37801692-005-88Hand Front Guard Leff1147811692-008-88Hand Rear Guard right1152814-1616Cap Screw 1/2UNC x 1 3/4'8861702-1600Flat Washer 1/2' SAE8871412-1600Hex Lock Nut 1/2UNC8888240485-036-88Right Hand Guard Brace1198240585-037-88Left Hand Guard Brace11100514-1220Carriage Bolt 3/8UNC x 2'22112814-1214Cap Screw 3/8UNC x 1 1/2'22121702-1200Flat Washer 3/8' SAE44131412-1200Hex Lock Nut 3/8UNC441493-081-88Flat Spacer44157801792-009-88Hand Front Guard Fright11167811792-006-88Hand Stripper Bar Left1111177801896-023-88Hand Stripper Bar Left1111187811896-021-88Hand Stripper Bar Left1111191412-2000Flat Washer 5/8' SAE4444201702-2000Flat Washer 5/8' SAE4444218147172-004-88Stripper Reinforcing Bar22228147293-035-88Stripper Reinforcing Bar222237703379-076-88'U' Bolt (large)22224<	1	78242	85-034-88	Right Hand Basket Frame		1		
47811692-008-88Hand Rear Guard right1152814-1616Cap Screw 1/2UNC x 1 3/4"8861702-1600Flat Washer 1/2" SAE8871412-1600Hex Lock Nut 1/2UNC8888240485-036-88Right Hand Guard Brace1198240585-037-88Left Hand Guard Brace11100514-1220Carriage Bolt 3/8UNC x 2"22112814-1214Cap Screw 3/8UNC x 1 1/2"22121702-1200Flat Washer 3/8" SAE44131412-1200Hex Lock Nut 3/8UNC441493-081-88Flat Spacer44157801792-009-88Hand Stripper Bar Left1111167811792-006-88Hand Stripper Bar right1111177801896-023-88Hand Stripper Bar right1111191412-2000Hex Lock Nut 5/8UNC4444201702-2000Flat Washer 5/8" SAE4444218147172-004-88Stripper Bar Support Group (Includes Items 22-25)22228147293-035-88Stripper Reinforcing Bar22237703379-076-88'U' Bolt (large)222247703479-077-88'U' Bolt (small)22222		78342	85-035-88		1	1		
52814-1616Cap Screw 1/2UNC x 1 3/4"8861702-1600Flat Washer 1/2" SAE8871412-1600Hex Lock Nut 1/2UNC8888240485-036-88Right Hand Guard Brace1198240585-037-88Left Hand Guard Brace11100514-1220Carriage Bolt 3/8UNC x 2"22112814-1214Cap Screw 3/8UNC x 1 1/2"22121702-1200Flat Washer 3/8" SAE44131412-1200Flat Spacer441493-081-88Flat Spacer44157801792-009-88Hand Rear Guard Left11167811792-008-88Hand Stripper Bar Left1111187811896-021-88Hand Stripper Bar Left1111191412-2000Flat Washer 5/8" SAE4444201702-2000Flat Washer 5/8" SAE44444218147172-004-88Stripper Bar Support Group22228147293-035-88Stripper Reinforcing Bar222237703379-076-88<'U' Bolt (large)	3	78016	92-005-88	, Hand Front Guard Leff	1	1		
61702-1600Flat Washer 1/2' SAE8871412-1600Hex Lock Nut 1/2UNC8888240485-036-88Right Hand Guard Brace1198240585-037-88Left Hand Guard Brace1110 $0514-1220$ Carriage Bolt 3/8UNC x 2'2211 $0514-1220$ Carriage Bolt 3/8UNC x 1 1/2'2212 $1702-1200$ Flat Washer 3/8' SAE4413 $1412-1200$ Flat Washer 3/8' SAE441493-081-88Flat Spacer44157801792-009-88Hand Rear Guard Left11167811792-006-88Hand Stripper Bar Left111177801896-023-88Hand Stripper Bar Left1111187811896-021-88Hand Stripper Bar Left1111191412-2000Flat Washer 5/8' SAE4444201702-2000Flat Washer 5/8' SAE4444218147172-004-88Stripper Bar Support Group22228147293-035-88Stripper Reinforcing Bar22237703379-076-88'U' Bolt (large)22247703479-077-88'U' Bolt (small)2222		78116	92-008-88	Hand Rear Guard right	1	1		
88240485-036-88Right Hand Guard Brace1198240585-037-88Left Hand Guard Brace11100514-1220Carriage Bolt 3/8UNC x 2'22112814-1214Cap Screw 3/8UNC x 1 1/2'22121702-1200Flat Washer 3/8' SAE44131412-1200Hex Lock Nut 3/8UNC441493-081-88Flat Spacer44157801792-009-88Hand Rear Guard Left11167811792-006-88Hand Stripper Bar keft111177801896-023-88Hand Stripper Bar keft1111187811896-021-88Hand Stripper Bar right1111191412-2000Flat Washer 5/8' SAE4444201702-2000Flat Washer 5/8' SAE4444218147172-004-88Stripper Bar Support Group (Includes Items 22-25)22228147293-035-88Stripper Reinforcing Bar22237703379-076-88'U' Bolt (large)22247703479-077-88<'U' Bolt (small)	5		2814-1616	Cap Screw 1/2UNC x 1 3/4"	8	8		
88240485-036-88Right Hand Guard Brace1198240585-037-88Left Hand Guard Brace11100514-1220Carriage Bolt 3/8UNC x 2'22112814-1214Cap Screw 3/8UNC x 1 1/2'22121702-1200Flat Washer 3/8' SAE44131412-1200Hex Lock Nut 3/8UNC441493-081-88Flat Spacer44157801792-009-88Hand Rear Guard Left11167811792-006-88Hand Stripper Bar Left111177801896-023-88Hand Stripper Bar Left1111187811896-021-88Hand Stripper Bar right1111191412-2000Flat Washer 5/8' SAE4444201702-2000Flat Washer 5/8' SAE4444218147172-004-88Stripper Bar Support Group (Includes Items 22-25)22228147293-035-88Stripper Reinforcing Bar22237703379-076-88'U' Bolt (large)22247703479-077-88<'U' Bolt (small)	6		1702-1600	Flat Washer 1/2" SAE	8	8		
98240585-037-88Left Hand Guard Brace1110 $0514-1220$ Carriage Bolt 3/8UNC x 2"2211 $2814-1214$ Cap Screw 3/8UNC x 1 1/2"2212 $1702-1200$ Flat Washer 3/8" SAE4413 $1412-1200$ Flat Washer 3/8" SAE4414 $93-081-88$ Flat Spacer4415 78017 $92-009-88$ $-$ Hand Rear Guard Left1116 78117 $92-006-88$ $-$ Hand Stripper Bar Left11117 78018 $96-023-88$ $-$ Hand Stripper Bar Left111118 78118 $96-021-88$ Hand Stripper Bar Left111119 $1412-2000$ Flat Washer $5/8$ " SAE444420 $1702-2000$ Flat Washer $5/8$ " SAE444421 81471 $72-004-88$ Stripper Bar Support Group2222 81472 $93-035-88$ Stripper Reinforcing Bar2223 77033 $79-076-88$ <'U' Bolt (large)	7		1412-1600	Hex Lock Nut 1/2UNC	8	8		
98240585-037-88Left Hand Guard Brace1110 $0514-1220$ Carriage Bolt 3/8UNC x 2"2211 $2814-1214$ Cap Screw 3/8UNC x 1 1/2"2212 $1702-1200$ Flat Washer 3/8" SAE4413 $1412-1200$ Flat Washer 3/8" SAE4414 $93-081-88$ Flat Spacer4415 78017 $92-009-88$ $-$ Hand Rear Guard Left1116 78117 $92-006-88$ $-$ Hand Stripper Bar Left11117 78018 $96-023-88$ $-$ Hand Stripper Bar Left111118 78118 $96-021-88$ Hand Stripper Bar Left111119 $1412-2000$ Flat Washer $5/8$ " SAE444420 $1702-2000$ Flat Washer $5/8$ " SAE444421 81471 $72-004-88$ Stripper Bar Support Group2222 81472 $93-035-88$ Stripper Reinforcing Bar2223 77033 $79-076-88$ <'U' Bolt (large)	8	82404	85-036-88	Right Hand Guard Brace	1	1		
100514-1220Carriage Bolt 3/8UNC $\times 2'$ 22112814-1214Cap Screw 3/8UNC $\times 1 1/2'$ 22121702-1200Flat Washer 3/8' SAE44131412-1200Hex Lock Nut 3/8UNC441493-081-88Flat Spacer44157801792-009-88Hand Rear Guard Left11167811792-006-88Hand Front Guardright11177801896-023-88Hand Stripper Bar Left1111187811896-021-88Hand Stripper Bar right1111191412-2000Hex Lock Nut 5/8UNC4444201702-2000Flat Washer 5/8' SAE4444218147172-004-88Stripper Bar Support Group (Includes Items 22-25)22228147293-035-88Stripper Reinforcing Bar22237703379-076-88<'U' Bolt (large)		82405	85-037-88	-	1	1		
11 $2814-1214$ Cap Screw 3/8UNC x 1 1/2"2212 $1702-1200$ Flat Washer 3/8" SAE4413 $1412-1200$ Hex Lock Nut 3/8UNC4414 $93-081-88$ Flat Spacer441578017 $92-009-88$ Hand Rear Guard Left111678117 $92-006-88$ Hand Front Guardright111778018 $96-023-88$ Hand Stripper Bar Left11111878118 $96-021-88$ Hand Stripper Bar right111119 $1412-2000$ Hex Lock Nut $5/8UNC$ 444420 $1702-2000$ Flat Washer $5/8'$ SAE444421 81471 $72-004-88$ Stripper Bar Support Group (includes items $22-25$)2222 81472 $93-035-88$ Stripper Reinforcing Bar22223 77033 $79-076-88$ 'U' Bolt (large)22224 77034 $79-077-88$ 'U' Bolt (small)2222			0514-1220	Carriage Bolt 3/8UNC x 2"	2	2		
12 1702-1200 Flat Washer 3/8' SAE 4 4 13 1412-1200 Hex Lock Nut 3/8UNC 4 4 14 93-081-88 Flat Spacer 4 4 15 78017 92-009-88 Hand Rear Guard Left 1 1 16 78117 92-006-88 Hand Front Guard right 1 1 17 78018 96-023-88 Hand Stripper Bar Left 11 11 11 18 78118 96-021-88 Hand Stripper Bar right 11 11 11 19 1412-2000 Hex Lock Nut 5/8UNC 44 44 20 1702-2000 Flat Washer 5/8' SAE 44 44 21 81471 72-004-88 Stripper Bar Support Group (Includes Items 22-25) 2 2 22 81472 93-035-88 Stripper Reinforcing Bar 2 2 2 23 77033 79-076-88 'U' Bolt (large) 2 2 2 24 77034 79-077-88 'U' Bolt (small) 22 22 22 <td>11</td> <td></td> <td></td> <td></td> <td>2</td> <td>2</td>	11				2	2		
13 1412-1200 Hex Lock Nut 3/8UNC 4 4 14 93-081-88 Flat Spacer 4 4 15 78017 92-009-88 Hand Rear Guard Left 1 1 16 78117 92-006-88 Hand Front Guard right 1 1 17 78018 96-023-88 Hand Stripper Bar Left 11 11 11 18 78118 96-021-88 Hand Stripper Bar right 11 11 11 19 1412-2000 Hex Lock Nut 5/8UNC 44 44 20 1702-2000 Flat Washer 5/8' SAE 44 44 21 81471 72-004-88 Stripper Bar Support Group (includes items 22-25) 2 2 22 81472 93-035-88 Stripper Reinforcing Bar 2 2 23 77033 79-076-88 'U' Bolt (large) 2 2 24 77034 79-077-88<'U' Bolt (small)	12			· ·				
14 93-081-88 Flat Spacer 4 4 15 78017 92-009-88 Hand Rear Guard Left 1 1 16 78117 92-006-88 Hand Front Guard right 1 1 17 78018 96-023-88 Hand Stripper Bar Left 11 11 11 18 78118 96-021-88 Hand Stripper Bar right 11 11 11 19 1412-2000 Hex Lock Nut 5/8UNC 44 44 20 1702-2000 Flat Washer 5/8' SAE 44 44 21 81471 72-004-88 Stripper Bar Support Group (Includes Items 22-25) 2 2 22 81472 93-035-88 Stripper Reinforcing Bar 2 2 23 77033 79-076-88 'U' Bolt (large) 2 2 24 77034 79-077-88 'U' Bolt (small) 22 22	13		1412-1200					
15 78017 92-009-88 Hand Rear Guard Left 1 1 16 78117 92-006-88 Hand Front Guard right 1 1 17 78018 96-023-88 Hand Stripper Bar Left 11 11 11 18 78118 96-021-88 Hand Stripper Bar right 11 11 11 19 1412-2000 Hex Lock Nut 5/8UNC 44 44 20 1702-2000 Flat Washer 5/8' SAE 44 44 21 81471 72-004-88 Stripper Bar Support Group (includes items 22-25) 2 2 22 81472 93-035-88 Stripper Reinforcing Bar 2 2 23 77033 79-076-88 'U' Bolt (large) 2 2 24 77034 79-077-88 'U' Bolt (small) 22 22	14		93-081-88	Flat Spacer				
16 78117 92-006-88 Hand Front Guard 11 1 17 78018 96-023-88 Hand Stripper Bar Left 11 11 18 78118 96-021-88 Hand Stripper Bar right 11 11 19 1412-2000 Hex Lock Nut 5/8UNC 44 44 20 1702-2000 Flat Washer 5/8' SAE 44 44 21 81471 72-004-88 Stripper Bar Support Group (includes items 22-25) 2 2 22 81472 93-035-88 Stripper Reinforcing Bar 2 2 2 23 77033 79-076-88 'U' Bolt (large) 2 2 2 24 77034 79-077-88 'U' Bolt (small) 22 22	15	78017	92-009-88	Hand Rean Guard Left				
17 78018 96-023-88 Hand Stripper Bar Left 11 11 18 78118 96-021-88 Hand Stripper Bar right 11 11 19 1412-2000 Hex Lock Nut 5/8UNC 44 44 20 1702-2000 Flat Washer 5/8' SAE 44 44 21 81471 72-004-88 Stripper Bar Support Group (Includes Items 22-25) 2 2 22 81472 93-035-88 Stripper Reinforcing Bar 2 2 23 77033 79-076-88 'U' Bolt (large) 2 2 24 77034 79-077-88 'U' Bolt (small) 22 22	16	78117	92-006-88	Hand Front Guard - right	1			
18 78118 96-021-88 Hand Stripper Bar right 11 11 19 1412-2000 Hex Lock Nut 5/8UNC 44 44 20 1702-2000 Flat Washer 5/8' SAE 44 44 21 81471 72-004-88 Stripper Bar Support Group (includes items 22-25) 2 2 22 81472 93-035-88 Stripper Reinforcing Bar 2 2 23 77033 79-076-88 'U' Bolt (large) 2 2 24 77034 79-077-88 'U' Bolt (small) 22 22	17	78018	96-023-88	Hand Stripper Bar Left	11	11		
19 1412-2000 Hex Lock Nut 5/8UNC 44 44 20 1702-2000 Flat Washer 5/8' SAE 44 44 21 81471 72-004-88 Stripper Bar Support Group 2 2 22 81472 93-035-88 Stripper Reinforcing Bar 2 2 23 77033 79-076-88 'U' Bolt (large) 2 2 24 77034 79-077-88 'U' Bolt (small) 22 22	18	78118	96-021-88	Hand Stripper Barright	11			
20 1702-2000 Flat Washer 5/8' SAE 44 44 21 81471 72-004-88 Stripper Bar Support Group 2 2 22 81472 93-035-88 Stripper Reinforcing Bar 2 2 23 77033 79-076-88 'U' Bolt (large) 2 2 24 77034 79-077-88 'U' Bolt (small) 22 22	19		1412-2000					
21 81471 72-004-88 Stripper Bar Support Group (includes items 22-25) 2 2 2 22 81472 93-035-88 Stripper Reinforcing Bar 2 2 23 77033 79-076-88 'U' Bolt (large) 2 2 24 77034 79-077-88 'U' Bolt (small) 22 22	20		1702-2000	Flat Washer 5/8' SAE	44			
22 81472 93-035-88 Stripper Reinforcing Bar 2 2 23 77033 79-076-88 'U' Bolt (large) 2 2 24 77034 79-077-88 'U' Bolt (small) 22 22	21	81471	72-004-88	Stripper Bar Support Group				
23 77033 79-076-88 "U" Bolt (large) 2 2 24 77034 79-077-88 "U" Bolt (small) 22 22						1		
23 77033 79-076-88 "U" Bolt (large) 2 2 24 77034 79-077-88 "U" Bolt (small) 22 22	22	81472	93-035-88	Stripper Reinforcing Bar	2	2		
24 77034 79-077-88 "U" Bolt (small) 22 22	23	77033	79-076-88			2		
	24	77034	79-077-88	-	22			
23 1412-1000 LOCK Nuts 5/16" NU 4 4	25		1412-1000	Lock Nuts 5/16" NC	4	4		
26 1412-0800 Hex Lock Nut 1/4UNC 44 44	26		1412-0800	Hex Lock Nut 1/4UNC	44	44		

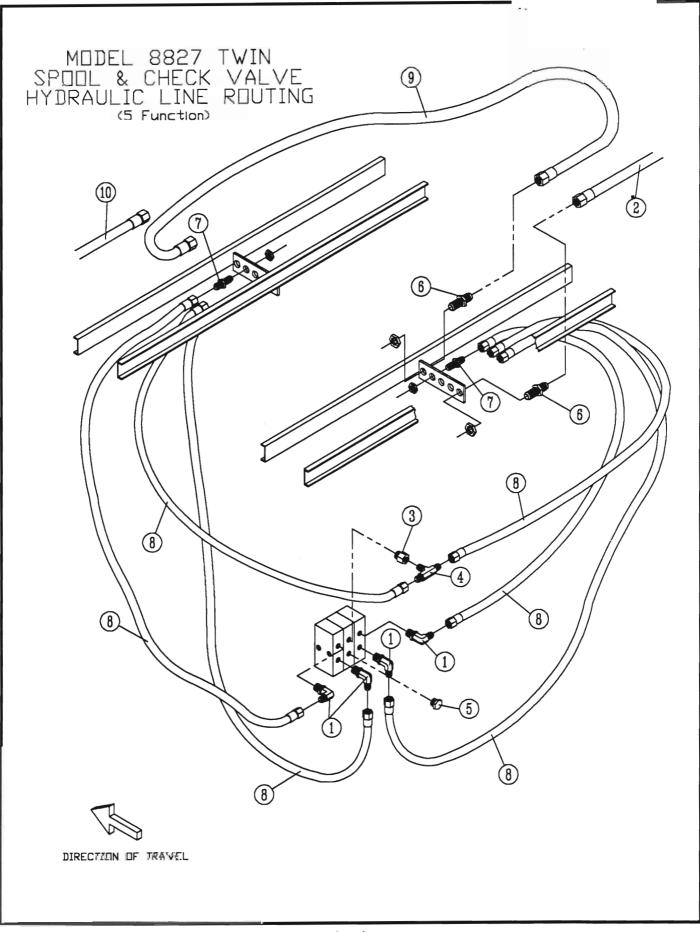




.



Ref. No.	Allen No.	Harrell No.	(5 Function) Description	No. 3 Function	Req'd. 5 Function
Ref. No. 1 2 3 4 5 6 7 8 9 10 11 12 13 14 15 16 17 18 /7	Allen No. 87650 87612 87608 87611 2062-4-49 2022414-4-49 2025-4-49	79-043-88 79-101-88 79-055-88 79-044-88 79-094-88 79-054-88 79-054-88 79-052-88 79-052-88 77-059-88 79-095-88 79-095-88 79-097-88 79-097-88 79-097-88 79-008-88 79-201-28 79-201-28 79-009-88 79-008-88		3 Function	

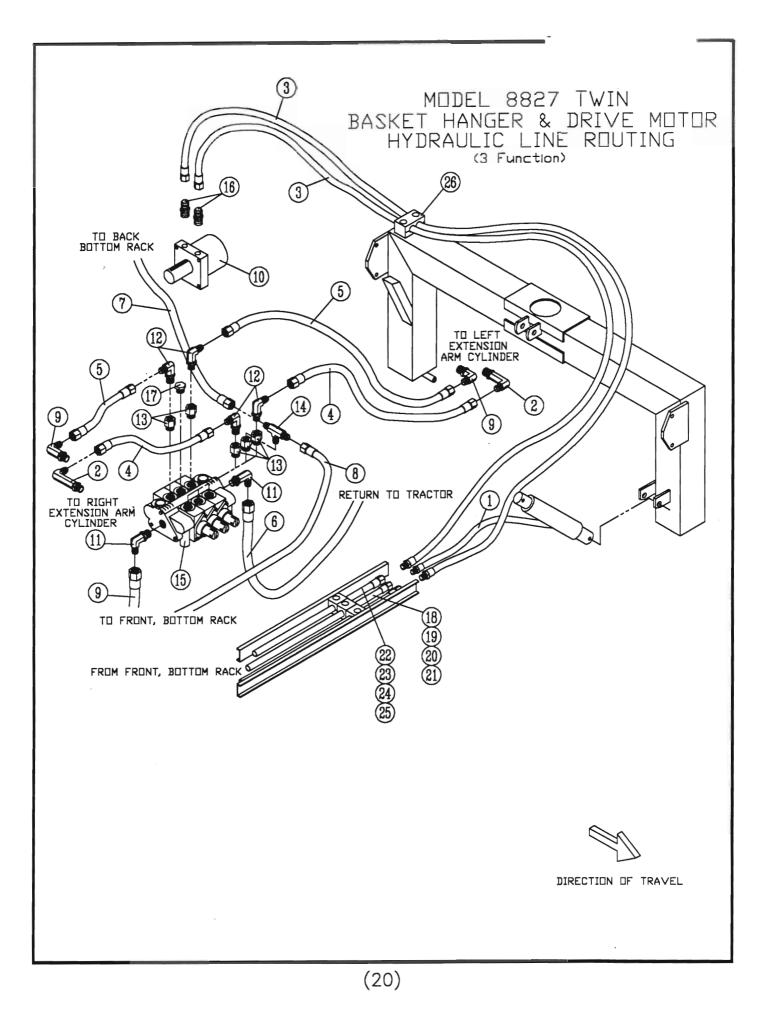


Spool & Check Valve Hydraulic Line Routing							
	(5 Function)No. Req'd.						
Ref. No.	Allen No.	Harrell No.	Description	3 Function			
1 2 3 4	87612	79-095-88 79-055-88 79-096-88 79-099-88	JIC 90° Adapter Hose Ass'y. 1/2" x 42" - AR-8 JIC Straight Adapter JIC Swivel Branch Tee		4 1 1 1		
7 8	2041-8-89 2041-4-44 87647	79-013-88 79-047-88	Straight Thread Plug #8 Bulkhead Fitting #4 Bulkhead Fitting Hose Ass'y. 1/4" x 27" - AR-13		1 4 6		
9 10		79-046-88 79-049-88	Hose Ass'y. 1/2° × 62° - AR-5 Hose Ass'y. 1/2° × 41° - AR-9		1 1		

BASK	ET HA	ULIC LINE	TWIN DRIVE MOTOR ROUTING 3 0 0 0 0 0 0 0 0 0 0 0 0 0 0 0 0 0 0		5
Ref. No.	Allen No.	Harrell No.	Description	3 Function	5 Function
1	87600	79-062-88	Hose Ass'y, 60' - AR-16	2	2
2	87658	79-061-88	4FJIC Swivel x Short 90 4JIC Hose Ass'y. 95' - AR-6 8FJIC Swivel x 8MJIC	4	4
3	87603	79-065-88	Hose Ass'y. 32" - AR-11 4FJIC Swivel x 6MJIC		2
4	87602	79-064-88	Hose Ass'y. 42" - AR-10 4FJIC Swivel x 6MJIC		2
5		79-108-36	3/4" Twin Hose Clamp	2	2
6	202702-10-89	79-050-88	"D" Ring Boss to 37° Flare	4	4
7	81155	84-021-88	Tubing Ass'y, 3/8" x 75 1/2"	2	6
8		94-027-88	Tubing 3/8" x 75 1/2"	2	2
9		77-060-88	Flareless Tube End Cap	4	12
10	04444	77-061-88	Ferrule 3/8" D.D. Tubing	4	12 4
11	81166	84-022-88	Tubing Ass'y, 1/2" x 75 1/2"		
12		94-028-88	Tubing 1/2" x 75 1/2"	4	4
13		77-062-88	Flareless Tube End Cap	4 8	12
14		77-063-88	Ferule 1/2" [].D. Tubing Straight Thread Elbow	8	12
15		79-124-88	Straight Thread Adapter		2
16					

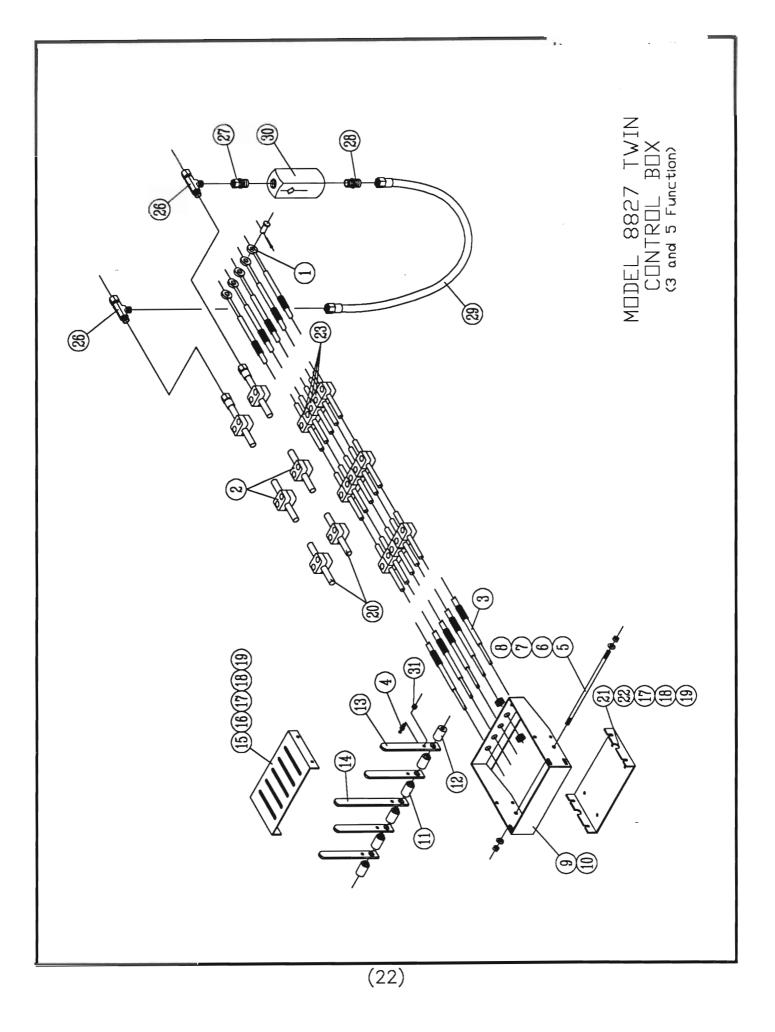
.....

13			FLOW CON	5 Functio	ALVE
Ref No	Allen No.	Harrell No.	Description		Req'd. 5 Function
1 2 3 4 5	2024-8-89 76260	79-070-88 79-042-88 1412-0800 2816-0824 1702-0800	Male Elbow Flow Control Valve Hex Lock Nut 1/4UNC Hex Head Cap Screw 1/4UNC x 2 1/2" Flat Washer 1/4" SAE	2 1 2 2 2	2 1 2 2 2
6 7 8 9	2089-8-89 444YB1/2		Pipe Nipple Street Elbow Ball Valve Male Branch Tee	1 1 1	1 1 1 1
10 11 12 13	87660 87607 87604	79-068-88 79-071-88 79-066-88	Hose Ass'y. $1/2" \times 66" - AR-1$ Hose Ass'y. $1/2" \times 20" - AR-2$ Hose Ass'y. $1/2" \times 18" - AR-3$ Quick Disconnect Adapter	2 1 1 2	2 1 1 2



x

Basket Hanger & Drive Motor								
	Hydraulic Line Routing							
	(3 Function) No. Req'd.							
Ref. No.	Allen No.	Harrell No.	Description	3 Function 5 Function				
1	87600	79-062-88	Hose Ass'y. 60" - AR-16	2				
			4FJIC Swivel x Short 90 4JIC					
2	202414-4-49	79-009-88	Elbow 90° Pipe To JIC (X-Long)	2				
3	87658	79-061-88	Hose Ass'y, 95° - AR-6	4				
		-	8FJIC Swivel x 8MJIC					
4	87608-A	79-090-88	Hose Ass'y, 56"	2				
			4FJIC × 4FJIC					
5	87650-A	79-057-88	Hose Ass'y, 57"	2				
		· · · · ·	4FJIC Swivel x Long 90* 4JIC	i.				
6	87612	79-055-88	Hose Ass'y, 42" - AR-4	1				
_		70 0 0 00	8FJIC Swivel x 8FJIC Swivel					
7	87610	79-049-88	Hose Ass'y, 41' - AR-9	1				
	07647	70 101 00	8FJIC Swivel x 8MJIC Swivel	2				
8	87647	79-101-88	Hose Ass'y, 27' - AR-12	2				
9	2025-4-40	77-041-06	4FJIC Swivel x 4MJIC	2				
9	2025-4-49 81433	79-125-88	Elbow 90° Pipe To JIC 1/4	2				
10 11	81433	79-032-88 79-094-88	Hydraulic Drive Motor ' Straight Thread Adapter	2				
12	2062-4-49	79-052-88	Straight Thread 90° Elbow	4				
13	87611	79-054-88	Straight Thread Reducer	5				
14	203003-4-49	79-053-88	JIC Swivel Branch Tee	14 0050				
	V124-4L0-4-LH0	79-059-88	JIC Swivel Branch Tee Gresen 3 Spool Valve - 19-030- Prince 3 Spool Valve	85 748 1.30				
10		79-105-88	Prince 3 Spool Valve	-				
16	202702-10-89	79-050-88	"" Ring Boss to 37" Flare	2				
17		79-100-88	Straight Thread Plug	1				
18	81155	84-021-88	Tubing Ass'y, 3/8" x 75 1/2"	2				
19		94-027-88	Tubing 3/8" x 75 1/2"	2				
20		77-060-88	Flareless Tube End Cap	4				
21		77-061-88	Ferule 3/8" [].]. Tubing	4				
22	81166	84-022-88	Tubing Ass'y, 1/2" x 75 1/2"	4				
23		94-028-88	Tubing 1/2" × 75 1/2"	4				
24		77-062-88	Flareless Tube End Cap	8				
25 26		77-063-88 79-108-39	Ferule 1/2" D.D. Tubing	8 2				
20 1	I	79-108-88	3/4" Twin Hose Clamp					
the second second second	(21)							



Ref No	Allen No.	Harrell No.	(3 and 5 Function)	No. 3 Function	Req'd.
	A046170	79-073-88	Morse Terminal Eyes	3	5
1 2	M040170	79-118-88	Stacking Kit	6	6
3	40BD038011	79-074-88	Morse Cable	3	5
4	A029104		Ball Joints	3	5
5	77117	96-026-88	Lever Pivot Shaft	1	_
6	77118	96-025-88	Lever Pivot Shaft	-	1
7		1702-1200	Flat Washers 3/8" SAE	2	2
8		1412-1200	Hex Lock Nut 3/8UNC	2	2
9	77119	85-038-88	Control Box (3 Spool)	1	_
10	77120	85-005-88	Control Box (5 Spool)		1
11	77121	96-018-88	Spacer	3	5
12	77122	96-017-88	Spacer	1	1
13	77123	98-046-88	Handle	2	4
14	77124	98-045-88	Handle	1	1
15	77125	93-072-88	Cover	1	
16	77126	93-045-88	Cover		1
17		1702-0800	Flat Washers 1/4" SAE	8	8
18		1412-0800	Hex Lock Nut 1/4UNC	8	8
19		2814-0804	Hex Bolt 1/4" x 1/2" NC	8	8
20	77130	84-018-88	Hydraulic Tube Ass'y. 1/2" x 92"	2	2
21	77137	93-071-88	Bottom Plate	1	
22	77138	93-041-88	Bottom Plate		1
23		79-012-88	Tubing Clamp 1/2"	15	21
24	77131	84-006-88	Complete Control Box Ass'y. (5 Spool) (inc. items 1&2, 4-22 ex. 5,9,15&21)		1
25	77133	84-007-88	Complete Control Box Ass'y. (3 Spool) (inc. Items 1&2, 4-21 ex. 6,10&16)	1	
26		77-004-38	Female Swivel Run Tee	2	2
27		79-120-88	Swivel Connector	1	1
28		77-047-06	Male Connector	1	1
29		79-119-88	Hose Assembly 32″ OAL - AR-18	1	1
30		79-066-38	Flow Control Valve	1	1
			Hex Nut 1/4UNF	3	5

MEDEL 8827 TWIN MAIN CYLINDER (3 and 5 Function) (1) (1) (1) (2) (2) (2) (2) (2) (3) (3) (4) (4) (5) (5) (5) (5) (5) (5) (5) (5) (5) (5	
Ref. No. Allen No. Harrell No. Description 3 Function 5	
1 81529 77-005-88 Lock Nut 7/8-14 1	1
2 81541 77-007-88 Piston Seal 1	1
3 81532 77-012-88 Static Seal 1	1
4 81531 77-011-88 Static Seal 1	1
5 81533 77-009-88 Rod Seal 1	1
6 81534 77-013-88 Rod Wiper 1	1
7 81546 77-003-88 Hydraulic Fluid Line 1	1
8 81540 77-006-88 Piston Head 1	1
9 81528 77-008-88 Piston Rod 1	1
10 82563 77-010-88 Piston Gland 97.40 1	1
11 81553 77-014-88 Snap Ring 1	1
12 81526 77-004-88 Cylinder Barrell 1	1
13 82562 77-015-88 Cylinder Cap 1	1
14 82103 79-006-88 Teflon Bushing 4	4
15 82104 79-011-88 All Thread Stud 1/2-13NC 4	4
16 1012-1600 Jam Nut 1/2-13NC 4	4
17 96-029-88 Tube Guide 1	1
18 96-030-88 By-Pass Coupling 1	1 1
19 81550 72-001-88 Seal Kit 1	

,

24p.a.	LIF 79-02 a	5-27.93 T CYLIND 23-88 - 1 nd before 14-88 - 1	992	1	2
Ref. No.	Allen No.	Harrell No.	Description		Req'd. 5 Function
1 1 2 2 3 3 4 5 5 6 7 7 8 9 10 10 11 11 N.S. N.S.	81531 87316 87317 81553 81532 87301 51554 87302 87302 87300	77-038-89 77-014-88 77-012-88 77-031-88 77-036-88 77-036-88 77-096-88 77-016-88 1412-1000 77-037-88 77-097-88	Piston Rod 1993 5/16-18NC x 5/8 Long Stud 5/16-18NC Steel Lock Nut Piston Gland 1992 and before Piston Gland 1993 Cylinder Barrell 1992 and before		1 1 1 1 1 1 1 1 1 1 1 1 1 1 1 1 1 1 1

(.25) (26)

	ร์พING 79-020	CYLINDER -88 - 199 before -88 - 199			(5) (4)
Ref. No.	Allen No.	Harrell No.	Description	No. 3 Function	Req'd. 5 Function
1	81505	77-091-88	Piston Seal 1992 and before		2
1 2	81509	77-028-88 77-092-88	Crown Seal 1993 Static Seal 1992 and before		2
2		77-087-88	BU-Washer 1993		
3	81510	77-093-88	Rod Seal 1992 and before		<u> </u>
3	0.5.	77-032-88	U-Cup 1993		2
4	81511	77-094-88 77-033-88	Wiper 1992 and before Wiper 1993		2
5	81512	77-034-88	Snap Ring (all)		2
5 6		77-098-88			2
7		77-086-88	Ū-Ring		2
8	81503	77-029-88	Piston Shaft 1992 and before		2
8		77-089-88	Piston Shaft 1993		2
9		96-028-88			2
10	81508	77-085-88			2
11 11	01308	77-030-88 77-090-88	Piston Gland 1992 and before Piston Gland 1993		2
12	81502	77-027-88	Cylinder Barrell 1992 and before		2
12		77-088-88			
N.S.	81551	72-002-88	Seal Kit, 1992 and before		2
N.S.		72-009-88	(consist of items 1-5) Seal Kit, 1993 (consist of items 1-7)		2
	<u>L.,,,,,,,,,</u> ,,,,,,,,,,,,,,,,,,,,,,,,,,,		(26) (27)	Annual of Contractors and	

	old	numbe	N3	-	
		numbe	Lee Bages		
			:		
		DEL 8827 IFT CYLI			
		IFT CYLI 3 and 5 Fund			7-
					4
					C
			1		
	6	\rangle	(7)		
		\mathcal{X}	(8)		
کر	Jad				
				No.	Req'd.
	Allen No.		Description		5 Function
1 2	81531 87316	77-031-88 77-032-88	Static Ring Rod Seal	1	
3	87317	77-033-88	Wiper	1	1
4	81553	77-034-88'	Snap Ring	1	1
5	81532	77-030-88	Backup "D" Ring	1	1
6	87300	77-027-88	Cylinder Barrell	1	1
7	87301	77-029-88	Piston Rod	1	1
8	51554	77-016-88	5/16-18NC x 5/8 Long Stud	1	1
9		1412-1000	5/16-18NC Steel Lock Nut	1	1
10	87302	77-037-88	Piston Gland	1	1
11	87315	72-003-88	I Seal Kit	1	1 1
			(25)		•

MDDEL 8827 TWIN SWING CYLINDER (3 and 5 Function)
8
1 0 0 0 0 0
Da 10

				No.	Req'd.
Ref. No.	Allen No.	Harrell No.	Description	3 Function	5 Function
1	81505	77-028-88	Piston Seal	1	1
2	81509	77-031-88	Static Seal	1	1
3	81510	77-032-88	Rod Seal	1	1
4	81511	77-033-88	Wiper	1	1
5	81512	77-034-88	Snap Ring	1	1
6	81508	77-030-88	Piston Gland	1	1
7	81502	77-027-88	Cylinder Barrell	1	1
8	81503	77-029-88	Piston Shaft	1	1
9		96-027-88	Barrell Butt	1	1
10		96-028-88	Plug Piston Stop	1	1
11	81551	72-002-88	Seal Kit	1	1

LMC RETURNS AND CREDIT POLICY SECTION 1-RETURNS

LMC will not accept any returns without a Return Authorization Number (RAN). These numbers may be obtained by calling our Sales or Parts Departments at LMC Donalsonville GA. (888) 459-9615. The item Number, Quantity and the Reason for Return must be given when a (RAN) is requested.

Any return must be accompanied with a copy of the invoice or it will be deemed unreturnableand and no credit will be will be issued.

Returns handled in the following ways may result in items being returned to you and your account billed for freight charges:

- 1. No Return Authorization Number (RAN)
- 2. No copy of the Invoice attached.
- 3. Return of a Special Order item without prior verbal or written consent.

Returns handled properly may be credited subject to to the following.

- 1. Standard Stock items returned may be subject to a 20% restocking fee.
- 2. Non-Stock items returned may be subject to a 30% restocking fee.
- 3. Special Order items returned may be subject to 50% restocking fee.
- 4. Items returned that are older than (6) six months past invoice date are subject to an extra 10% restocking charge.
- 5. No items will be accepted for returns that are older than (1) one year past invoice date.

SECTION II - CREDITS

LMC has implemented the following Credit Policy

- 1. Mis-Shipments-If reported 10 days of Ship Date, your invoice will be credited when the item has been returned properly.
- 2. Damaged Goods-If reported within 10 days of Ship Date, items will be replaced or repair parts will be shipped, a claim will be issued to the freight company.
- 3. Defective Goods-If reported within 10 days of Ship Date, items will be replaced or repaired at no cost to the customer when our vendor has determined the items defective.
- 4. Shipment Shortage-If reported within 10 days of Ship Date, the items will be sent pre-paid at no cost the customer.
- 5. Shipment Shortage/Preseason-If reported within 30 days of Ship Date, the items will be sent pre-paid or at no charge to the customer.
- 6. Price Discrepancies-If reported within 5 days of the receipt of invoice, the issue will be subject to review until all differences are reconciled
- 7. Overstock/Return Credit-See Section I (Returns)

LMC

WARRANTY REQUEST AND PROCEDURE

1. The Warranty Registration Card must be completely filled out by the retailing dealer or user, then mailed to LMC. This information is kept on file and referenced to by unit serial number and the date the unit was retailed.

This registration card must be on file before Warranty consideration can be given.

- 2. To file A Warranty Claim:
 - A: Call LMC at (800-332-8232) to obtain a Warranty Request Number. The parts department can issue this number. As K for Christi Cleveland
 - B: Completely fill out a warranty request form and fax it or mail it to LMC P.O. Box 428, Donalsonville, GA. 39845 (Fax# 1-229-524-2531).
 - C: All Warranty Request Forms must be accompanied by pictures of failed parts. Pictures can be sent with form and or e-mailed to
 - (Christi, cleveland @ Imcarter, Com
 - D: Some parts will require inspection by our staff or vendors before warranty is Approved. Our parts department will advise if these parts need to be sent back or discarded.
 - E: Returned parts must be accompanied with a complete copy of the Warranty Claim.
- 3. Parts not manufactured by LMC Must be approved by our vendors before Warranty Credit is issued.
- 4. When warranty claim is approved, a credit memo will be issued and the customer account will be credited accordingly.
- 5. When warranty claim is denied, it will be sent back to dealer with an explanation.
- 6. Warranty applications will not be considered if:

-All request information is not supplied.

- -The warranty request received is received more than 30 days after failure.
- -LMC or our vendor's inspection indicates the machine or parts were operated with insufficient lubrication, were abused, or had improper maintenance.
- -Parts needed for inspection not returned.
- -Parts, when returned are not clearly tagged with RAN and part number.

Hn;

WARRANTY

LMC, as manufacturer, warrants its products against defective parts in workmanship and material, for a period of twelve consecutive months from the date of retail to the original purchaser, but does not warrant in any way other attachments or accessories manufactured by other companies which may be attached to and therefore becoming a part of the product manufactured and sold by LMC, such as other attachments and accessories are in general covered by the warranty or warranties of the company which manufactured them.

Under no circumstances will it cover any merchandise or components thereof, which, in the opinion of the company, has been subjected to misuse, unauthorized modifications, alterations, an accident or if repairs have been made with parts other than those obtained through LMC.

LMC in no way warrants engines, batteries, tires, electronics, or trade accessories since their respective manufacturer warrants these items separately.

Our obligations under this warranty shall be limited to repairing or replacing, free of charge to the original purchaser, any part that, in our judgement, shall show evidence of such defect, provided further that such part shall be returned within thirty (30) days from date of failure to LMC, routed through the dealer and distributor from whom the purchase was made, *transportation charges prepaid*.

This warranty shall not be interpreted to render LMC liable for injury or damages of any kind or nature to person or property. This warranty does not extend to the loss of crops, loss of production, loss because of delay in harvesting, or any expense or loss incurred for labor, substitute machinery, rental or for any other reason.

Except as set forth above, LMC shall have no obligation or liability of any kind on account of any of its equipment and shall not be liable for special or consequential damages. LMC makes no other warranty, expresses or implied, and, specifically, LMC disclaims any implied warranty or merchantability or fitness for a particular purpose. Some states or provinces do not permit limitations or exclusions or implied warranty may not apply.

This warranty is subject to any existing conditions of supply that may directly affect our ability to obtain materials or manufacture replacement parts.

LMC reserves the right to make improvements in design or changes in specifications at any time, without incurring any obligation to owners of units previously sold.

No one is authorized to alter, modify or enlarge this warranty nor the exclusion, limitations and reservations.

Lewis M. Carter Mfg. Co., Inc. P.O. Box 428 Donalsonville, GA 39845

2003

.

ATION WILL NOT BE CONSIDERED IF:

1 Warranty Registration Card is not on file

2 Mil requested information is not supplied

3 The Warranty Request is received more than 30 days after the date of failure

P.O. Box 428 Donalsonville, GA 31745 229-524-2197 FAX 229-524-2531

LMC

4 Inspection indicates machine was operated with insufficient lubrication or improper maintenance
 5 Parts, when requested are not tagged with this RAN# and Part Number

WARRANTY REQUEST

WARRANTY REQUEST NO.

REQUEST MUST BE SUBMITTED WITHIN 30 DAYS AFTER FAILURE

Dealer Name:			Customer Name	lame:			0	Salesman		
Address:		Phone No.	Address:					Dealer Account No	ount No	
City:		State: Zip:	City:			State:	Zip: [Date Filed by Dealer	by Dealer:	
Machine Model No:		Date Retailed:	Qty	LMC Part No.	rt No.	Part	Part Description		Dealer Net Each To	Net Total
Serial No.	Tractor Make:									
Tractor Model:										
Tractor Horsepower:	Failure Date	Date of Repair:	c							
Description of Failure/Reason for Credit	ilure/Reason	for Credit								
			IMPORTANT- / Invoice for al	IMPORTANT- Attach a copy of the LMC Invoice for all LMC parts used.		LABOR HOURS	LABOR HOURS (INCLUDE SHOP LABOR TICKET)	KET)		
			I CERTIFY THE	INFORMATIO	N IN THIS R	EQUEST TO	REACCURATE REACCURATE		CREDIT ALLOWED	LOWED
DISPOSITION OF CLAIM:		Warranty Registration Card on File?	Dealer Signature:		Date:		Accounting Code	ode.	PARTS	
Claim Received:	Date:	Yes	Sales Rep. Signature		Date:		Draduct Cade		LABOR	
Claim Approved:	Date:		Attach receipts for all outside purchases to the packing slip copy	all outside purchas	es to the packir				LABOR	
Claim Pending Return of Parts:	Date:	By Return APPROVED:	VED: Return Circled Parts Via		DISPOSITION OF PARTS: Scrap In Field		Labor Code		TOTAL	
Claim Denied	Date	Date	UPS or Parcel Post	cel Post	Scrap at the Plant		Commission Code	-	Service	
A DEPARTMENT OF	the second s	the second in the second state of the second s								

WARRANTY REGISTRATION CARD

Dealer Name:	
Customer Name:	
Address:	 -
Product:	
Model Number:	
Date Delivered:	
Did you receive the owner's manual? Did you receive a copy of warranty? WARRANTY IS VOID IF I have read and fully understand the contents of this of this product.	 No RETURNED

Customer Signature	e Dealer	Signature	2

CORRECT POSTAGE REQUIRED

Lewis M. Carter Mfg. Co. Inc. P.O. Box 428 Donalsonville, GA 31745

Warranty Department