Thesis Edit

BETHANY PLYMALE

Why ded I chose a career that Sulf relation to work --> Prispictive Prispictive projection beauty to the pt. bring clothing to orginial state / structure/ function Kminimaly more purpos if streat wear can ful sexy & relaxed in her own body niodirn wonian can't see usig/beauty in it, even more simplistic then "modern" trend of losing individual fashion in parmion -> basic wardocobe sustainable , slow, durable quality 3 6000 dying Jabric, reanizabil pagiant dresses Past 3 100 68 pageant unction DOCKETS turned inside Iniform oliconstructing social norm chould uestionance 60 depens uniform of lun-Hone > imposed at through fextile/touch , Present 11h. puch Sep./leyer Primary Aurition pposite of pas take aspects 6 garment Phase w/ in fo pattern Shootin + use conager Lood Print designa 1 garment altired throughout the day pins to drape moves around Dansky Shoting Arond Wort 20

- Liftlift on world funiverse alteric confecturalize beads how the new effects here fabrics you think of dye them bi dye them bi roses te textur, funct, feeling of emerthen Satin / cham. S class elegance

What am i missing layers, adjustable

What is Lashion if it doesn't stand for

From a young age my mother projected her pageant background and tainted idea of beauty onto my sister and I. During this process my sister and I felt subjected to the male gaze, sexualized, and grew a unrealistic expectation of daily dressing.

Through my thesis I want to dissect the Southern Beauty Queen, that is my mother, and bring the clothing to its original structure and purpose, getting rid of the decorative nature of pageant wear. Thus, creating a convertible uniform where the wearer can control where the male gaze goes throughout the day. Protecting her from judgement and sexualization.

Phase 1 Past, Rejecting - 3 Looks Showing what I reject.

Phase 2 Present, Reducing - 3 Looks The time of liberation and reflection.

Phase 3 Future, Repurpose - 6 Looks The time of self-reinvention and the "new uniform".



Phase 1 Past, Rejecting - 3 Looks Original pageant dresses repurposed. Deconstruing the construction of women in domestic society and norms of beauty imposed onto me at a young age. Touching on sustainability and the shift in upcycling that is necessary.

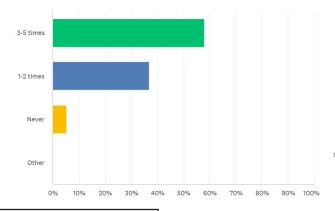
ALL DAY





Phase 2 Present, Reducing - 3 Looks Taking de/ re constructed dresses elements that are successful and making out of new fabric/looks. Ex. (yellow dress now coat) — — > developed more looks with information gained from reconstruction. Key elements: emancipation, association of peeling off past, coming of age shown

Are there pieces of clothing you gravitate more to, if so, how often during the week do you wear them?

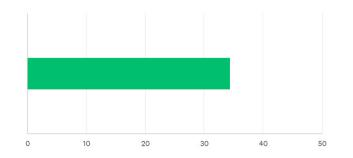


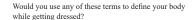
PHASE 3 FUTURE, REPURPOSE 6 Looks

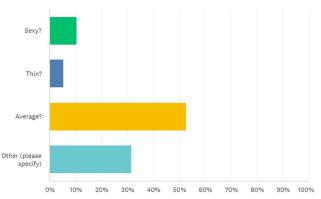
Asking women what they are missing in their wardrobe, what is their comfort clothing,

Garments can be adjusted throughout the day. Allowing the wearer to alter her look throughout the day depending on what changes around her.

If you aren't comfortable in your clothing, your mood changes?







SURVEY DATA HELPING FIND GARMENT FIT AND COLOR

Do you have clothing in your wardrobe that you wear more than others? If so, please describe them by fit, color, silhouette, and feel?

Easy loose flowing dresses that don't cling to lumps and bumps.

Comfortable fitting, blacks, neutrals or favorite colors. Comfortable texture and natural fiber fabrics are important.

I have a uniform. I know my body type and I dress that. All my clothes fit that mindset.


The fit is easy, chic, and camoflagues my mid-section.

Dresses below knee with defined waist always with a sleeve of some type. I wear a lot of black

Despise the notion in the fashion industry that because you are tall and fat you want to wear something that looks like a camping tent.

Black

My own Body as a 5D sketch book



Draping on myself. Understanding my own body and the fabric in motion.

HOW MY CLIENT WILL FEEL IN MY CLOTHES

Worn on my own body for a day, cut and adjusted as the day went.

I avoided.

PHASE 3 FUTURE, REPURPOSING THE NEW UNIFORM











LOOK THREE



LOOK THREE



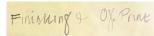
LOOK THREE







LOOK FIVE







Mimaki Print Collaboration Print of my own body.







The garments in PHASE 1 are made from the original fabric and have to be dyed with acrylic paint. I will put the dresses on and dye them while wearing. Thus, going back to a past project of putting my own body in my work.



