

PRODUCT CATALOG

LATTICE & SCREENS • POST CAPS • FENCING





Uncompromising Quality

Woodway's high standards resonate with professional contractors throughout the United States. Our original philosophy of putting quality above all other considerations when designing products has earned us a nationwide reputation as designers and manufacturers of superior wood products for the home and garden.

The Commitment Continues

Woodway is dedicated to seeking out sources of high quality lumber grown and harvested using sustainable, environmentally responsible forestry practices. As a measure of this commitment, Woodway has made efforts for nearly a decade to source lumber that is third-party certified as being managed and harvested in an environmentally responsible fashion.

Environmental Sustainability

Western Red Cedar (WRC) is the primary species used in Woodway products. The species offers proven environmental sustainability in addition to bringing warmth, longevity, and authenticity to any project. WRC has the lowest environmental impact when compared to other materials, such as brick and fiber cement. Studies have shown WRC to be a carbon-neutral component of the construction process, which helps projects achieve a wide range of certification goals. The environmental benefits have been recognized by the USDA and other independent bodies. The species is harvested from managed forests in the Pacific Northwest US and British Columbia.

Warranties

Woodway provides warranties ranging from 5 to 20 years on its products, ensuring that products will be free from defects in material or workmanship - if finished and installed according to the manufacturer's instructions. The following warranties apply: Lattice - 20 years; Post caps - 5 years. For more details on warranties, please visit our website - www.woodwayproducts.com.

No Callbacks

The bane of the contractor's existence: callbacks. Nobody likes them. They cost time, money and are a hassle. You don't want them. We don't want them. We understand your needs and we build our products with "No Callbacks" in mind.



Contact:

Call: 503-631-4408 Fax: 503-632-8132

Email: sales@woodwayproducts.com

Address:

Mailing: P.O. Box 589
Physical: 17770 S Schmidt Rd.
Beavercreek, OR 97004
www.woodwayproducts.com

CONTENTS







Lattice

The Industry Standard for quality. No other lattice on the market is built to the exacting, rugged standards of Woodway Lattice.



Panel Screens

Space definition and screening with a modern aesthetic.



Post Caps

Woodway's wide selection of classic post caps are built to last and designed to complement every architectural style.



Fencing

Professional grade panels, gates, toppers, mouldings, and pickets to improve efficiency and consistency on the job site.



Cover Credits

Front | Moderna Panel Screen. Architect: Blake Middleton FAIA; Photo: Paul Bonnar.

Back | Moderna Panel Screen. Photo: Joel Boyer, Unique Decks



WOODWAY PRODUCTS

The Greenest of the Green

Building product manufacturers have long been touting their green credentials; shooting off quick stats, reciting well-rehearsed sound bites and doing their best to generate buzz in the hope that their product will be elevated to that ideal state associated with hybrid cars and programmable thermostats.

Here at Bowers Forest Products, we approach environmental sustainability differently. If you've had the chance to get to know us, you will surely agree that our approach to the environment is just about as trendy as our office dress code. There are few sound bites used by our salespeople, fewer press-releases with green headlines.

Our approach to the environment stems, instead, from our love of the outdoors and our respect for all that is natural. This appreciation of the natural world, combined with an independent spirit, is a guiding element in everything we do.


Lately, we have been asked by customers to jump on the bandwagon and proclaim our 'green-cred' a bit. After a little apprehension, we capitulated to their requests. Here are a few areas in which Bowers Forest Products contributes to a healthier planet.

BioFuels: Bowers Forest Products has generated more than 20,000 tons (BDT) of biofuel from wood waste over the past ten years. The vast majority of our total wood waste is reused for heating, drying and as an alternative to fossil fuels in generating electricity.

Recycling: In addition to our company-wide recycling program, we have donated sawdust and chips for use as mulch in revegetation projects and in a single year we sold 137 tons of wood particles for use as compost and playground chips.

Fewer VOC's: We use very few volatile organic compounds, which is good news for our nearby rivers and local water supply. Over 90% of our finishing treatments and the majority of our adhesives contain little or no VOC's.

Material Recovery: Our entire cutline operation serves to recover usable wood from material that is otherwise under-utilized. Many of our products incorporate material from this process.



LATTICE



Quality lattice is Woodway's most renowned product. We recognize our contractors value durability. Woodway Lattice is opposed-angle stapled for maximum wood-holding contact and the angle is reversed at alternate lath intersections.

Fasteners in Clear grade Cedar, Mahogany, and #1 Treated are glue-coated stainless steel; all other grades use 18 gauge, electroplated, galvanized and glue-coated steel fasteners to resist rust and improve holding power. Fasteners are set flush or slightly countersunk, parallel to the wood grain and their points do not protrude through the face. In addition, all 4' wide panels are glued along at least four joint lines with industrial adhesive to improve panel integrity and strength.

Woodway's refusal to compromise and a continued emphasis on putting quality ahead of other considerations has paid off. Woodway Lattice is the best selling premium grade lattice in the United States.



Lattice Grades

Choose the Lattice for Your Project

Woodway Lattice is available in Clear, No. 1, and Select grades and a variety of wood species. Western Red Cedar, Redwood and Mahogany lattice offer natural rot and pest resistance.

CA-C is also offered in a number of styles. Most styles of Woodway lattice are sold in 4' x 8' sheets, while smaller sized sheets are also available. See the SKU table on page 8 for specific offerings.

Clear Grade

The finest wood lattice on the market. Our Clear grade lattice is made entirely of smooth-sawn clear lath. An occasional bird'seye or pin knot is permitted, but no holes, wane, splits or stains are allowed. These panels are assembled with gel-coated stainless steel fasteners to eliminate rust stains.



No. 1 Grade

Made of carefully pre-graded, smooth sawn lath to ensure fine appearance and consistently well manufactured, durable panels. These lattice panels contain a proportion of clear lath, but allow sound knots and other minor wood defects. These panels are assembled with glue coated galvanized fasteners. A stainless steel upgrade is available with an additional charge.



Select No. 2 and Better Grade


A structurally sound lattice, made of pre-graded lath, which may have some characteristics that make it unsuited to installations where top appearance is a major factor. Does not permit characteristics that would significantly reduce structural integrity. This is the grade of lattice most seen in building materials outlets where the price is promoted. This grade of lattice is tagged without the Woodway logo.



Patterns & Spacing

Classic Lattice

No job or application is ever the same. Spacing needs, lighting control, and design preferences vary from project to project. Whether you need privacy or garden spacing in square or diagonal design, Woodway Classic Lattice has you covered.



Square Privacy Lattice

1 ½" lath width (+/- ½16"), • 1 15/16" nominal openings (+/- ½")



Square Garden Lattice

1 ½" lath width (+/- ½16"), • 2 ½" nominal openings (+/- ½")



Diagonal Privacy Lattice

1 ½" lath width (+/- ½16") • 1 %" nominal openings (+/- ½")



Diagonal Garden Lattice

1 ½" lath width (+/- ½16") • 2 ¾" nominal openings (+/- ½")

Estate Lattice

Now and again, you'll get a job that calls for something unique in the way of lattice. Our Estate Lattice might be just the solution. These elegant, classical and enduring patterns – all made with stainless steel staples – add distinction to any project, indoors or out.



Monterey

Lath widths: $2\frac{1}{2}$ " (+/- $\frac{1}{16}$ ") large lath, $\frac{11}{16}$ " (+/- $\frac{1}{16}$ ") narrow lath. Multiple opening sizes.



Catalina

Lath widths: $2\frac{1}{2}$ " (+/- $\frac{1}{16}$ ") large lath, $\frac{11}{16}$ " (+/- $\frac{1}{16}$ ") narrow lath. Multiple opening sizes.



SKU AVAILABILITY

Available p	Available panels listed by product SKU number.				4' x 8' Panel			Panel	1' x 8' Panel
	Spacing	Species	Grade	Standard	HD	Jumbo	Standard	HD	Standard
		Cedar	#1	810.1070	810.1125				
	Garden	Cedar	Select & Btr	810.1080	810.1135		810.1820		
	(less	Redwood	Select & Btr	810.1215	810.1800				
	shade)	Mahogany	Clear		810.2057				
		CA-C	#1*	810.3218					
Diagonal		CA-C	Select & Btr*	810.3228	810.3233				
Pattern		Cedar	Clear	810.1095	810.1145		810.1010		810.1065
	Privacy	Cedar	#1	810.1090	810.1140				810.1060
	(more shade)	Cedar	Select & Btr		810.1812				
		Mahogany	Clear		810.3330				
		CA-C	#1*	810.3219	810.3225				
		CA-C	Select & Btr*	810.3230	810.3234				
	Garden	Cedar	Clear						
		Cedar	#1		810.1151				
	(less	Cedar	Select & Btr		810.3079	810.3392			
	shade)	Mahogany	Clear						
		CA-C	Select & Btr*						
Square Pattern		Cedar	Clear	810.1115	810.1156				
rattem		Cedar	#1	810.1114	810.1154				
	Privacy (more	Cedar	Select & Btr		810.2055				
	shade)	Mahogany	Clear		810.2058				
		CA-C	#1*	810.3237	810.3238				
		CA-C	Select & Btr*						

^{*} Treated with CA-C to .250 or refusal.

SKU AVAILABILITY



	Available panels list	ed by product SKU num	4' x 8'	4' x 6'	3' x 6'	
	Pattern	Species Grade		Heavy Duty	Heavy Duty	Heavy Duty
Estate Lattice	Monterey Estate	Cedar	#1	810.1589	810.1200	810.3097
Est	Catalina Estate	Cedar	#1	810.1588	810.1217	810.3098
	N. d. a. d. a. v. a. a.	Cedar	Clear	810.1209	810.1203	
Panel	Moderna	Mahogany	Clear	810.1258	810.1259	
- S	Highland Park	Cedar	#1	810.1587	810.1586	

Monterey & Catalina Estate Lattice Net Demensions:

 $4' \times 8' \colon 94^{\frac{2}{3}} \times 46^{\frac{2}{3}} \times 46^{\frac{2}{3}} \times 4' \times 6' \colon 71^{\frac{3}{4}} \times 46^{\frac{2}{8}} = 3' \times 6' \colon 71^{\frac{3}{4}} \times 35^{\frac{3}{4}}$

LATTICE DIMENSIONS

Style	Available Panel Sizes (nominal)	Spacing Availability	Grade Availability	Thickness * (at lath intersections)
Standard Diagonal	1'x8', 2'x8', 4'x8'	Garden, Privacy	Clear, #1, Select	3/8"
Standard Square	4'x8'	Garden, Privacy	Clear, #1, Select	3/8"
Heavy Duty Diagonal	4'x8'	Garden, Privacy Clear, #1, Select		13/16" *
Heavy Duty Square 4'x8'		Garden, Privacy	Clear, #1, Select	13/16" *
Jumbo Square	4'x8'	Garden	Select	1 1/2"
Estate 3'x6', 4'x6', 4'x8' M		Monterey, Catalina	#1	13/16"
Panel Screen	4'x6', 4'x8'	Moderna, Highland Park	Clear, #1	13/16" *

Net panel thicknesses are:

Standard = between .370" - .410" Heavy Duty = between .800" - .840" Mahogany HD = between .660" - .700" * 1½16" Mahogany

WOODWAY.

LATTICE



Installation

We recommend securing lattice into a framed opening, using our mouldings (or sandwiching with 3/4" stop) and a bead of construction adhesive. Local codes must be followed particularly with regard to railings on porches, balconies, and stairs. Heavy Duty lattice is recommended for such installations.

It is recommended that finishes be applied prior to installation as the numerous openings and intersections of lath make coating application difficult once the panels are in place. Coatings should be applied early to minimize the effects of weathering. Cedar lattice will achieve a natural silver patina if left unfinished. Visit wrcla.org or www.fpl.fs.fed.us (Forest Products Laboratory) for more information.

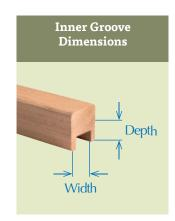
Specification Writing Quality at Every Angle

Lattice shall be Woodway Quality Lattice, as manufactured by Bowers Forest Products, or equal. Lattice shall be graded based on the Western Wood Products Association Lath Grading Rules, consisting of Clear grade, made entirely of smooth-sawn, clear lath, with glue-coated stainless steel staples or stainless steel brads, or No. 1 grade, using electroplated, galvanized, glue-coated staples, made from smooth-sawn lath, allowing sound knots.

Lattice shall have lath fastening, augmented by at least four (4) lines of industrial gluing. All lattice shall have alternate, opposed-angle stapling, set parallel with the wood grain, or be fastened with stainless steel brads. Panel edges are opposite, double-angle fastened and panel ends are double fastened. One panel face shall be free of visible fasteners.

Mouldings

Moulding	Moulding Profile	SKU	Lattice Compatibility	Nominal Size	Inner Groove Dimensions (net width & depth)
Сар		Cedar - 815.1625	Standard	³¼" x 1½" x 8′	½" x ½"
Heavy Cap		Cedar - 815.1640	Heavy Duty	1½" x 1½" x 8'	7⁄8" x 1∕2"
Heavy Divider		Cedar - 815.1645	Heavy Duty	1½" x 1½" x 8'	7⁄8″ x 1⁄2″



PANEL SCREENS



Style & Function Prominently Aligned

Create privacy and space definition. Applications include deck, patio screening, interior room separation, and fencing.

Introducing the Highland Park

The first extension to our panel screen line. Much like our popular Moderna panel, the Highland Park features prominent directional lines, heavy-duty, kiln-dried and rot- resistant Western Red Cedar. Glued and stapled at every intersection with stainless fasteners for maximum strength and durability, the Highland Park panel is perfect for privacy screening, space definition for outdoor living, decks, patios, fencing and more.

The original Moderna Panel Screen remains a popular alternative to traditional lattice - both as deck and patio screening, as well as unique outdoor living area definition. Cedar and Mahogany Moderna Panels use clear fiber.



FEATURES

- Privacy screening with aesthetic appeal
- Space definition for outdoor living, deck, patio fencing and more
- Heavy-duty, kiln-dried Western Red Cedar and Mahogany
- 100% glued and stapled intersections
- Interior/exterior use
- Stainless steel fasteners



48" 48" 72" (also offered in 96")

Left: Panel Screen incorporated into porch design.



PANEL SCREENS

Top: Highland Park Panel Screen

Middle:

Panel Screens for outdoor living areas.

Bottom:

Architectural specification of panel screen. Architect: Blake Middleton FAIA; Photography: Paul Bonnar







Versatility


Imagine the Possibilities

Woodway Post Caps add a finished quality to a variety of outdoor projects. Whether it's a copper-clad top for your mailbox post, pyramid caps for your picket fence posts or cedar ball finials for the fence, Woodway finishes your project with style.

Woodway Post Caps are both decorative and protective, preventing decay by shielding the post tops from the elements.

Sturdy, handsome post caps capture the design sophistication and attention to detail that exemplifies the classic architecture of colonial America. Choose from stylish metal, wood, glass and solar designs in a variety of styles. Woodway Post Caps are built to last. We use premiumgrade, kiln-dried Western Red Cedar, Mahogany, and treated Hem-Fir.

Our blocks and trim skirts are precision-molded for uniformity. Rabbeted joinery in our wood and select metal caps provides extra strength and durability. Our glass caps are solid-formed for longevity. You don't have to worry about rust marks or wood discoloration, because we don't use any metal fasteners.





Quality to the Core

We Take No Shortcuts in Making the Finest Post Caps

Woodway Post Caps add a finished quality to a variety of outdoor projects. Whether it's a copper-clad top for your mailbox post, cedar pyramid caps for your picket fence posts or cedar ball finials for the fence, Woodway finishes your project with style. Add a crowning touch to your fences, railings, and posts with Woodway's elegant post caps. These sturdy, handsome post caps capture the design sophistication and attention to detail that exemplify the classic architecture of colonial America. Choose from stylish copper-clad designs or solid wood designs in a variety of styles.

Sturdy, handsome post caps capture the design sophistication and attention to detail that exemplifies the classic architecture of

colonial America. Choose from stylish metal, wood, glass and solar designs in a variety of styles. Woodway Post Caps are built to last. We use premium-grade, kiln-dried Western Red Cedar, Mahogany, treated Hem-Fir, and Redwood.

Our blocks and trim skirts are precision-molded for uniformity. Rabbeted joinery in our wood and select metal caps provides extra strength and durability. Our glass caps are solid-formed for longevity. You don't have to worry about rust marks or wood discoloration, because we don't use any metal fasteners.

Your next project deserves Woodway.



All metal-clad caps are supported by a hidden, synthetic base for dimensional stability.



Glass Post Caps

The deep, rich colors of Woodway's Glass Post Caps will last for generations in the harshest of weather conditions. Made of 1/4" heavy-duty glass, they capture and reflect the daylight and transform ordinary posts into works of art. Add color to your yard and garden with the radiant beauty of real glass. Woodway Glass Post Caps add elegance to deck, porch or fence posts – even raised garden bedposts. However you use them, they'll finish off your outdoor design with flair. The stunning glass post caps lend design sophistication and colorful appeal to your outdoor living spaces.

Choose from an array of five colors: merlot, cobalt blue, amber, olive green, and opaque black. Each pyramid-shaped cap will enhance your decor with colors chosen to complement the most contemporary and traditional home color schemes. No matter which size or color post cap you choose, you'll be eager to show off your elegantly coordinated outdoor environment. Add your own lighting to our amber, merlot or cobalt blue glass for extra effect.

EXAMPLE GLASS POST CAP COMBINATIONS







Wood/Metal Post Caps

Wood Post Caps

Wood post caps from Woodway are both decorative and protective, preventing decay by shielding wood post tops from the elements. Add that finishing touch of class to fences, lamp posts, mailbox posts, and deck railings with our wide variety of post caps.

Metal Post Caps

Add a crowning touch to your fences, railings, and posts with Woodway's elegant metal post caps. Choose from stylish copper-clad designs in natural finishes. Your Woodway metal post caps are available with a variety of wood bases, including Cedar, Redwood, Mahogany, and Treated.



Top Left:

Pyramid Post Cap available in $4" \times 4"$, $5" \times 5"$ and $6" \times 6"$.

Top Right:

Square Top Post Cap available in 4" x 4", 5" x 5" and 6" x 6".

Lower Right

Copper Pyramid Post Cap available in $4" \times 4"$ and $6" \times 6"$.



Solar Post Caps Decorate & Illuminate

Woodway is raising the bar for solar lighting. The Solar Post Caps, in nominal 4" x 4" and 6" x 6" sizes, feature a strong, yet subtle light coupled with a German-made amorphous solar panel for improved charge capability. The lamp enclosure is crystal clear, unlike competing caps which use a textured plastic. The result is a beautiful statement, day or night, in any outdoor setting.

The electroplated finish is available in black or copper color. Copper finish incorporates real copper into the finishing process for an authentic look. A synthetic substrate is color-coordinated with the finish to minimize the visibility of blemishes over time.

FEATURES

- Wide area light coverage
- Energy savings from clean, green solar energy
- German-made amorphous solar panel that charges even on cloudy days
- Electroplated finish
- Competitively priced
- 4" x 4" size fits nominal 4" x 4" posts
- 6" x 6" fits Woodway Post Sleeves & select composites







Styles Traditional and elegant, Woodway Post Caps present the perfect finish.

Style		4" x	x 4" 5" x 5"		۲5"	Net 5 1/4" x 5 1/4"		6" x 6"	
	Cedar	51/8"	870.1382	61/8"	870.1838		870.3358		870.1642
Flat Top	Mahogany	23/8"	870.1879	2 ³ / ₆ " > 4 ⁵	_	7½" 4½" 2¾4" 1/4"	_	7 ½" -4 ½" 2 ¾ -5 5/6"	870.3141
riat iop	Redwood		870.1894		_		_		870.1889
	Treated <35%" ->		870.2032		_		_		870.3166
	Cedar	51/8"	870.1383	29/16"	870.1830	79/16" 27/6" 4 5 7/4"	870.3357	79/10" 27/6" 27/6" 4 55/6"	870.1641
Pyramid*	Mahogany 2% 5		870.1884		_		_		870.3126
Pyrailiu	Redwood	<u>₩</u> ₩ ₩ ₩ ₩ ₩ ₩ ₩ ₩ ₩ ₩ ₩ ₩ ₩ ₩ ₩ ₩ ₩ ₩	870.1893		_		_		870.1888
	Treated		870.2033		_		_		870.3167
LG Copper	LG Copper Cedar	53/16"	870.1384	N/A	_	NI/A	_	7 ⁵ / ₈ " 7 ⁵ / ₂₇ " 27"	870.1669
Pyramid	Redwood	√	870.1891	IN/A	_	N/A	_	55/8"	870.1898

	Style	4"2	к 6"
	Cedar	7 5/16"	870.1479
Rectangular	Mahogany	27/6"	_
Pyramid	Redwood	5 1/6" ->	870.1378
	Treated	2 1/3"	_
	Cedar	75he"	870.1480
Rectangular	Mahogany		_
Flat Top	Redwood	5 W ->	870.1379
	Treated	27/16"	_
	Cedar	R 1 ⁷ /16"	870.1381
Ball Finial	Mahogany	45/8"	_
Dall Fillial	Redwood		_
	Treated	<3"→	_
	Cedar	<u> </u>	870.1869
Acorn Finial	Mahogany	5 1/8"	_
Acorn Finial	Redwood		_
	Treated	⇒ 31/16" ←	_
Copper Crown	Copper	¥ 3" √ √ 39/16" →	870.1845

:	Style	4" x 4"		
	Cedar		870.1393	
Flat	Mahogany	< 4 ³ / ₈ "> < 2 ⁷ / ₈ " ->	_	
Bottom	Redwood	<u>\</u>	870.1897	
	Treated	<u>√</u>	_	
	Cedar		870.1391	
Cottage Flat	Mahogany	53/16"	_	
Тор	Redwood	23/16"	870.1121	
	Treated	< 3 ⁵ /8" →	870.2037	
	Cedar		870.1389	
Cottage	Mahogany	<5 ³ / ₁₆ " →	_	
Pyramid	Redwood	21/8"	_	
	Treated	< 3 ⁵ /8" →	870.2038	
SM Copper	Cedar	5 W*	870.1388	
Pyramid	Redwood	3/4"	_	



Styles With many styles, Woodway has the perfect post cap for your next project.

	Style	4"	x 4"	6" x 6"		
	Cedar	5 1/4"	870.1387	75/8" \\ \(-4 \frac{9}{8} \) \\ \(-5 \frac{9}{6} \) \\	870.3345	
Copper Flat Top	Mahogany	23/8"	_		_	
	Redwood		_		_	
	Cedar	R 15/8"	870.1392	R2'\/a"	870.1783	
Dall Ton	Mahogany		_		_	
Ball Top	Redwood	5%6"	870.1887	8"	_	
	Treated	<35/8" >	870.2036	<5 ⁵ / ₈ "→	_	
	Cedar	2 ¹⁵ / ₁₆ "	870.1824	75/8" 33/4" √ 35/8" √ 35/8" √ 35/8" √ 35/8" √ 35/8" √ 35/8" √ 35/8" √ 35/8" √ 35/8" √ 35/8"	870.1834	
Copper Mission	Mahogany		_		_	
Pyramid	Redwood		_		_	
	Treated		_		_	
Glass	Post Caps	4" x 4"		6" x 6"		
	Merlot Red		870.1374	7"	870.1380	
	Opaque Black	51/16"	870.3084		870.3206	
Solid Glass	Cobalt Blue	27/8	870.3085		870.3207	
	Olive Green	<u></u>	870.3086		870.3208	
	Amber		870.3087		870.3246	
Solar	Solar Post Caps		4" x 4"		x 6"	
Solar	Black Finish	***	870.1107	The state of the s	870.1313	
Solar	Copper Finish		870.1038		870.1103	

Premium clear Cedar, Redwood or Mahogany Weatherproof industrial glue Precision molded for greater uniformity Precision molded for greater uniformity

Wood Finishing Instructions

Wood expands and contracts across the grain. To reduce this naturally occurring tendency and prevent potential problems, finish your post caps prior to installation.

Stain Finishing: Immerse wood portion of the cap in quality exterior, penetrating oil, such as Penofin or Cabot's Australian Timber Oil. It is necessary to finish both inside and outside of the cap. Follow the coating manufacturer's directions.

Paint Finish: Prime inside and outside of wood cap with alkyd, oil-base primer or stain-blocking acrylic primer. Finish cap with exterior, alkyd oil or acrylic house paint. Two final coats are best.


FENCING



Fencing Products

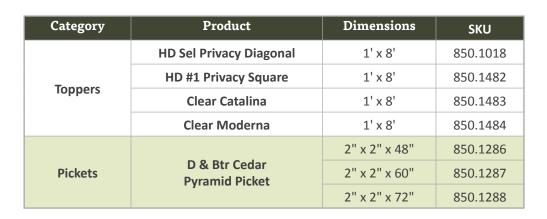
Toppers


Fence toppers feature sturdy Woodway lattice, sandwiched on the top and bottom between nominal 1" x 2" moulding. The 1' x 8' lengths are offered in several patterns and grades.



Pickets

Use Woodway fence pickets to create a custom fence or as a top feature on your fencing project. Lengths from 48" to 72" are available - of benefit for use in scalloped fencing. All fence pickets are smooth surfaced, partially air-dried Cedar.









Fortunately, at Woodway, we're in the business of making wood products that not only perform well, but look good, too.

Our company was founded by craftsmen like you. We know that your customers want a high level of craftsmanship and quality design at an affordable price. We help you make them happy.

You can't afford callbacks, so every single product we make is inspected for quality before it leaves our plant. Designed for easy installation, the complete Woodway product line makes it easy to do quality work.

FIND OUT MORE ABOUT OUR GREAT PRODUCTS

BY CALLING 503-631-4408 OR BY VISITING US ON THE WEB AT: