

















# OUR VISION, TO SHARE WITH YOU

We have dedicated our lives to providing spacious and luxurious designs for you and your family to enjoy. We believe that even a few graceful and luxurious moments spent in one of our state-of-the-art spas will leave you feeling refreshed, renewed and reaching for new heights in your own life.

We also believe that our spas are the perfect addition to your backyard, patio, or even sunroom – making it a great way to entertain guests and spend more time with your loved ones.

Our vision has always been simple - provide the most comfortable, luxurious and intimate hydrotherapy solutions on the market.

# THE ARTESIAN ELITE CLASS

Designed with the utmost precision and care, latest in technological advances and the most comfortable, intimate designs available on the market today.



PELICAN BAY



PIPER GLEN



DOVE CANYON



QUAIL RIDGE



EAGLE CREST



### ADJUST EVERY JET IN YOUR SPA

YOU'RE IN CONTROL ARTESIAN ELITE spas are built with **DIRECTFLOW Personal Control®** technology that provides less energy consumption which saves you money. Other spas in the market use large, oversized pumps in conjunction with diverter valves that cost more to operate.

With **DIRECTFLOW Personal Control**®, a higher number of small pumps are utilized, which allows for shorter plumbing and control of seats without individual diverter valves. Diverter valves used for distribution can significantly reduce the water flow from the pumps to the jets, which can diminish performance and increase energy consumption. Without these valves, there is a reduction in friction and water flows more powerfully — *giving you the ultimate massage*.





# ULTIMATE CONTROL

Custom Massage Seating | More Efficient | Reduces Operation Cost





AIR CONTROL Air Pressure Adjustment

PUMP SWITCH Turn Seat Pump On/Off

VARIABLE FLOW CONTROL High or Low Jet Pressure





### A NEW SPIN ON SPA JET TECHNOLOGY

The **ARTESIAN ELITE** line showcases a revolutionary breakthrough in hydrotherapy jetting. Each spa features Artesian Spas' own **H<sub>2</sub>O PowerFlow** Jet technology:

- High Flow Rate
- Deep-Tissue Hydrotherapy
- · Multiple Jet Sizes for Maximum Massaging
- Strategically Placed to Target Every Part of Your Body



2" H<sub>2</sub>0 PowerFlow **Direct** 



3" H<sub>2</sub>0 PowerFlow *Mini Roto* 



3" H<sub>2</sub>0 PowerFlow *Mini Massage* 



5" H<sub>2</sub>0 PowerFlow **Roto** 



5" H<sub>2</sub>0 PowerFlow *Hydro Extreme* 



7" H<sub>2</sub>0 PowerFlow **Footblaster** 

### **DESIGNED FOR YOU**

### **LUXURY DESIGN**

The ARTESIAN ELITE design includes 316L stainless steel jets, maintenance-free cabinetry and a high quality cover. Monarch Cabinetry is made of resilient, high-quality material that ensures a long life for your spa. It's beautifully designed with a rich look and a textured feel. The high-quality cover adds a sophisticated finish to the spa.

### PROGRESSIVE WATER PURIFICATION


Clean water should be easy to maintain. That's why we offer several of the most advanced sanitation system options on the market.

### H<sub>2</sub>0 POWERFLOW JETS

The  $H_2$ 0 PowerFlow Jets are exclusive to the ARTESIAN ELITE line and provide a powerful therapeutic massage. These jets are comprised of marine grade 316L stainless steel.


### **TOTAL CONTROL**

The innovative patented **DIRECTFLOW Personal Control**® technology provides the ultimate personalized control and hydrotherapy massage. The new SpaTouch 2 Topside allows adjustments to be made with the touch of a finger.



# **BRIGHT IDEAS**

with the Midnight Glow LED Optional Feature



# STEREO SYSTEMS

OPTIONAL FEATURES TO ENHANCE YOUR EXPERIENCE



### 1) PREMIUM POLK SOUND SYSTEM:

Bluetooth Receiver, AM/FM, appReady
(4) 2 in. Polk Interior Speakers, Power Subwoofer
Optional 6.5 in. Polk Patio Speakers









### 2) BBA<sup>™</sup>2 AUDIO:

Fully Integrated Bluetooth Audio Streaming, (4) 2 in. Polk Interior Speakers, Subwoofer

## PELICAN BAY

The Pelican Bay is the ultimate therapeutic spa experience – designed specifically with large families and entertainment in mind. Whether you are looking for a spacious and luxurious design for yourself, or looking to transform your backyard into the neighborhood hot-spot for entertainment, the Pelican Bay is the choice for you. Its unprecedented 9-seat layout provides top-of-the line hydrotherapy comfort, without sacrificing any important performance metrics.

The Pelican Bay is sure to help strategically and systematically alleviate the stresses of everyday life, in an expansive, relaxing and cutting-edge daily getaway.



## **SPECIFICATIONS**

108 in. x 91 in. x 42 in.

274 cm x 231 cm x 96 cm

9	5	71
SEATS	PERSONAL	HELIX
	CONTROLS	JETS

CEATING CARACITY

SEATING CAPACITY	9	
Dry Weight	1210 lbs	549 kg
WATER CAPACITY	505 GAL	1912 L
Pumps	(5) 3.0 BHP (1.5	HP continuous) 1-Spd
	(2) 0.25 HP 1-Sp	d
DIRECTFLOW		
Personal Control®	5	
JETS DESCRIPTION		
	(2) 7 in. H2O Pov	werFlow Footblaster
	(2) 5 in. H2O Pov	werFlow Hydro Extreme Jet
	(6) 5 in. H2O Pov	werFlow Roto Jet
	(4) 3 in. H2O Pov	verFlow Multi-Massage Jet
	(50) 3 in. H2O Pc	owerFlow Mini Roto Jet
	(6) 2 in. H2O Pov	werFlow Direct Jet
	(1) Ozone Jet	

### PIPER GLEN

The Piper Glen has set a new industry-standard with its state-of-the-art hydrotherapy massage experience. Technological advances have created a personalized control system – allowing each person to create a customizable and unique experience, targeting their own individual areas of tension. The luxurious design of the Piper Glen allows you to ease your tension away with a powerful combination of heat and the latest in hydrotherapy technology. Say goodbye to sore muscles, tension and stress as you relax your body into a state of euphoria – each and every day!



## **SPECIFICATIONS**

91 in. x 91 in. x 42 in.

231 cm x 231 cm x 96 cm

7	5	65
SEATS	PERSONAL	HELIX
	CONTROLS	JETS

SEATING CARACITY

SEATING CAPACITY	7	
Dry Weight	972 lbs	441 kg
WATER CAPACITY	415 GAL	1571 L
Pumps	(5) 3.0 BHP (1.5	HP continuous) 1-Spd
	(2) 0.25 HP 1-Sp	d
DIRECTFLOW		
Personal Control®	5	
JETS DESCRIPTION		
	(2) 7 in. H2O Pov	werFlow Footblaster
	(2) 5 in. H2O Pov	werFlow Hydro Extreme Jet
	(6) 5 in. H2O Pov	werFlow Roto Jet
	(4) 3 in. H2O Pov	werFlow Multi-Massage Jet
	(44) 3 in. H2O Po	owerFlow Mini Roto Jet
	(6) 2 in. H2O Pov	werFlow Direct Jet
	(1) Ozone Jet	

### **DOVE CANYON**

Vacations may be few and far between, but they don't have to be. Transform your backyard into an unforgettable spa experience with the Dove Canyon. *Treat yourself daily, all the while reducing your aches and pains in an instant.* Calm your senses and escape the pressures of your daily routine with this top-of-the-line therapeutic getaway. Equipped with 6 seats, its spacious layout, elegant design and top-notch performance will whisk you away into a vacation-like state of mind.



## **SPECIFICATIONS**

91 in. x 91 in. x 42 in. 231 cm x 231 cm x 96 cm

6	5	67
SEATS	PERSONAL	HELIX
	CONTROLS	JETS

SEATING CAPACITY	6	
Dry Weight	1050 lbs	476 kg
WATER CAPACITY	410 GAL	1552 L
Pumps	(5) 3.0 BHP (1.5 l	HP continuous) 1-Spd
	(2) 0.25 HP 1-Sp	od
DIRECTFLOW		
Personal Control®	5	
JETS DESCRIPTION		
	(2) 7 in. H2O Pov	werFlow Footblaster
	(2) 5 in. H2O Pov	werFlow Hydro Extreme Jet
	(6) 5 in. H2O Pov	werFlow Roto Jet
	(4) 3 in. H2O Pov	werFlow Multi-Massage Jet
	(46) 3 in. H2O Pc	owerFlow Mini Roto Jet
	(6) 2 in. H2O Pov	werFlow Direct Jet
	(1) Ozone Jet	

### **QUAIL RIDGE**

Make your own mental and physical health a top priority this year by implementing the latest in hydrotherapy, the Quail Ridge, as part of your daily routine. The Quail Ridge offers a dedicated lounger with armrests and a dynamic, super-massaging foot and leg well, sure to leave you feeling embraced in a state of unparalleled bliss. Its 4 massage seats coupled with powerful massaging jets will leave you feeling refreshed, renewed and ready to tackle the challenges that await you with an awe-inspiring fluidity and grace. The Quail Ridge is an *investment that will reward your health and well-being* for years to come.



## **SPECIFICATIONS**

91 in. x 79 in. x 42 in. 231 cm x 200 cm x 89 cm

4	4	57
SEATS	PERSONAL CONTROLS	HELIX JETS

EATING CAPACITY	4		
ry Weight	860 lbs	390 kg	
ATER CAPACITY	325 GAL	1230 L	
umps	(4) 3.0 BHP (1.5	5 HP continuous) 1-Spd	
	(2) 0.25 HP 1-S	Spd	
IRECTFLOW			
Personal Control®	4		
ETS DESCRIPTION			
	(2) 7 in. H2O Pov	verFlow Footblaster	
	(2) 5 in. H2O Pov	werFlow Hydro Extreme Jet	
	(6) 5 in. H2O Pov	werFlow Roto Jet	
	(4) 3 in. H2O Pov	verFlow Multi-Massage Jet	
	(36) 3 in. H2O F	owerFlow Mini Roto Jet	
	(6) 2 in. H2O Pov	werFlow Direct Jet	
	(1) Ozone Jet		

## **EAGLE CREST**

If you are looking for a cutting-edge *therapeutic spa experience* with an impressive and intimate layout, the Eagle Crest's prolific design is perfect for you. Its powerful and efficient design utilizes the latest technology to provide you with a one-of-a-kind experience – either indoors or outdoors. The Eagle Crest is equipped with 6 luxurious seats and powerful massaging jets which will *whisk you away into a sea of comfort* every time you enter its lavish embrace.



### **SPECIFICATIONS**

84 in. x 84 in. x 42 in. 213 cm x 213 cm x 96 cm

6	4	55
SEATS	PERSONAL CONTROLS	HELIX JETS

SEATING CAPACITY	6	
Dry Weight	892 lbs	405 kg
WATER CAPACITY	340 GAL	1287 L
Pumps	(4) 3.0 BHP (1.5	HP continuous) 1-Spd
	(2) 0.25 HP 1-Sp	od .
DIRECTFLOW		
Personal Control®	4	
JETS DESCRIPTION		
	(2) 7 in. H2O P	owerFlow Footblaster
	(2) 5 in. H2O P	owerFlow Hydro Extreme Jet
	(6) 5 in. H2O P	owerFlow Roto Jet
	(4) 3 in. H2O P	owerFlow Multi-Massage Jet
	(32) 3 in. H2O	PowerFlow Mini Roto Jet
	(8) 2 in. H2O P	owerFlow Direct Jet
	(1) Ozone Jet	



### **WIRELESS CONTROL**

### BALBOA WORLDWIDE - SPA CONTROL

**Balboa Worldwide WiFi App Module Option** 

The Worldwide WiFi App Module option, allows you to access your hot tub using an app on your smart device (Android™ or iPhone®) via a direct connection anywhere in the local proximity of your tub. Gain access anywhere in your house that you can connect to your local WiFi network, or anywhere in the world you have an internet connection to your smart device via 3G, 4G or WiFi hot spots.

With the app, you can ensure that your hot tub will be ready whenever you want to take a dip. The app provides full interface control so you can set the temperature, turn pumps on and off and even set filtration cycles—all from your smartphone or tablet.

- Set temperature
- Turn on/off pumps
- Set filtration cycles
- Control LED lighting







The app's cloud access cost is free for the first 12 months and after that is \$24 per year. If not renewed after 12 months, the app will continue to operate in local mode only.



### THE ARTESIAN ELITE CLASS

### STANDARD FEATURES

Warranty:

Lifetime Structure<sup>a</sup>

7-Year Surface

5-Year Parts, Labor, Plumbing and Electrical

2-Year on Monarch Elite Cabinets

- 316L Stainless Steel H2O PowerFlow Jet Design
- Clear Dual Footblaster Jets
- All Seasons Shield Covers
- Full Foam with PermaBase ABS Pan
- WhisperPure™ Circulation System with Microfilter
- Monarch Elite Cabinet
- 24 in. AllegroFall
- (4) BellagioFalls
- DynaBrite Elite LED:
  - (1) 5 in. LED Light, (5) 2 in. LED Lights, Illuminates
    Clear Dual Footblaster Jets, BellagioFalls, & 24" AllegroFall
- DIRECTFLOW Personal Control® System
- SpaTouch 2 Topside: 3 Zone Lighting Ready, Color LCD Panel, WiFi Ready (Module Required), Multi-language Interface
- Titanium Heater: 5.5 kW North America (60 Hz), 3.0 kW Export (50 Hz)

### **OPTIONAL FEATURES**

- · Stereo System:
  - 1) Premium Polk Sound System:

Bluetooth Receiver, AM/FM, appReady

(4) 2 in. Polk Interior Speakers, Power Subwoofer

Optional 6.5 in. Polk Patio Speakers

2) bba™2 Audio:

Fully Integrated Bluetooth Audio Streaming, (4) 2 in. Polk Interior Speakers, Subwoofer

- Midnight Glow LED+++:
  - (4) Corner Cabinet Lighting, (4) Side Kick Rail Lighting
- Water Purification:
  - 1) Diamond AOP™
  - 2) Crystal Propure™ Ozone Mixing Chamber
  - 3) Ozonator
  - 4) FROG® @ease™ with SmartChlor™++
- Pump/Heater Valves
- Worldwide WiFi App Module

Download App for Smart Device to Control Spa Wirelessly


### **ACRYLIC SHELL OPTIONS**



Artesian Spas proudly offers cast acrylic shells with an extra level of protection against mold and mildew by using technology that inhibits the growth of bacteria causing odors or stains between cleaning.

STANDARD

**UPGRADES** 







GRANITE, Sierra\*\*



MARBLE, Silver Marble\*\*



LUSTER, White Pearl\*\*




MARBLE, Wispy Blue



LUSTER SWIRL\*,
Tuscan Sun\*\*



LUSTER SWIRL\*,
Midnight Canyon\*\*



LUSTER SWIRL\*, Storm Clouds



LUSTER SWIRL\*, Smoky Mountains\*\*



METALLIX\*,
Glacier Mountain\*\*



# MONARCH CABINETRY

Beautiful, long-lasting Monarch Cabinetry adds years of maintenance-free life to your spa. Panels are made of a durable material that can withstand severe weather conditions and require no painting or staining.



**ROCK CABINETS** 




Javastone



# MONARCH STEPS

These steps are available in the same color options as the spa cabinetry, so they will match the spa seamlessly.









# ALL SEASONS SHIELD COVERS

Our **ALL SEASONS SHIELD** fabric is 100% solution-dyed polyester that's light-weight, extremely durable, environmentally superior and does not absorb water.




Midnight Pinot Stone Sea Oats

# PURIFICATION at its best

### ARTESIAN ELITE brings you the most progressive Diamond AOP™ Water Purification System

The Diamond AOP™ process combines Microfiltration, high efficiency Circulation Pump, and the AquaNova™ UVC & Ozone Spa Sanitizer, to create a highly advanced oxidation process (AOP) for water purification.





This breakthrough system in water-care combines Fresh Mineral Water™ with SmartChlor™ Technology to provide cleaner, clearer and softer spa water that's far easier to maintain.



Built in the USA for the World:
Artesian Spas are sold in over 68 countries.



Corporate Office: 4720 N. Lamb Blvd. | Las Vegas, Nevada 89115

# ARTESIANSPAS.COM















