





#### LIGHT CONTROL

Santa Fe Hampton and Nevada shutters offer optimum light control, allowing the perfect amount of light into your room; keep light to a minimum by closing all the louvres or enable light to flow freely through open louvres and panels.

#### **PRIVACY**

Your choice of shutter style allows you to enhance your privacy without sacrificing natural light flow; choose a café style shutter to enable privacy to the bottom half of the window whilst facilitating full light flow through the upper section.

#### EASY CARE

Santa Fe fauxwood shutters are perfect for areas of high moisture such as kitchens, bathrooms and wet rooms as the material ensures each shutter is 100% waterproof and allows for shutters to be easily cleaned.

### **INSULATION**

Santa Fe Shutters offer the perfect way to regulate temperature. The insulation properties of a framed shutter create a barrier to the cool outside air, whilst our white colour options reflect heat from the sun's rays in the warmer months.

#### HANDCRAFTED FOR YOU

Each Santa Fe Shutter is carefully handcrafted for you, enabling you to have an ultimately bespoke shutter. Choose from a variety of shutter styles, louvre profiles, slat sizes and a palette of on trend contemporary tones.

# QUALITY ASSURANCE

Santa Fe Hampton and Nevada shutters offer a 10 year\* manufacturer's warranty against structural and hardware defects.

<sup>\*5</sup> year warranty on Nevada grey shutters





# BENEFITS OF FAUXWOOD SHUTTERS

Santa Fe Fauxwood Shutters are manufactured from high quality HS Polyvinyl and offer multiple benefits including:

- ▶ Durable with waterproof functionality
- ▶ Suitable for most window designs
- Superior insulation values
- ▶ 9 colour options across 2 ranges
- ▶ Hampton shutters are manufactured in the UK
- ▶ 10 year warranty\*

# CHOOSE YOUR DESIGN


Tailor your Santa Fe shutter to suit your interior style.













# CHOOSE YOUR LOUVRE PROFILE

Santa Fe fauxwood shutters offer a choice of an elliptical or urban blade profile on both Hampton and Nevada shutters.

## ELLIPTICAL



Available in 63mm, 76mm and 89mm

# URBAN



Available in 89mm only







# CHOOSE YOUR LOUVRE SIZE

Choose from the following louvre sizes:


63 MM 76 MM 89 MM

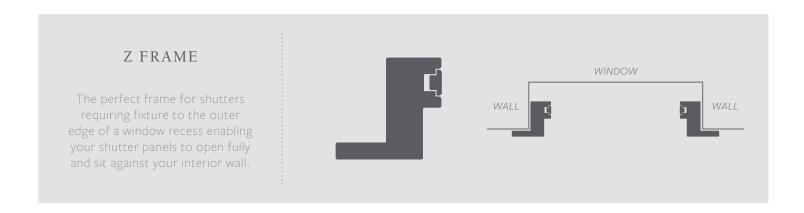


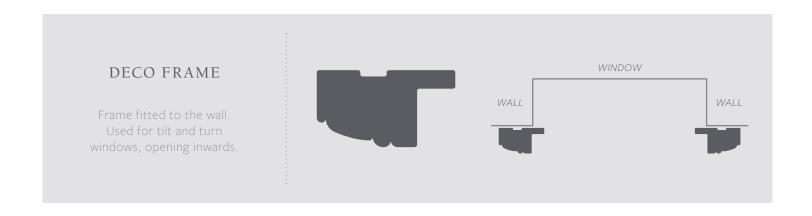


# CHOOSE YOUR SHUTTER FRAME

Choose from the refined selection of shutter frames to enhance the finer details of your hand-crafted shutter.







L and Z frame options are available in various aesthetic finishes. Please refer to product specification to view available options.

# CHOOSE YOUR SHUTTER STILE

In line with your choice of shutter frame, the style of panel closure will allow you to perfect your Santa Fe shutter.


### ASTRAGAL

The vertical sides of the panel are designed to cover the light gap, where 2 panels meet. The small lip offers superior light control.



### RABBET

The vertical sides of the panel have a channel and groove which interconnect to the opposing stile, creating the traditional shutter look.



# LOUVRE OPERATION

Operate your shutter louvres by:

## CENTRAL TILT

Centre tilt rod adds an additional feature to your shutter panels

### OFFSET TILT

Choose to place the tilt rod at an off-set position on the shutter panels

### CLEARVIEW TILT

Clearview eliminates the use of a tilt rod, louvres in each panel are positioned through manoeuvring one louvre.

# SHUTTER COLOURS

The Nevada collection is available in a selection of popular whites and creams to cool grey tones, suited to any interior. The Hampton collection is available in Vivid White and Silk White.



\*Hampton available in Vivid White & Silk White.

