BALUSTRADE SYSTEMS

ARCHITECTURAL

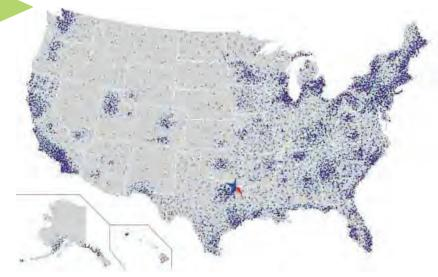
ARCHITECTURAL



Dallas Design Community 4020 N MacArthur Blvd # 122-270 Irving, TX 75038-6419 (214) 613-2285

QUICKSHIP NATIONWID

Standard stocked items ship within 24-72 hours



"What a great company to deal with. The items are well made, well packaged, and shipped quickly. The company is a breeze to work with."

Michael S. Huntsville, AR

"To meet the custom and specific needs of commercial properties in a timely and professional manner is something that is priceless in our line of work. Architectural Bling not only met our demands but exceeded them, and most importantly delivered in perfect time to install and meet our customer's demands. We are completely satisfied and our customers are completely satisfied. You cannot beat that combination of satisfaction!"

> Alejandro S. Houston, TX

"Architectural Bling's delivery is 'amazon-quick' and priced reasonably. The product quality is excellent and the service is really extraordinary. I wish I was always so lucky on "out of amazon" experiences."

> James H. Boston, MA

"Architectural Bling provided an easy solution for a \$3.5 million construction project where the architect didn't know what to use. This was easy and efficient and reasonably priced."

-Frederick R. Baltimore, MD

NOTEWORTHY PROJECTS

ADOLPHUS HOTEL DALLAS BELLAGIO CASINO LAS VEGAS CALIFORNIA ADVENTURE CAESAR'S PALACE LAS VEGAS CVN 77 GEORGE H. W. BUSH DISNEYLAND FORT KNOX FORT LEWIS HARVARD LAW LIBRARY

HILTON HOTELS UNIVERSITY OF KENTUCKY **KROGER'S GROCERY STORES** MARRIOTT RESORTS MARSHALL'S TAJ MAHAL CASINO MARRIOTT BONVOY ODESSA **CLOTHING NATIONAL GALLERY** OF ART NORDSTROM PRESTIGE OCEANFRONT RESORT WHITLEY COUNTY COURTHOUSE RICHARD NIXON LIBRARY

RONALD REAGAN LIBRARY SMITHSONIAN INSTITUTION TARGET US ARMY CORE OF ENGINEERS VALLEY RANCH ISLAMIC CENTER WARNER BROTHERS STUDIOS YELLOWSTONE NATIONAL PARK

ICON KEY



DESIGNATES PRODUCT IS MADE TO ORDER

DESIGNATES PRODUCT IS SHIPPED COMMON CARRIER

DESIGNATES NEW PRODUCT



PRODUCT LEADER = BEST SELLING

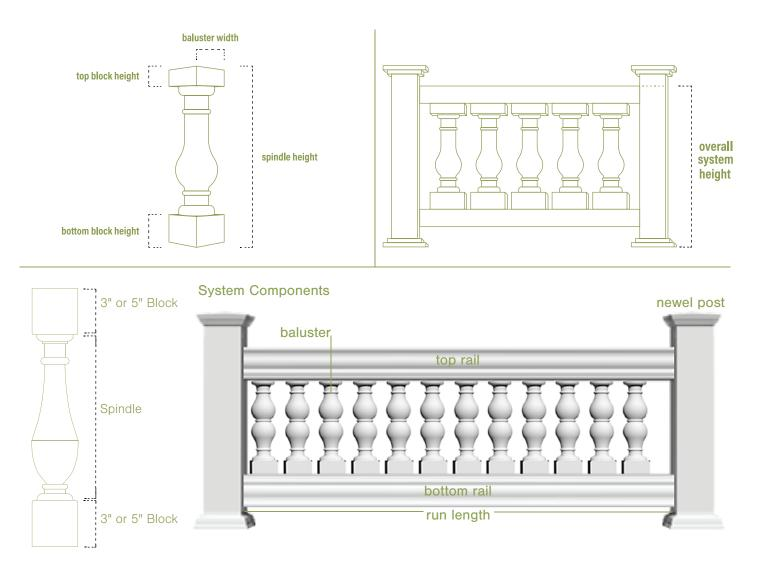


For stunning staircases, terraces and balconies, balustrade is one of the finest architectural elements for creating a dynamic and unique space. Our FiberThane® balustrade is a hybrid system that utilizes the strength and durability of fiberglass with the crisp detail of polyurethane. Our balustrade systems are built from superior low maintenance materials, and meticulously finished to a smooth beautiful appearance ensuring rich detail and quality craftsmanship.

Our exclusive FiberThane® is the only light-weight system that can span 16' lengths without needing a newel post or column, providing a seamless, elegant design. Not only is it the strongest system available, but with our quick-install brackets, it is also the quickest and easiest to install. Additionally, we made sure it is the most cost-effective system you will find and we offer personal consultations and project estimation by our experienced column and balustrade specialists.

214.613.2285 | Info@ArchitecturalBling.com | ArchitecturalBling.com

BALUSTRADEINSIGHTS




WHY CHOOSE THE FIBERTHANE® BALUSTRADE SYSTEM:

- Fiberglass top and bottom rails are more durable than any other material in the market.
- Is light-weight (between 15lbs 22lbs per foot), making it perfect for every application.
- Can span 16' lengths while still passing construction codes.
- Rails are sold in one-foot increments. This means no wasted rail.
- Patent Pending 'Quick-Install' brackets are concealed and provide a completely finished look.
- The 'Quick-Install' brackets allow for quicker installation than traditional methods.
- Over 100 different baluster designs balusters available with either round or square blocks.
- Easiest stair installation you have ever seen. Ask us, we will explain.
- Low Maintenance. Impervious to weather, moisture, and insects.
- Will not crack, chip, or deteriorate.
- All spindles, rails, and newels are 100% unique designs.
- Pre-drilled holes or even full length pre-assembled sections are available.
- Available to ship within 72 hours. Need it faster? Tell us, and we will ship tomorrow!
- More cost-effective than Urethane or FRP systems.
- Lifetime warranty.



BALUSTRADE



	Part Number	Spindle W	Top Block H	Bottom Block H	Spindle H	On Center Spacing	*Overall System H	Spindle Price
Α	BAL05X28AC-A	5"	5" SQ	5" SQ	28"	7-3/8"	42-1/2"	\$112.90
В	BAL05X26AC-D	5"	3" SQ	5" SQ	26"	7-3/8"	40-1/2"	\$108.19
С	BAL05X24AC-G	5"	3" SQ	3" SQ	24"	7-3/8"	38-1/2"	\$101.14
D	BAL05X23AC-J	5"	NONE	5" SQ	23"	7-3/8"	37-1/2"	\$97.61
Е	BAL05X21AC-L	5"	NONE	3" SQ	21"	7-3/8"	35-1/2"	\$94.08
F	BAL05X18AC-N	5"	NONE	NONE	18"	7-3/8"	32-1/2"	\$79.97


FIBERTHANE

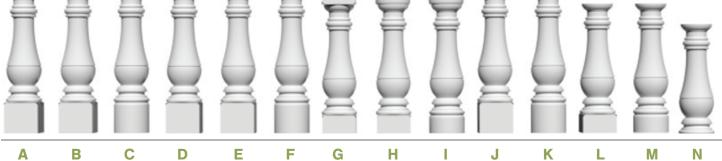
AVALON BALUSTRADE

Top Block		A	AL/	.01	I B	AL	US	TR	AD	E			
			7										
Bottom Block													
									Ē	Ē	E	Ē	Ē
Α	В	С	D	E	F	G	н	I	J	К	L	Μ	Ν

	Part Number	Spindle W	Top Block H	Bottom Block H	Spindle H	On Center Spacing	*Overall System H	Spindle Price
Α	BAL05X28AV-A	5"	5" SQ	5" SQ	28"	6-7/8"	42-1/2"	\$112.90
в	BAL05X28AV-B	5"	5" RD	5" SQ	28"	6-7/8"	42-1/2"	\$112.90
С	BAL05X28AV-C	5"	5" RD	5" RD	28"	6-7/8"	42-1/2"	\$112.90
D	BAL05X26AV-D	5"	3" SQ	5" SQ	26"	6-7/8"	40-1/2"	\$108.19
Е	BAL05X26AV-E	5"	3" RD	5" SQ	26"	6-7/8"	40-1/2"	\$108.19
F	BAL05X26AV-F	5"	3" RD	5" RD	26"	6-7/8"	40-1/2"	\$108.19
G	BAL05X24AV-G	5"	3" SQ	3" SQ	24"	6-7/8"	38-1/2"	\$97.61
н	BAL05X24AV-H	5"	3" RD	3" SQ	24"	6-7/8"	38-1/2"	\$97.61
I.	BAL05X24AV-I	5"	3" RD	3" RD	24"	6-7/8"	38-1/2"	\$97.61
J	BAL05X23AV-J	5"	NONE	5" SQ	23"	6-7/8"	37-1/2"	\$94.08
К	BAL05X23AV-K	5"	NONE	5" RD	23"	6-7/8"	37-1/2"	\$94.08
L	BAL05X21AV-L	5"	NONE	3" SQ	21"	6-7/8"	35-1/2"	\$94.08
М	BAL05X21AV-M	5"	NONE	3" RD	21"	6-7/8"	35-1/2"	\$94.08
Ν	BAL05X18AV-N	5"	NONE	NONE	18"	6-7/8"	32-1/2"	\$79.97

BALUSTRADE

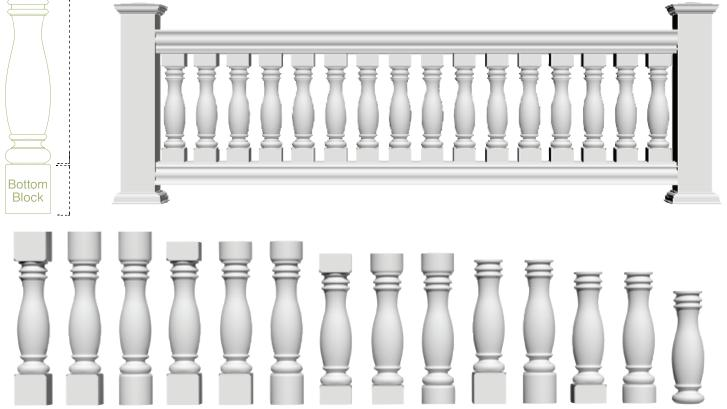




	Part Number	Spindle W	Top Block H	Bottom Block H	Spindle H	On Center Spacing	*Overall System H	Spindle Price
Α	BAL05X28BR-A	5"	5" SQ	5" SQ	28"	6-7/8"	42-1/2"	\$112.90
В	BAL05X28BR-B	5"	5" RD	5" SQ	28"	6-7/8"	42-1/2"	\$112.90
С	BAL05X28BR-C	5"	5" RD	5" RD	28"	6-7/8"	42-1/2"	\$112.90
D	BAL05X26BR-D	5"	3" SQ	5" SQ	26"	6-7/8"	40-1/2"	\$108.19
Е	BAL05X26BR-E	5"	3" RD	5" SQ	26"	6-7/8"	40-1/2"	\$108.19
F	BAL05X26BR-F	5"	3" RD	5" RD	26"	6-7/8"	40-1/2"	\$108.19
G	BAL05X24BR-G	5"	3" SQ	3" SQ	24"	6-7/8"	38-1/2"	\$97.61
н	BAL05X24BR-H	5"	3" RD	3" SQ	24"	6-7/8"	38-1/2"	\$97.61
I.	BAL05X24BR-I	5"	3" RD	3" RD	24"	6-7/8"	38-1/2"	\$97.61
J	BAL05X23BR-J	5"	NONE	5" SQ	23"	6-7/8"	37-1/2"	\$94.08
Κ	BAL05X23BR-K	5"	NONE	5" RD	23"	6-7/8"	37-1/2"	\$94.08
L	BAL05X21BR-L	5"	NONE	3" SQ	21"	6-7/8"	35-1/2"	\$94.08
М	BAL05X21BR-M	5"	NONE	3" RD	21"	6-7/8"	35-1/2"	\$94.08
Ν	BAL05X18BR-N	5"	NONE	NONE	18"	6-7/8"	32-1/2"	\$79.97

FIBERTHANE

Top EMBASSY BALUSTRADE Block Image: Comparison of the second second



Α	В	С	D	Е	F	G	н	I.	J	K	L	Μ	Ν

	Part Number	Spindle W	Top Block H	Bottom Block H	Spindle H	On Center Spacing	*Overall System H	Spindle Price
Α	BAL05X28EM-A	5"	5" SQ	5" SQ	28"	7"	42-1/2"	\$112.90
В	BAL05X28EM-B	5"	5" RD	5" SQ	28"	7"	42-1/2"	\$112.90
С	BAL05X28EM-C	5"	5" RD	5" RD	28"	7"	42-1/2"	\$112.90
D	BAL05X26EM-D	5"	3" SQ	5" SQ	26"	7"	40-1/2"	\$108.19
Е	BAL05X26EM-E	5"	3" RD	5" SQ	26"	7"	40-1/2"	\$108.19
F	BAL05X26EM-F	5"	3" RD	5" RD	26"	7"	40-1/2"	\$108.19
G	BAL05X24EM-G	5"	3" SQ	3" SQ	24"	7"	38-1/2"	\$97.61
Н	BAL05X24EM-H	5"	3" RD	3" SQ	24"	7"	38-1/2"	\$97.61
Т	BAL05X24EM-I	5"	3" RD	3" RD	24"	7"	38-1/2"	\$97.61
J	BAL05X23EM-J	5"	NONE	5" SQ	23"	7"	37-1/2"	\$94.08
К	BAL05X23EM-K	5"	NONE	5" RD	23"	7"	37-1/2"	\$94.08
L	BAL05X21EM-L	5"	NONE	3" SQ	21"	7"	35-1/2"	\$94.08
М	BAL05X21EM-M	5"	NONE	3" RD	21"	7"	35-1/2"	\$94.08
Ν	BAL05X18EM-N	5"	NONE	NONE	18"	7"	32-1/2"	\$79.97

A

В

С

D

Ε

F

G

н

J


L

Μ

Ν

Κ

BALUSTRADE



	Part Number	Spindle W	Top Block H	Bottom Block H	Spindle H	On Center Spacing	*Overall System H	Spindle Price
Α	BAL05X28HM-A	5"	5" SQ	5" SQ	28"	6-7/8"	42-1/2"	\$112.90
В	BAL05X28HM-B	5"	5" RD	5" SQ	28"	6-7/8"	42-1/2"	\$112.90
С	BAL05X28HM-C	5"	5" RD	5" RD	28"	6-7/8"	42-1/2"	\$112.90
D	BAL05X26HM-D	5"	3" SQ	5" SQ	26"	6-7/8"	40-1/2"	\$108.19
Е	BAL05X26HM-E	5"	3" RD	5" SQ	26"	6-7/8"	40-1/2"	\$108.19
F	BAL05X26HM-F	5"	3" RD	5" RD	26"	6-7/8"	40-1/2"	\$108.19
G	BAL05X24HM-G	5"	3" SQ	3" SQ	24"	6-7/8"	38-1/2"	\$97.61
н	BAL05X24HM-H	5"	3" RD	3" SQ	24"	6-7/8"	38-1/2"	\$97.61
I.	BAL05X24HM-I	5"	3" RD	3" RD	24"	6-7/8"	38-1/2"	\$97.61
J	BAL05X23HM-J	5"	NONE	5" SQ	23"	6-7/8"	37-1/2"	\$94.08
Κ	BAL05X23HM-K	5"	NONE	5" RD	23"	6-7/8"	37-1/2"	\$94.08
L	BAL05X21HM-L	5"	NONE	3" SQ	21"	6-7/8"	35-1/2"	\$94.08
М	BAL05X21HM-M	5"	NONE	3" RD	21"	6-7/8"	35-1/2"	\$94.08
Ν	BAL05X18HM-N	5"	NONE	NONE	18"	6-7/8"	32-1/2"	\$79.97

FIBERTHANE

Тор

A

В

С

D

Ε

F

G

Н

J

Κ

L

Μ


Ν

LEGACY BALUSTRADE



	Part Number	Spindle W	Top Block H	Bottom Block H	Spindle H	On Center Spacing	*Overall System H	Spindle Price
Α	BAL05X28LG-A	5"	5" SQ	5" SQ	28"	7"	42-1/2"	\$112.90
В	BAL05X28LG-B	5"	5" RD	5" SQ	28"	7"	42-1/2"	\$112.90
С	BAL05X28LG-C	5"	5" RD	5" RD	28"	7"	42-1/2"	\$112.90
D	BAL05X26LG-D	5"	3" SQ	5" SQ	26"	7"	40-1/2"	\$108.19
Е	BAL05X26LG-E	5"	3" RD	5" SQ	26"	7"	40-1/2"	\$108.19
F	BAL05X26LG-F	5"	3" RD	5" RD	26"	7"	40-1/2"	\$108.19
G	BAL05X24LG-G	5"	3" SQ	3" SQ	24"	7"	38-1/2"	\$97.61
Н	BAL05X24LG-H	5"	3" RD	3" SQ	24"	7"	38-1/2"	\$97.61
I.	BAL05X24LG-I	5"	3" RD	3" RD	24"	7"	38-1/2"	\$97.61
J	BAL05X23LG-J	5"	NONE	5" SQ	23"	7"	37-1/2"	\$94.08
К	BAL05X23LG-K	5"	NONE	5" RD	23"	7"	37-1/2"	\$94.08
L	BAL05X21LG-L	5"	NONE	3" SQ	21"	7"	35-1/2"	\$94.08
М	BAL05X21LG-M	5"	NONE	3" RD	21"	7"	35-1/2"	\$94.08
Ν	BAL05X18LG-N	5"	NONE	NONE	18"	7"	32-1/2"	\$79.97

BALUSTRADE



A B	С	D E	F	G H	1	J	Κ	L	Μ	Ν
Dout Number	Spindle W	Top Block H	Battom Black H	Cnindle H	On Contor	Chaoling	*0		Crainelle	Dries

	Part Number	Spindle W	Top Block H	Bottom Block H	Spindle H	On Center Spacing	*Overall System H	Spindle Price
Α	BAL05X28WE-A	5"	5" SQ	5" SQ	28"	7-5/8"	42-1/2"	\$112.90
В	BAL05X28WE-B	5"	5" RD	5" SQ	28"	7-5/8"	42-1/2"	\$112.90
С	BAL05X28WE-C	5"	5" RD	5" RD	28"	7-5/8"	42-1/2"	\$112.90
D	BAL05X26WE-D	5"	3" SQ	5" SQ	26"	7-5/8"	40-1/2"	\$108.19
Е	BAL05X26WE-E	5"	3" RD	5" SQ	26"	7-5/8"	40-1/2"	\$108.19
F	BAL05X26WE-F	5"	3" RD	5" RD	26"	7-5/8"	40-1/2"	\$108.19
G	BAL05X24WE-G	5"	3" SQ	3" SQ	24"	7-5/8"	38-1/2"	\$97.61
Н	BAL05X24WE-H	5"	3" RD	3" SQ	24"	7-5/8"	38-1/2"	\$97.61
I	BAL05X24WE-I	5"	3" RD	3" RD	24"	7-5/8"	38-1/2"	\$97.61
J	BAL05X23WE-J	5"	NONE	5" SQ	23"	7-5/8"	37-1/2"	\$94.08
К	BAL05X23WE-K	5"	NONE	5" RD	23"	7-5/8"	37-1/2"	\$94.08
L	BAL05X21WE-L	5"	NONE	3" SQ	21"	7-5/8"	35-1/2"	\$94.08
М	BAL05X21WE-M	5"	NONE	3" RD	21"	7-5/8"	35-1/2"	\$94.08
Ν	BAL05X18WE-N	5"	NONE	NONE	18"	7-5/8"	32-1/2"	\$79.97

FIBERTHANE

Тор

A

В

С

D

Ε

F

G

Н

J

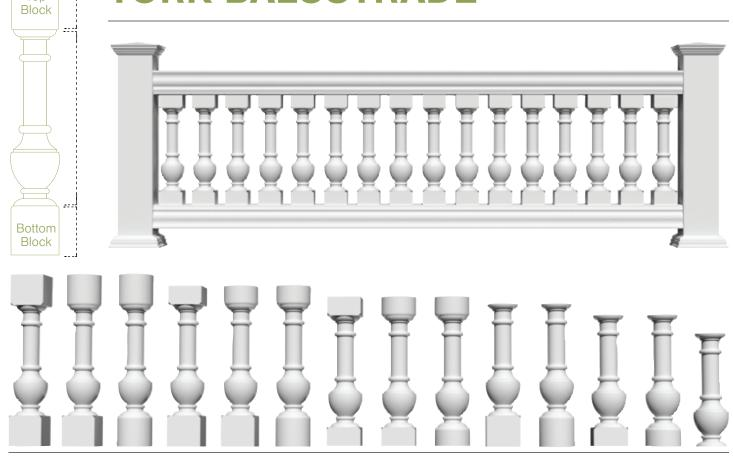
Κ

L

Μ


Ν

YORK BALUSTRADE



	Part Number	Spindle W	Top Block H	Bottom Block H	Spindle H	On Center Spacing	*Overall System H	Spindle Price
Α	BAL05X28YO-A	5"	5" SQ	5" SQ	28"	6-3/8"	42-1/2"	\$112.90
В	BAL05X28YO-B	5"	5" RD	5" SQ	28"	6-3/8"	42-1/2"	\$112.90
С	BAL05X28YO-C	5"	5" RD	5" RD	28"	6-3/8"	42-1/2"	\$112.90
D	BAL05X26YO-D	5"	3" SQ	5" SQ	26"	6-3/8"	40-1/2"	\$108.19
Е	BAL05X26YO-E	5"	3" RD	5" SQ	26"	6-3/8"	40-1/2"	\$108.19
F	BAL05X26YO-F	5"	3" RD	5" RD	26"	6-3/8"	40-1/2"	\$108.19
G	BAL05X24YO-G	5"	3" SQ	3" SQ	24"	6-3/8"	38-1/2"	\$97.61
н	BAL05X24YO-H	5"	3" RD	3" SQ	24"	6-3/8"	38-1/2"	\$97.61
1	BAL05X24YO-I	5"	3" RD	3" RD	24"	6-3/8"	38-1/2"	\$97.61
J	BAL05X23YO-J	5"	NONE	5" SQ	23"	6-3/8"	37-1/2"	\$94.08
К	BAL05X23YO-K	5"	NONE	5" RD	23"	6-3/8"	37-1/2"	\$94.08
L	BAL05X21YO-L	5"	NONE	3" SQ	21"	6-3/8"	35-1/2"	\$94.08
М	BAL05X21YO-M	5"	NONE	3" RD	21"	6-3/8"	35-1/2"	\$94.08
Ν	BAL05X18YO-N	5"	NONE	NONE	18"	6-3/8"	32-1/2"	\$79.97

ECONOMY BALUSTRADE



Α	В	С	D	E	F	G	н	1
Key	Ра	rt Number	Spindle Wi	dth Sp	indle Height	On Center	Spacing	Spindle Price
А	BA	L02X24ST	2 1/2"		24"	5-1.	/4"	\$42.34
В	BA	L02X28ST	2 1/2"		28"	5-1	/4"	\$50.57
С	BA	L02X32ST	2 1/2"		32"	5-1.	/4"	\$58.80
D	BA	L02X36ST	2 1/2"		36"	5-1.	/4"	\$65.87
E	BA	L04X19TR	4 1/4"		19"	5-7.	/8"	\$61.15
F	BA	L04X23TR	4 1/4"		23"	5-7	/8"	\$76.44
G	BA	L04X27TR	4 1/4"		27"	5-7.	/8"	\$88.20
Н	BA	L05X24OX	5"		24"	7-5	/8"	\$82.32
I	BA	L05X28OX	5"		28"	7-1	/2"	\$92.90



FIBERTHANE RAILING

RAILING

Top Rail



I

7 1/8" W	
	-
	-
-	
5 3/8" W	

Part #	RAIL LENGTH	\$ PRICE
TR07X012	1'	\$28.81
TR07X024	2'	\$57.62
TR07X036	3'	\$86.44
TR07X048	4'	\$115.25
TR07X060	5'	\$144.06
TR07X072	6'	\$172.87
TR07X084	7'	\$201.68
TR07X096	8'	\$230.50
TR07X108	9'	\$259.31
TR07X120	10'	\$288.12
TR07X132	11'	\$316.93
TR07X144	12'	\$345.74
TR07X156	13'	\$374.56
TR07X168	14'	\$403.37
TR07X180	15'	\$432.18
TR07X192	16'	\$460.99

HITES		
Part #	RAIL LENGTH	\$ PRICE
BR07X012	1'	\$28.81
BR07X024	2'	\$57.62
BR07X036	3'	\$86.44
BR07X048	4'	\$115.25
BR07X060	5'	\$144.06
BR07X072	6'	\$172.87
BR07X084	7'	\$201.68
BR07X096	8'	\$230.50
BR07X108	9'	\$259.31
BR07X120	10'	\$288.12
BR07X132	11'	\$316.93
BR07X144	12'	\$345.74
BR07X156	13'	\$374.56
BR07X168	14'	\$403.37
BR07X180	15'	\$432.18
BR07X192	16'	\$460.99

Bottom Rail

RAIL BRACKETS

Part #

FTBRACKETS Rail Installation Kit (2 brackets) \$47.04 $\bigcirc \bigcirc \bigcirc$

'QuickInstall' rail brackets are exclusive to our system, and will save hours in the installation process. Concealed inside the rails, they offer the cleanest installation look available.

NOW OFFERING RADIUS RAILING

When measuring curved balustrade, provide radius OR width and projection of the project area. Call or email for a quote.



PERFECT FOR HISTORIC RESTORATION LIGHT WEIGHT FOR EASIER INSTALLATION

EWELS&ACCESSORIES

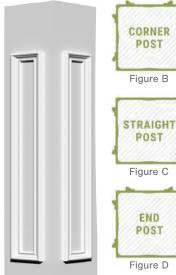
CAPS & BASES

	Part #	Description
	NPC08X08F	Flat Newel Post Cap for 8"
Flat Cap	NPC10X10F	Flat Newel Post Cap for 10"
	NPC12X12F	Flat Newel Post Cap for 12"
	NPC08X08P	Peaked Newel Post Cap for 8"
	NPC10X10P	Peaked Newel Post Cap for 10"
Peaked Cap	NPC12X12P	Peaked Newel Post Cap for 12"
	NPB08X08	Trim Base for 8"
	NPB10X10	Trim Base for 10"
Trim Base	NPB12X12	Trim Base for 12"

NEWEL POSTS

	T.	
		PLAIN POST
		Figure A

	Part #	Fig.	W	н	\$
27.	NWL08X40PL	А	8"	40"	\$123.48
IN	NWL08X40CP	В	8"	40"	\$184.63
τ III	NWL08X40SP	С	8"	40"	\$184.63
223	NWL08X40EP	D	8"	40"	\$241.08
	NWL08X48PL	А	8"	48"	\$135.24
eΑ	NWL08X48CP	В	8"	48"	\$199.92
	NWL08X48SP	С	8"	48"	\$199.92
	NWL08X48EP	D	8"	48"	\$241.08
	NWL10X40PL	А	10"	40"	\$199.92
	NWL10X40CP	В	10"	40"	\$264.60
	NWL10X40SP	С	10"	40"	\$264.60
	NWL10X40EP	D	10"	40"	\$305.76
	NWL10X48PL	A	10"	48"	\$211.68
	NWL10X48CP	В	10"	48"	\$276.36
	NWL10X48SP	С	10"	48"	\$276.36
	NWL10X48EP	D	10"	48"	\$317.52
	NWL12X40PL	А	12"	40"	\$358.68
	NWL12X40CP	В	12"	40"	\$423.36
	NWL12X40SP	С	12"	40"	\$423.36
	NWL12X40EP	D	12"	40"	\$464.52
	NWL12X48PL	А	12"	48"	\$382.20
	NWL12X48CP	В	12"	48"	\$446.88
ER	NWL12X48SP	С	12"	48"	\$446.88
	NWL12X48EP	D	12"	48"	\$488.04



	OSI II	NSTALLATION KIT
Part #	\$	Description
FTNEWKIT	\$12.00	4 - Brackets, Back Plates, Washers, Bolts, and Nuts

FINIALS

\$18.82

\$23.52

\$30.58

\$18.82

\$23.52

\$30.58

\$35.28

\$42.37



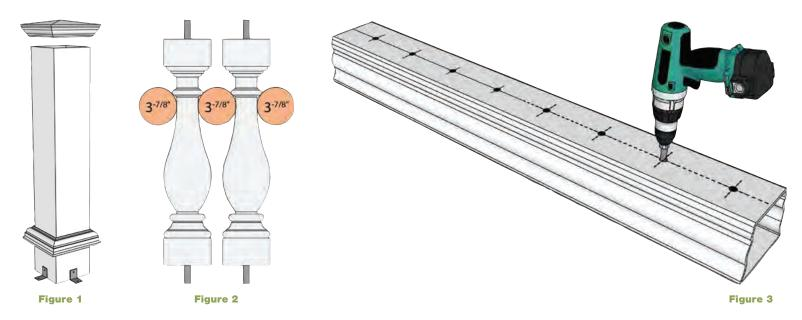
		Part #	Description	\$
		PT03X03BA	3"W x 3 3/4"H	\$15.52
		PT04X05BA	4"W x 5"H	\$22.51
-		PT05X06BA	5"W x 6 1/4"H	\$19.82
		PT06X07BA	6"W x 7 1/2"H	\$31.67
Ba	II Тор	PT07X08BA	7"W x 8 3/4"H	\$85.22
d	PT03X03BH	3"W x 1 1/2"D	3 3/4"H Half	\$8.27
Ball Top	PT04X05BH	4"W x 2"D x 5"	"H Half	\$11.44
Bal	PT05X06BH	5"W x 2 1/2"D	x 6 1/4"H Half	\$16.03
Half	PT06X07BH	6"W x 3"D x 7	1/2"H Half	\$27.48
Ĥ	PT07X08BH	7"W x 3 1/2"D	x 8 3/4"H Half	\$43.50
	8	Part #	Description	\$
		FIN02X06UR	2"W x 6"H	\$22.48
		FIN02X08UR	2 5/8"W x 8"H	\$33.84
		FIN03X10UR	3 3/8"W x 10"H	\$46.94
1		FIN04X12UR	4"W x 12"H	\$58.70
- 7		EINIOEX4 ELID		¢00.0

U		FIN02X08UR	2 5/8"W x 8"H	\$33.84
		FIN03X10UR	3 3/8"W x 10"H	\$46.94
2		FIN04X12UR	4"W x 12"H	\$58.70
ī	Jrn	FIN05X15UR	5"W x 15"H	\$86.24
	FIN02X06UH	2"W x 1"D x 6	"H Half	\$11.58
	FIN02X08UH	2 5/8"W x 1 3	/8"D x 8"H Half	\$17.49
	FIN03X10UH	3 3/8"W x 1 5/	8"D x 10"H Half	\$18.70
	FIN04X12UH	4"W x 2"D x 1	2"H Half	\$24.04
'	FIN05X15UH	5"W x 2 1/2"D	x 15"H Half	\$45.92

Half Urn

214.613.2285	Info@ArchitecturalBling.com	ArchitecturalBling.com
--------------	-----------------------------	------------------------

FIBERTHANE



BALUSTRADE INSTALLATION INSTRUCTIONS

1. Installing Newel Posts (Figure 1)

- A. Use the installation kit or appropriate installation hardware.
- B. Slide the trim collar down to cover up the hardware and glue the collar in place.
- C. Glue the post cap in place with PL Premium.

2. Determine Rail Lengths

A. Measure the distance for each section of the balustrade you need.

B. Cut your top and bottom rails to the lengths that you measured for each section. Cut rails 1/4" shorter than needed if using the Quick-Install installation brackets. The rail installation brackets will make up for this 1/4".

3. Calculate Number of Spindles Needed for Each Section (Figure 2)

A. Divide each section length by the spindle's 'Recommended On-Center Spacing.' This is the maximum spacing to pass the nation-wide 4" sphere code.

B. Round up to the nearest full number. This is how many spindles you are going to use.

4. Spindle Spacing and Pre-Drilling (Figure 3)

A. Take the number of spindles that you calculated in step #3 and divide the section's length by that number. This will give you the exact on-center-spacing for that specific section (each section that is a different length will have slightly different on-center-spacing).

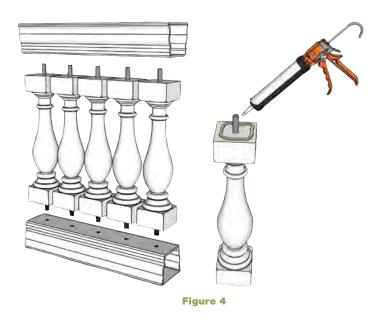
B. Find and mark the centerline on the top and bottom rails.

C.Take the on-center-spacing calculated in "A", and divide it by 2. This will give you the distance from the newel post or wall to drill your first hole. Drill your first hole at this point on the centerline.

D. Drill each additional hole along the centerline at a distance of the on-center-spacing calculated in "A" until all holes are drilled for the section.

CUSTOM TOP AND BOTTOM RAILS MADE TO ORDER PERFECT FOR HISTORIC RESTORATION LIGHT WEIGHT FOR EASIER INSTALLATION

BALUSTRADE



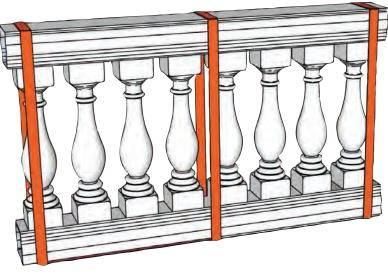


Figure 4

5. Assemble Each Section (Figure 4)

A. Apply a small bead of PL Premium adhesive to the bottom of each spindle. Insert the bottom of the spindle rods into the pre-drilled holes on the bottom rail. Do this for every spindle in the section.

B. Apply a small bead of PL Premium adhesive on the top of each spindle.C. Place the top rail over the spindles, inserting the spindle rods into the pre-drilled holes on the top rail.

D. Use straps to hold the balustrade section together while the adhesive dries.

E. PL Premium normally dries within 24 hours.

F. Remove excess adhesive.

G. Remove straps once adhesive sets.

6. Attach the Assembled Sections to the Newel Posts or Wall (Figure 5)

- A. Apply a bead of adhesive to the rail installation bracket insert.
- B. Insert the rail installation brackets into each side of the top and bottom rail.
- C. Screw the railing brackets into your newel posts/wall.

NOTE: The finished system must be painted with an exterior grade 100% acrylic latex paint.

For stair applications, taller top and bottom blocks are recommended. Provide rise and run of steps to determine angle of stairs.

Call for stair or round column application installation instructions.







Figure 5

WARRANTYINFO

Architectural Specifications Architectural Bling Polyurethane

1.1 Product Description



1.1.1	Architectural Bling pounds per cubic foot. The Architectural Bling urethane process provides a greater skin density than core density for increased durability.
1.1.2	All products are manufactured with a white or semi-white color coating. Further, these products receive a primer coat finish before they are shipped to customers. The combination of the integral shell-like skin, the barrier coat, and the primer top coat provide an excellent substrate for durable finishes.
1.1.3	Ultra violet rays do not affect properly coated products.
1.1.4	The compressive strength of polyurethane products falls within the 300-400 P.S.I. range. (The parts are not intended for structural use).
1.1.5	The tensile strength of polyurethane products falls within the 350-400 P.S.I. range. (The parts are not intended for structural use.)
1.1.6	The degree of flexibility of any given polyurethane product is determined by the size and shape of its cross section.
1.1.7	Architectural Bling urethane has a closed cell structure which provides protection from most solvents and renders it almost completely hydrophobic. It will not rot.
1.1.8	All Architectural Bling urethane products do not support the growth of mildew and fungus and further provide no nutritional value for other organisms such as small rodents.

1.2 Submittals

2.1.1

1.2.1 Submit Architectural Bling urethane product data and shop drawings for customer approval.

2.1 Acceptable Manufacturer

Architectural Bling, Inc. 1410 G Avenue Plano, TX 75074 Phone: 214.613.2285 Email: Admin@ArchitecturalBling.com Web: ArchitecturalBling.com

3.1 Installation

3.1.1	Architectural Bling, Inc. urethane products are handled in the same manner as wood millwork.
3.1.2	Architectural Bling adhesives: refer to model PL Premium.
3.1.3	Fasteners refer to nails, screws, bolts etc.
3.1.4	Architectural Bling adhesives and fasteners must be used for installing all Architectural Bling products on concrete, metal, vinyl or wood. Adhesive must be used on all joints to ensure the beauty of your installation for years to come.

WARRANTYINFO

Architectural Specifications Architectural Bling Polyurethane

ARCHITECTURAL

3.2 Finishing

3.2.1 Architectural Bling, Inc. products are supplied with a white or beige primer base coat, ready for finishing top coat. A good quality exterior or latex or oil base paint may be used on rigid Architectural Bling product. The surface must be clean, dry, and free from all greases or waxes before all finish work has begun.

3.3 Wa	3.3 Warranty		
3.3.1	Architectural Bling, Inc. warrants its urethane product upon the following conditions against defects in materials and workmanship for the product's lifetime when used and installed under recommended conditions. Purchaser and installer must inspect each piece prior to installation. Both parties waive all defects which could have been discovered by reasonable inspection prior to installation.		
3.3.2	Warranty will automatically be void if Architectural Bling installation methods are not used as per section on Installation.		
3.3.3	In the event claim is made under this warrant, Architectural Bling has the right to inspect the part and determine at their discretion, that the parts supplied are defective. Architectural Bling will repair, or if necessary, replace the defective parts if returned freight prepaid to Architectural Bling place of manufacturing. If Architectural Bling determines the parts cannot be repaired or replaced, Architectural Bling will refund to the distributor the amount paid to Architectural Bling for the said defective parts.		
3.3.4	Architectural Bling shall have no liability to any person, firm, or corporation whatsoever for incidental or consequential damages such as but not limited to labor, finishing, parts damaged by freight carriers, freight, installation, lost profits, and lost sales or the like.		
3.3.5	No purchaser may take any deduction or credit against any amount owed to Architectural Bling or make any charge back without the expressed written consent of Architectural Bling, Inc		
3.3.6	No purchaser may take any deduction or credit against any amount owed to Architectural Bling or make any charge back without the expressed written consent of Architectural Bling, Inc		

MSDS Polyurethane



Section 1	General Product 8	Company Information
Address	Architectural Bling, Ind Dallas Design District 105 Turtle Creek Blvd Dallas, TX 75207	
Telephone Fax	214.613.2285	
Chemical Name	MSDS Polyurethane	
Section 2	Hazardous Ingre	edients
Hazards	None Known	
Section 3	Physical / Chem	ical Characteristics
Density Boiling Point Vapor Pressure Melting Point Vapor Density Evaporation Rate Appearance Odor	5 - 42 lbs per cubic f N/A Material is Solid N/A Material is Solid N/A N/A N/A Exterior - White, Off- Yellow Interior - Whi None	d d White, or
Section 4	Fire & Explosion	Hazard Data
Flash Point Extinguishing Method Special Fire ighting Procedu Unusual Fire & Explosion Haz		in EXCESS of 750 degrees F Dry Chemical, CO2, Foam, or Water Wear approved self-contained breathing apparatus N/A zero VOC
Section 5 Rea	activity Data	
Stability		Stable - Yes Unstable - No
Conditions to Avoid Hazardous Decomposition Pr	oducts	Avoid an open flame in Excess of 750 degrees F Combustion may form CO, CO2, Benzene, Nitrogen Oxides, and/or Hydrogen Cyanide.
Hazardous Polymerization		None will occur

MSDS Polyurethane



Section 6	Health Hazard Data
Acute	Cutting, Grinding, or Sanding polyurethane foam can generate dust. This dust may cause respiratory irritation if inhaled.
Routes of Entry	
Skin	Possible
Ingestion	Possible
Threshold Limit Value (TLV)	None Established
Chronic	None Known
Signs/Symptoms of Exposure Emergency/First Aid	Eye and/or respiratory tract irritation. Redness and/or swelling on areas of contact.
Inhalation	Remove from area if dust is inhaled. Consult physician if irritation continues.
Eye Contact	Flush eyes with water. Consult physician if irritation continues.
Section 7	Precautions for Safe Handling and Disposal:
Waste Disposal Method:	Disposal in accordance with local, state, and federal regulations for disposal of solid waste.
Special Precautions:	N/A N/A
Steps to be taken if material is released or spilled	
Section 8	Control Measures
Respiratory Protection: Ventilation: Protective Gloves:	No Respirator necessary. Adequate ventilation when cutting or sanding is required. Not necessary, but suggested.

 Eye Protection:
 Safety glasses with eye shields when cutting or moving.

 Other Destention Obstitution on Safety glasses with eye shields when cutting or moving.

Other Protective Clothing or Eye wash station should be available. Equipment:

NOTE: All information is this document is believe to be accurate as of 8/1/2015

WARRANTY**INFO**

Architectural Bling® Thermoformed PVC Millwork General Information & Limited Lifetime Warranty

Architectural Bling warrants its line of P C products including those listed below, as follows

Architectural Bling warrants to the owner of a property on which any of the above products have been installed that they are free from manufacturing defects which result in crac ing, splitting, and excessive fading under normal weather conditions for a lifetime. This warranty is sub ect to the following limitations

1. The warranted product must have been installed in accordance with the manufacturer s installation instructions. Products not installed in this manner will not be warranted.

2. Architectural Bling shall solely determine whether the product was installed according to its installation instructions.

3. In the case of a claim of excessive fading, the homeowner is advised that some degree of fading over time is expected. Therefore, **Architectural Bling** shall solely determine whether the amount of fading in any particular case is excessive. **Architectural Bling** will not be held responsi-ble for fading, peeling, cracking or any other deterioration of finishes applied by any third parties.

4. The owner shall have the burden of establishing to Architectural Bling s reasonable satisfaction the date of purchase of the product on which a claim is made.

5. In the event of a claim during the warranty period, Architectural Bling at its sole option will either a repair or replace the warranted product s without charge to the owner, or b if Architectural Bling is unable to repair the product in a commercially reasonable fashion and if Architectural Bling is unable to replace the product for example, because it has been discontinued, or notwithstanding that the product may be repaired or replaced, the homeowner nevertheless chooses to accept a refund, Architectural Bling will refund to the homeowner a sum e ual to the actual price paid for the product at the time of purchase less reasonable depreciation from the date of purchase, which shall be determined as outlined above, to the date of the claim.

6. This warranty excludes reasonable travel expenses and labor charges incurred by Architectural Bling and/or its contractors in removing and/or replacing a warranted product.

7. If **Architectural Bling** attempts a reasonable number of times to repair a defective product under this warranty but those attempts are unsuccessful, **Architectural Bling** at its option may either replace the product or pay a refund to the homeowner as provided above.

8. This warranty will not cover claims for the following a damage to or failure of a warranted product resulting from acts of the owner or the installer, b damage to or failure of the product resulting from unreasonable use or the failure to reasonably maintain the product after the date of purchase.

9. THE PRO ISIONS OF THIS WARRANTY ARE IN IEU OF ANY OTHER WARRANTY E PRESS OR IMP IED INC UDING SPECIFICA Y, UT NOT IMITED TO ANY WARRANTY OF MERCHANTA I ITY OR FITNESS FOR A PARTICU AR PURPOSE.

10. THE O IGATIONS AND IA I ITIES OF **ARCHITECTURAL BLING** UNDER THIS WARRANTY OR UNDER ANY IMP IED WARRANTY WHICH IS APP ICA E DESPITE THE PRECEDING DISC AIMER ARE IN IEU OF A OTHER O IGATIONS OR IA I ITIES INC UDING, WITHOUT IMITATION, IA I ITY FOR INCIDENTA, CONSE UENTIA AND/OR ANY OTHER DAMAGES ASED UPON ANY THEORY OF RECO ERY AT AW OR IN E UITY INC UDING SPECIFICA Y ANY THEORY OF NEG IGENCE, REACH OF CONTRACT, REACH OF WARRANTY, OR STRICT IA I ITY.

WARRANTY**info**

Architectural Bling[®] Urethane Millwork General Information & Limited Lifetime Warranty

Before you use or install any Architectural Bling urethane products, please review the information below. Architectural Bling urethane products:

- Should be used for decorative applications only (unless clearly stated otherwise in catalog)
- Easier to repair than wood. With the use of wood filler or automotive filler, dents or gashes of any size can be quickly filled.
- Will resist all natural elements, except for direct sunlight to the unpainted yellow/tan underside of the millwork. Urethane products must be properly painted within 30 days of installation. We recommend painting the product before installation and touching it up after installation is completed. Exterior products must be painted with an exterior grade 100% acrylic latex paint and UV protectant as needed.
- It is important to fill damaged or cut surfaces within a few days.
- Withstand temperatures of above 140°F.
- Should never be installed with mechanical fasteners only. Best installation requires non-corrosive fasteners along with urethane base PL Premium Adhesive.
- Smaller molding profiles should not be stored in extreme heat. Architectural Bling urethane products should be acclimated for two days prior to installation.
- May require altered installation procedures to meet local specifications. Please check local building codes prior to installing.

Architectural Bling Urethane Millwork Limited Lifetime Warranty

Architectural Bling provides a LIFETIME WARRANTY to the original purchaser of our line of urethane millwork. This LIFETIME WARRANTY provides that the urethane material will be free from manufacturer defects in material and workmanship under approved normal use.

If a defect is discovered in an Architectural Bling urethane product and the above conditions have been met, the customer should notify us in writing within thirty (30) days of discovering the said defect. The customer may be required to return the product to Architectural Bling for evaluation when applicable. Architectural Bling will then review the product and installation methods, and determine if replacement, repair, or refund is appropriate. This warranty does not cover or include labor, transportation costs, or any other expenses incurred in connection with the purchase, use, or installation of the item(s). Replacements, repairs, or refunds are the only options under this limited warranty.

Architectural Bling defines seacoast as within three (3) miles from a coastal seashore. If you live in a seacoast environment, the warranty coverage is different for certain product components due to environmental factors, such as salt spray and other abrasive materials. Additional maintenance including preferred coatings is required in a seacoast environment.

This limited warranty does not cover damage from the result of mishandling in transportation, acts of God, customer modifications, vandalism, misuse, abuse, improper maintenance, unreasonable care, or other causes that did not arise from manufacturer defects in workmanship and/or materials. No person, retailer, sales rep, dealer, service facility, or entity of any type is authorized to change, modify, or amend the terms of this limited warranty in any manner. Architectural Bling shall not be liable to the customer or to any other entity for any incidental or consequential damages or loss of profit from any defect in any items.

WARRANTYINFO

Architectural Bling[®] PVC Millwork General Information & Limited Lifetime Warranty

Terms: Subject to the terms and conditions of this Warranty, Architectural Bling warrants to the Homeowner that PVC products are free from manufacturing defects in material and workmanship if installed according to our installation instructions, and will not rot, peel, flake, corrode, blister, split, chip, fade excessively or fade unevenly when exposed evenly. While you own your home, this Warranty will remain in effect for your lifetime. This warranty is not transferable. Architectural Bling reserves the right to discontinue, modify or otherwise alter any of its products, including color, without prior notice. This Warranty is made exclusively and specifically to the person(s) who both owns and continuously resides in the home on which the products are installed (herein "Homeowner") if that person is the original purchaser of Architectural Bling's product(s) covered under this warranty. This warranty is also made to a Homeowner who purchases a newly constructed residence on which the product is installed directly from the builder. Where Architectural Bling's product(s) are installed on a structure (i) not occupied exclusively by the Homeowner (including his or her immediate family), (ii) used for income producing purposes, or (iii) used in a public or semi-public application, such as (but not limited to) a condominium, apartment building, house of worship, school, medical facility, senior living facility, government building, hotel, etc., then the warranty is made solely to the original owner of the structure ("Commercial Owner") and is not transferable.

The term of the Commercial Owner's warranty is 50 years, prorated below. If Architectural Bling determines that its product(s) have a manufacturing defect covered under the Terms of this Warranty, Architectural Bling will at its option, either (1) refund the

purchase price of the material, or (2) replace any product it determines has a manufacturing defect. In no event shall ABling be responsible for any labor charges. the event of In repair, refinishing replacement, or coating, the warranty applicable to the original product(s) shall apply to the repaired, replaced, refinished or coated product and will extend for the balance of the original term of the warranty period. These remedies are the sole remedies for any defect of the product.

Number of years after installation	Covered on prorated basis:
Up to 5	100%
6	90%
7	80%
8	70%
9	60%
10-12	50%
13-15	30%
16-50	20%

Normal Weathering is defined as exposure to ultraviolet sun light and extremes of weather and atmosphere, which will cause any colored or painted surface to fade, darken, chalk or acquire a surface accumulation of dirt or stains. The severity of these conditions depends on air quality, the geographic location of the property and other local conditions over which ABling has no control. ABling shall determine, at its discretion, whether the siding is suffering from normal weathering (which is not covered by warranty). This conclusion shall be based on whether the product(s) evidences a change in color in excess of the Hunter Units as calculated according to ASTM D2244, as outlined in the chart herein. Product(s) must have been exposed to the same weathering conditions and not partially covered by other materials such as shutters, awnings, porticos or other materials.

Owner	Normal Delta E	Proration Schedule
Original Homeowner	4	100%
Commercial Homeowner	4	Follows product coverage above

WARRANTYINFO

THIS WARRANTY IS GIVEN IN LIEU OF ALL OTHER WARRANTIES, LIABILITIES OR OBLIGATIONS OF ARCHITECTURAL BLING, INC, EITHER EXPRESSED OR IMPLIED, EXCEPT THAT THE DURATION OF ANY IMPLIED WARRANTIES OF MERCHANTABILITY AND FITNESS FOR A PARTICULAR PURPOSE ARE LIMITED IN TIME TO THE DURATION OF THIS WARRANTY. ARCHITECTURAL BLING SHALL IN NO EVENT BE LIABLE FOR CONSEQUENTIAL OR INCIDENTAL OR SPECIAL DAMAGES OF ANY KIND. YOUR EXCLUSIVE REMEDY SHALL BE ENFORCEMENT OF THIS WARRANTY UPON THE TERMS AND CONDITIONS HERIN CONTAINED. NO REPRESENTATIVE OF ARCHITECTURAL BLING OR ITS DISTRIBUTORS OR DEALERS IS AUTHORIZED TO MAKE ANY CHANGE OR MODIFICAITON TO THIS WARRANTY.

Some States do not allow limitations on how long an implied warranty lasts, so the foregoing limitation may not apply to you.

Some States do not allow the exclusion or limitation of incidental or consequential damages, so the above limitation or exclusion may not apply to you.

Architectural Bling PVC Millwork Limited Lifetime Warranty

Architectural Bling provides a LIFETIME WARRANTY to the original purchaser of our line of PVC millwork. This LIFETIME WARRANTY provides that the PVC material will be free from manufacturer defects in material and workmanship under approved normal use.

Architectural Bling's warranty covers only manufacturing defects identified above. This warranty does not cover damage caused by other factors, including but not limited to: normal weathering (defined below), misuse, negligence or improper installation, failure to provide reasonable maintenance to prevent accumulation of dirt, mildew, staining materials, pollution, exposure to chemical products or incompatible cleaners, alterations like applying incompatible coatings, stains or varnishes (see technical information for compatible coatings if any), improper handling or storage, defects in the wall structure (materials or construction) on which Architectural Bling's products are installed which cause failure, such as movement, cracking or settling of the wall, foundation or building, deformation caused by high heat sources including but not limited to grills, fire pits, foil sheathing, low e-glass windows and low e-glass doors, damage caused by animals or insects, impact of foreign objects, hail, lightning, fire, hurricane, tornadoes, or other Acts of God, vandalism, intentional damage, riot or insurrection.

The claimant must provide date of installation and proof of property ownership. The claimant may be required to submit a sample of the defective materials for analysis. This sample may need to be removed from the property at the property owner's expense. Architectural Bling will analyze the material claimed to be defective and determine the validity of the claim.



The Architectural Bling Collections

3D Wall Panels Crown Moulding Crown Moulding Sytems Moulding Blocks Panel Moulding Panel Moudling Systems Casing Baseboard Rosettes Appliques & On lays **Drops & Swags** Stair Brackets Sconces & Shelves **Brackets** Corbels Niches Ceilding Medallions **Ceiling Rings** Ceiling Domes **Ceiling Tiles**

Plinths & Bases Capitals Surrounds **Balustrade** Rustic Timber Brackets **Rustic Timber Corbels** Rustic Timber Raftertails Rustic Timber Outlookers **Rustic Timber Gable Brackets** Rustic Timber Gable Vents **PVC Gable Vents** Urethane Gable Vents Steel Brackets **Iron Brackets** Wood Ceiling Medallions Wood Crown Moulding Wood Brackets Wood Corbels Wood Capitals & Bases Wood Cabinet Columns

214.613.2285 Sales@ArchitecturalBling.com



ARCHITECTURAL BLING Inc. Phone 214.613.2285 4020 N MacArthur Blvd. Suite 122-270 IRVING, Tx 75038

www.ArchitecturalBling com