

Entry Doors by Design



2021 Architectural Home Styles Guide

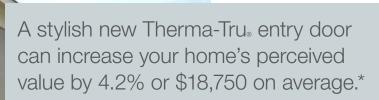








What a difference a door makes.



- National Home Valuation Study



A new entry door can pay for itself – and then some – giving you and your customers more bang for your buck.

What if you could:

- Improve the first impression of your home?
- Potentially increase prospective buyers?
- Potentially increase the perceived value of your home?

You can do just that by enhancing curb appeal with a stylish new Therma-Tru door.







98% of homebuyers who searched online found photos to be useful, making curb appeal a great opportunity to grab their attention.¹



Homeowners who choose a stylish new Therma-Tru entry door can see more than 2 times the return on their investment.*



Homebuyers spend nearly twice the amount of time looking at the curb appeal photo in a real estate listing than any other photo.¹



A smart investment, a new Therma-Tru entry door can increase your home's perceived value by 4.2% or \$18,750 on average.*

www.about.com

*Based on a nationwide survey conducted on behalf of Therma-Tru. For more details, visit www.thermatru.com/curbappeal. Not based on actual home sales. Not a guarantee of investment returns, increase in value or selling price. Based on a nationwide survey of consumers' estimates of perceived home value based on exterior appearance. Results may vary based on region and home style. Therma-Tru's "National Home Valuation Study" was commissioned by Therma-Tru in 2015 and conducted by TNS, and independent provider of Internet-based research.

The door says a lot about a home. Let us help you find inspiration.



Choose a door that brings out the best of your home's style. It starts with a stylish front entry door from Therma-Tru.

The Latest Home	
Design Trends	4–5
Home Styles	
Modern	6–7
Traditional	8–9
Craftsman	10–11
Colonial	12–13
European	14–15
Coastal	16–17
Southwest	18–19
Victorian	20–21

Other inspired entries for around the house 22–23

Home entry options and considerations 24–27

Using this Guide

For simplicity, all examples shown are 3'0" x 6'8" single doors. More sizes and configurations are available. As are different surfaces, glass designs and other options. See the Full-Line Catalog or thermatru.com.



Take the Architectural Home Style Quiz and find out your personal style at **thermatru.com/style-quiz**.

Discover the latest home design trends.

Ċ

Kather .

SA SA

Par.

MODERN FARMHOUSE

The classic Farmhouse gets a few updates for modern living. Open floor plans offer airy, bright living spaces and architectural details provide visual interest.

NEO-COLONIAL

A blend of Neo-Classical elements with traditional Colonial design, featuring updated arched entryways and windows.

4



e making

D

This reimagined take on Prairie design adds elongated windows and new, lighter color palettes that draw inspiration from casual Farmhouse-style homes.

MODERN TUDOR

M

This updated version of historic Tudor style maintains a classic, neutral color scheme, but introduces a variety of textures including stone, brick and tonal timber accents.

A PARTY AND A PARTY AND A

ST.



Focuses on clean lines and asymmetrical exteriors. Fuses together industrial concrete, vinyl and glass materials.

- Flat or Shed Rooflines
- Geometric or Angular Shapes
- Expansive Windows
- Minimal Decoration

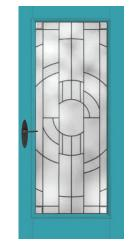
Shed | Mid-Century | Contemporary











CCA2310XG / Classic Craft Fir Grain CCV1851 / Classic Craft Canvas with Geometric Glass



CCW903 / Classic Craft Walnut Grain with Grooves



S5705 / Smooth-Star with Low-E Glass and SDLs

Reeded

with Zaha Glass

FC4XN / Pulse Echo Oak with Granite Glass



FCM1LXK / Pulse Línea Mahogany with Reeded Glass



S691XE / Smooth-Star with Satin Etch Glass and SDLs




CCW1000 / Classic Craft Walnut Grain



S8RXR / Pulse Echo Smooth with Chord Glass



FC685LXK / Fiber-Classic Oak with Reeded Glass and SDLs



S2000XC / Smooth-Star with Chord Glass



S2XK / Pulse Ari Smooth with Reeded Glass







Modern



CCA1150 / Classic Craft Fir Grain



S1100 / Smooth-Star



Geometric

Zaha

Classic Craft.

Geometric

Decorative and Privacy & Textured Glass

Satin Etch

Axis



Traditional

Combines practicality with classic looks in almost any form. Represents elements from a variety of styles.

- Steep-Pitched Rooflines
- Multi-Pane Windows
- Modest Porches
- Simple Columns

New American | Farmhouse | Hill Country

















CCM209 / Classic Craft Mahogany Grain with Arcadia Glass



CCA4905 / Classic Craft Fir Grain with Door Divider Bars



\$

S4814 / Smooth-Star with Low-E Glass and SDLs

Decorative Glass

Classic Craft.





Provincial



Lucerna



CCM204 / Classic Craft Mahogany Grain with Lucerna Glass



CCA1166 / Classic Craft Fir Grain with Door Divider Bars



S454 / Smooth-Star with Concorde Glass



FC164 / Fiber-Classic Oak with Blackstone Glass



FCM4816 / Fiber-Classic Mahogany with Low-E Glass and SDLs



S2103 / Smooth-Star with GBGs







Concorde





S120 / Smooth-Star



\$

CCA230XN / Classic Craft Fir Grain with Granite Glass and SDLs



S2104 / Smooth-Star with Low-E Glass and SDLs

Kensington Pembridge





S5705 / Smooth-Star with Low-E Glass and SDLs

CC107 / Classic Craft Oak Grain

with Provincial Glass

S916 / Smooth-Star

with Crystalline Glass





Blackstone















Craftsman

Exemplifies the craft of building by hand. Emphasized by the use of natural wood, stone and brick materials.

- Low-Pitched, Gabled Roofs
- Decorative Brackets
- Wide Front Porches
- Tapered or Square Columns

Prairie | Bungalow | Four Square









CCM9925 / Classic Craft Mahogany CCR1414 / Classic Craft Mahogany Grain with Homeward Glass



CCA260 / Classic Craft Fir Grain with Low-E Glass and SDLs



\$

S2650 / Smooth-Star with Sedona Glass

Decorative Glass

Classic Craft.





Villager

Arborwatch



Grain with Arborwatch Glass



FCM900 / Fiber-Classic Mahogany with Maple Park Glass



S6029 / Smooth-Star with Saratoga Glass



CCA2350 / Classic Craft Fir Grain with Clear Glass and SDLs



CCV911 / Classic Craft Canvas with Homeward Glass



S4816 / Smooth-Star with Low-E Glass and SDLs



CCA232 / Classic Craft Fir Grain with Villager Glass and SDLs



FCM4814XJ / Fiber-Classic Mahogany with Chinchilla Glass



S606 / Smooth-Star with Low-E Glass and SDLs



Craftsman

FC691 / Fiber-Classic Oak with Clear Glass and SDLs



Mahogany with Maple Park Glass



S2103 / Smooth-Star with Low-E Glass and SDLs

Fiber-Classic. & Smooth-Star.













Homeward

Sedona

Maple Park



Colonial

Preserves the classic style of homes from America's history. Known for its refined design and symmetry.

- Attic Dormers
- Multi-Pane Windows
- Balanced Windows & Shutters
- Entry with Columns

Georgian | Dutch Colonial | Federal





82/2





CC107 / Classic Craft Oak Grain with Provincial Glass



S262 / Smooth-Star with Clear Glass and FXGs



\$

CC60 / Classic Craft Oak Grain

Decorative Glass

Classic Craft.



Provincial

Longford



Lucerna



CCA2380XE / Classic Craft Fir Grain with Satin Etch Glass and SDLs



FCM45 / Fiber-Classic Mahogany with Crystalline Glass



S6560 / Smooth-Star with Pembridge Glass



CCM203 / Classic Craft Mahogany Grain with Longford Glass



FCM148 / Fiber-Classic Mahogany with Kensington Glass



S2250 / Smooth-Star with Clear Glass and SDLs



CC96 / Classic Craft Oak Grain with Cambridge Glass



FCM912 / Fiber-Classic Mahogany with Concorde Glass



FCM60 / Fiber-Classic Mahogany

Fiber-Classic. & Smooth-Star.













Colonial





S6091 / Smooth-Star with Wellesley Glass



Pembridge





Blackstone

























Inspired by the provincial style of countryside estates. Features rich details on brick, stone and stucco exteriors.

- Multi-Peaked Rooflines
- Shingles or Clay Roof Tiles
- Romantic Decoration
- Arched Windows & Entryways

Tudor | French Country | Tuscan Villa











CC109 / Classic Craft Oak Grain with Arcadia Glass



CCM302 / Classic Craft Mahogany Grain with Lucerna Glass



CCR100 / Classic Craft Mahogany Grain

Decorative Glass

Classic Craft.



Arcadia

















S2104 / Smooth-Star

with Clear Glass and SDLs

















European

CCM306CAL / CCM306CAR Classic Craft Mahogany Grain with Low-E Glass and SDLs



Mahogany Grain



S200 / Smooth-Star

Fiber-Classic. & Smooth-Star.

Riserva







S6009 / Smooth-Star

with Salinas Glass



S2250 / Smooth-Star with Clear Glass and GBGs

Pembridge

Augustine

Borrassa

Salinas

15





FC529 / Fiber-Classic Oak with Riserva Glass









FC1205 / Fiber-Classic Oak

with Clear Glass and SDLs









Mixes traditional details and clean lines for casual elegance. Blends indoor and outdoor living with great views.

- Multi-Peaked, Gabled Roofs
- Impressive Windows
- Many Patio Doors
- Entry with Columns

Low Country | Cottage | Key West











CCV1418 / Classic Craft Canvas

with Arborwatch Glass

CCV9925 / Classic Craft Canvas with Homeward Glass



FCM905 / Fiber-Classic Mahogany with Saratoga Glass



\$

S5425 / Smooth-Star with Internal Blinds

Decorative Glass

Classic Craft.







Homeward

Arborwatch







CCA2370XE / Classic Craft Fir Grain with Satin Etch Glass and SDL



S2104XC / Smooth-Star with Chord Glass and SDLs



S1350 / Smooth-Star with Clear Glass and SDLs



S6002 / Smooth-Star with Blackstone Glass



CCV220 / Classic Craft Canvas



S601 / Smooth-Star with Low-E Glass



Fiber-Classic. & Smooth-Star.



Blackstone



Salinas



Maple Park





S5700 / Smooth-Star with Clear Glass and SDLs



S6063 / Smooth-Star with Clear Glass and GBGs



Riserva







Saratoga





Coastal

\$

CCA230 / Classic Craft Fir Grain with Low-E Glass and SDLs





with Clear Glass and SDLs

- S1205 / Smooth-Star



S6103 / Smooth-Star with Maple Park Glass






Includes breezy spaces practical for warm climates. Feels exotic with stucco exteriors and stone accents.

- Low-Pitched Rooflines
- Terracotta Roof Tiles
- Arch Motifs & Mahogany Grain Details
- Taller, Wider Doors

Mediterranean | Spanish Colonial | Mission











with Arborwatch Glass

CCR30027 / Classic Craft Mahogany CC1418 / Classic Craft Oak Grain Grain with Augustine Glass



FCM113 / Fiber-Classic Mahogany with Salinas Glass



\$

CCR205 / Classic Craft Mahogany Grain

Decorative Glass Classic Craft.



Villager













CCV220 / Classic Craft Canvas









Southwest



CCV1519 / Classic Craft Canvas with Borrassa Glass



S6051 / Smooth-Star with Salinas Glass



S6012 / Smooth-Star with Salinas Glass





CCR200 / Classic Craft Mahogany Grain



FCM220 / Fiber-Classic Mahogany

Fiber-Classic. & Smooth-Star.









Pembridge







with Sedona Glass

CCR20537 / Classic Craft Mahogany

Grain with Augustine Glass











19





Sedona















Victorian

Reflects the style of this grand period with elaborate detail. Marked by its asymmetry and textured exteriors.

- Towers & Turrets
- Steep, Multi-Faceted Rooflines
- Bay Windows & Porches
- Ornate Trim

Queen Anne | Romanesque | Gothic Revival









CCM209 / Classic Craft Mahogany Grain with Arcadia Glass



CCV05023 / Classic Craft Canvas with Longford Glass



\$

S163 / Smooth-Star with Kensington Glass

Decorative Glass

Classic Craft.



Arcadia



Provincial

Longford







Lucerna





S994 / Smooth-Star

with Frosted Images Glass

Avonlea





Concorde



Victorian

\$



CC97 / Classic Craft Oak Grain with Provincial Glass



S155 / Smooth-Star with Wellesley Glass



FC31 / Fiber-Classic Oak

Fiber-Classic. & Smooth-Star.







CCM10022 / Classic Craft Mahogany Grain with Lucerna Glass



CCR200A / Classic Craft Mahogany Grain



S755 / Smooth-Star



CC76 / Classic Craft Oak Grain

with Cambridge Glass

S6082 / Smooth-Star with Wellesley Glass



CCM303LXC / CCM303RXC

FCM761 / Fiber-Classic Mahogany with Avonlea Glass





Other Inspired Entrys

	Patio	Doors		Utility / S	ide Doors	н	ouse-to-Gara	ige Doors
Modern	CCA2400	S5705	CCA2400XN	FC5720XE	S1XC	S8RAX	SSF1100	FMF100
Traditional	CC100	S1207	S682	FCM65	S243	FC23	FMF220	FCF160
Craftsman	F2600	FCM1289	CCA260	S4810	S1405	FC704	FMF600	SSF4800
Colonial	CC102	5108	CC49	S82	FC62	S296	FCF808	SSF160



Patio Doors

Utility / Side Doors


House-to-Garage Doors

European	CCV05020	2000	CCR20020	S2104	FCM6041	S200	FMF205	FMF31
Coastal	FC1205	F130	CCM600XE	S2103	S2600	FC1350	FMF600	SSF120
Southwest	CC90	S2600	CCR20520	S707	FCM602XJ	S6055	SSF205	FMF134
Victorian	CCM100	S2104	CCM701	S985	S132	FCM62	FMF755	SSF93

Configuration

Create a focal point. Let in more light. Fill a unique opening. A creative configuration can help you achieve almost any purpose.





Single Door









Single Door / Two Sidelites







Double Door



Double Door / Two Sidelites

Size

Take advantage of high ceilings and open floor plans. Or make the most of small spaces. Find select entry doors in 2'0" to 3'6" widths and 6'6" to 8'0" heights.

	Widths	Heights
Classic Craft.	2'8"-3'6"	6'8" 8'0"
Fiber-Classic.	2'0"-3'0"	6'6" 6'8" 7'0" 8'0"
Smooth-Star.	2'0"-3'6"	6'6" 6'8" 7'0" 8'0"
Pulse.	2'6"-3'6"	6'8" 8'0"







3'0" x 6'8"

3'0" x 8'0"

Surface

Stain it. Paint it. Color and texture add character to a home. Create the look you want with realistic wood grains or smooth, paintable surfaces in our fiberglass door collections.

Classic Craft Grains















Pulse.



LIFETIME ARRAN1 TRANSFERABLE Classic Craft



Note: Many smooth fiberglass door styles are also available in comparable steel door styles. See your Therma-Tru seller or visit thermatru.com for details on limited warranties and exclusions, and ENERGY STAR qualified products.

Design

Select an opaque door, or add decorative, privacy and textured, or clear glass. A wide variety of glass textures, shapes and caming options lets you add stylish detail to your door while balancing the amount of privacy and natural light you prefer.



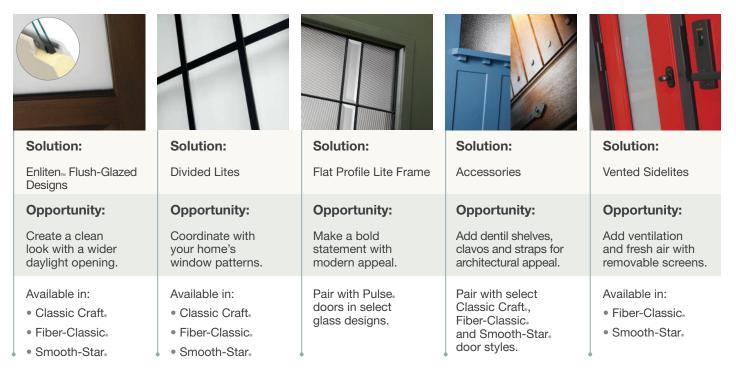


Both Classic Craft and Fiber-Classic are rated a Consumers Digest Best Buy in the fiberglass entry doors category.

Options


You have opportunities. We have solutions.

These are just a few options to help you meet specific needs and add value to home projects.



PRISMAGUARD. Stain & Paint

Express your unique style while complementing your home's overall look for an entryway you'll be proud of for years to come. PrismaGuard, premium stain and paint features a nature-inspired palette of colors. Handcrafted and professionally applied in a controlled environment, low-maintenance PrismaGuard finish preserves your door's lasting beauty and protects against normal wear and tear, saving you time and money. And it's backed by a 10-year limited finish warranty for your peace of mind.



Door Surround

Add a beautiful, finished look to any entryway with Therma-Tru_® door surrounds. Door surrounds help tie the front entryway in with the rest of the home's architectural details, creating a cohesive look with enhanced curb appeal.

Traditional Crossheads













Craftsman Step Crosshead





Smooth & Woodgrain Flat Trim

_		
	_	
_		





Engineered to work together.

A Therma-Tru door with genuine Therma-Tru components is more than a beautiful door it's a complete door system. Therma-Tru manufactures or specifies every aspect - from the glass to the hinges - all engineered with craftsman precision for durability and reliability through the years.

Learn more about our system components at thermatru.com/system-components.

Warranty



LIFETIME

WARRANTY

parts and for longer than other door companies because we make or specify everything that goes into our door systems. A Therma-Tru fiberglass door system is backed by the industry's most comprehensive lifetime limited warranty.

We can stand behind more

Energy Efficiency



More than 80% of Therma-Tru doors and glass options - thousands of choices - are ENERGY STAR® qualified.

Quality

Go ahead and slam the door. We did – over and over - to make sure our doors, glass and components live up to your toughest expectations.

Learn more about our quality testing at thermatru.com/performancedata.







DoorWays_™ App

The power to create the perfect entrance is at your fingertips – it's easier than ever to design and visualize entrances at **thermatru.com/doorways**.





homestyles.thermatru.com 1-800-THERMA-TRU (843-7628) 1750 Indian Wood Circle Maumee, OH 43537



Design Your Door

Homeowners can research and design a door with their own personal touch – all from the convenience of home. To get started, visit **thermatru.com/ design-your-door**.



NAHB Leading Suppliers Council

Member



©2020 Therma-Tru Corp. All rights reserved. THERMA-TRU and the Therma-Tru Logo are trademarks of Therma-Tru Corp. Registered trademarks are registered in the U.S. and may be registered internationally. Therma-Tru Corp. is an operating company of Fortune Brands Home & Security, Inc. The Best Buy Seal and other licensed materials are registered certification marks and trademarks of Consumers Digest Communications, LLC, used under license. For award information, visit ConsumersDigest.com. ENERGY STAR is a government program that helps consumers protect the environment through superior energy efficiency and is a registered trademark of the U.S. Department of Energy and the U.S. Environmental Protection Agency. Apple and the Apple logo are trademarks of Apple Inc., registered in the U.S. and other countries. App Store is a service mark of Apple Inc. Android, Google Play and the Google Play logo are trademarks of Google, Inc. Part #MAFAHSG21 MTZT / DEC 2020