## THE CASTLE COLLECTION

**High performance Composite doors** 

## Creating grand entrances for beautiful homes





A beautiful entrance to your home will make a strong statement about your individual taste and set the tone for the rest of your property. Whether warm and welcoming or stylish and modern, the right door will transform your home and add instant kerb appeal.

A new door from the Castle Collection creates an instant and memorable impression as visitors enter your home, while you benefit from lower energy bills and enhanced security for complete peace of mind. When you choose to invest in replacement doors, make sure you choose a Castle Collection door.

#### What our customers say:



#### Mr & Mrs Williams

"We still can't believe the difference our door has made to our home It looks beautiful and really stands out from the others in our neighbourhood"



#### Mr Archer

"The fact that I will never have to paint it and yet it will still look good for years was one of the main reasons I chose my new composite door."



#### **Miss Ballinger**

"My door has the traditional look of wood, but it's maintenance free and packed full of the security features I wanted."



#### John & Sadie Marsh

"We couldn't be happier with our new composite front door. The colour is amazing and it feels really sturdy compared to our old door."

## Doors you'll want to come home to

Enhance the beauty of your home with an exterior door that combines the aesthetics of timber with all the benefits of modern materials. Great long-lasting looks and a reassuring 'clunk' when you close the door tells you immediately that not all doors are the same.



### Made with you in mind

Made from glass reinforced polymer (GRP), our composite doors provide class-leading security and insulation standards, in a made-to-measure package that's virtually maintenance-free and as tough as nails.


With a vast range of styles, glazing options and design details to choose from, you can personalise your door completely - and once fitted, it will look sensational for years to come.

Good looks that last mean composite doors require no rubbing down, painting or varnishing and they won't swell, warp or rot, whatever the weather. They're also highly resistant to dents and scratches, so they'll look every bit as good in 5 or even 10 years' time.



BS 7412/PAS24 BS 8529/PAS24

#### Door construction







#### Make sure you're safe and secure

We want you to relax in the knowledge that choosing our composite doors means you have specified the best security possible for your home.

The reassuring 'clunk' when you shut the door tells you we mean business. Our Kitemarked hardware assures quality and a testing regime that simulates all forms of attack, including methods such as crow bar, sledge hammer and credit card, and guarantees deterrent over many years to come. Multipoint hooked door locks secure the door firmly and fast - top, middle and bottom - and specialist anti-bump cylinders will put off even the most determined unwelcome visitor to your home.

Tested to comply with the Security Standard PAS 24, the security we provide is positively recognised by leading British insurance companies.

Secured by Design



#### **Official Police Security Initiative**

Secured by design option available

Anti-Bump, Anti-Pick, Anti-Drill, Anti-Snap, Anti-Extraction.

## It's time to choose your door







Green

Irish Oak

Anthracite Chartwell Cream Grey Green

Stippolyte

Contora

Black

Chrome

Cotswold

Further backing glass options may be available. Lead-times may very.

> 1200mm Stainless Steel T-Bar Handle 1200mm Stainless Cranked T-Bar

Handle

Black

White

Clay

Cream



## Luxury Decorative Glazing Options



We are proud to present a fresh range of luxury decorative glazing options that is sure to greatly enhance the composite door of your choice.


Our brand new 'Monarch' and 'Wave' ranges are available with a choice of Modern 'Deco' coloured fused tiles or with a choice of a more Traditional 'Classic' fused tile.

Tiles come in a choice of red, blue, green or black to compliment a variety of composite door colour shades. In addition, a choice of a clear or crystal cut starburst bevels are also available.

#### Monarch and Wave finishing options 'Deco Tiles' 'Classic Tiles' star / clear bevel blue black graphite red green red green blue

#### **Deco Fused Tiles**







**Classic Fused Tiles** 








**Clear Bevels** 









## Luxury Decorative Glazing Options





#### **Triple Glazing**

Our 'Cameo' range is the height of luxury combining hand cut glass with a modern zinc finish and stunning crystal cut bevels. The stipple effect backing textures provides a great compliment to pattern glass finishes available for sidelights and toplights.



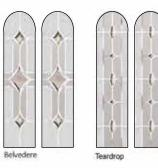


## Arundel door






Available glass designs





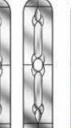








 $\odot$ 





Crystal Bohemia\*

Crystal Harmony\*



Colour options see page 8

see page 8

Monarch (colour options) Colour options

Trio Cameo

Diamonds\*

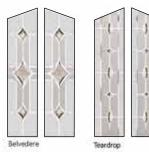



## Beamuaris door



2 panel 2 angle featured left is a Rosewood door with Monarch glass and Gold hardware To the right is a mulberry coloured door with Trio Cameo glass and Chrome hardware

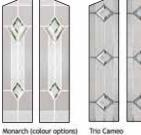
Available glass designs




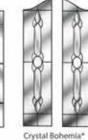


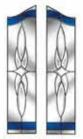


Colour options see page 8









Crystal Harmony\* Blue, Green, Red or Frost



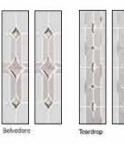
## Carisbrooke door






To the right is a blue coloured door with Heritage glass and Chrome hardware

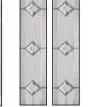
#### Available glass designs



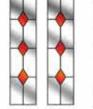


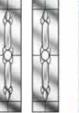
see page 8





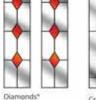
















Crystal Bohemia\*

Crystal Harmony\*

Colour options see page 8

Trio Cameo

Heritage



## Dartmouth & Johnstone door



#### Available glass designs

4 panel 1 arch

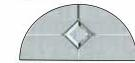
featured on the left is a Green door with Cameo glass and Gold hardware

In the centre we have a Red Johnstone style door with Gold hardware

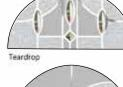
On the right we have a Chartwell Green door with Wave glass and Chrome hardware



Heritage



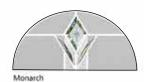
Cameo





Johnstone

Wave Colour options see page 8



Colour options see page 8



Diamonds\*





Crystal Harmony\* Blue, Green, Red or Frost



## Edinburgh door



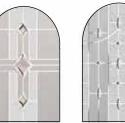
## 2 panel 1 arch


the door featured to the left is in modern Cotswold Blue shown with Wave glass featuring Classic Blue tiles and Chrome hardware

On the right is a Rosewood door with Belvedere glass. and Gold hardware

#### Available glass designs

**Belvedere** 



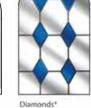






Monarch









Wave Colour options see page 8

see page 8

Colour options

Heritage

Crystal Bohemia\*

Crystal Harmony\*



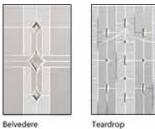


## Fraser door




## manager with 2 panel half Glazed featured on the left is a door in modern Chartwell Green shown with Monarch glass featuring Clear glass bevels and Chrome hardware On the right is a door in Red with Wave glass and Chrome hardware This door can work equally well as a front or back door

#### Available glass designs








Colour options

see page 8



Monarch Colour options see page 8









Crystal Bohemia\*

Crystal Harmony\*



## **Glenbuchat** door



featured on the left is a door in modern Anthracite Grey shown with Heritage glass and Chrome hardware on the right is a Green door with Monarch glass and Chrome hardware Available glass designs ۲ 14 ۲ ۲ 6

Teardrop

Diamonds\*





















2 glazed 1 arch



Belvedere

Heritage



Wave Colour options see page 8

Monarch Colour options see page 8

\$











Crystal Bohenia\*

Crystal Harmony\*

## Ingmire, Orford & Harlech doors



4 panel 2 glazed featured left is a black Orford door with Monarch glass and classic Graphite Tiles and Chrome hardware In the middle is a Clay coloured door with Chrome hardware On the right is a Red Ingmire style door with Wave glass and Chrome hardware Harlech

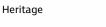
#### Available glass designs








Belvedere

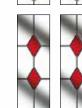












Wave





see page 8





Crystal Bohemia\*

Crystal harmony\*

Diamonds\*

Colour options

see page 8

17

Ingmire

Monarch

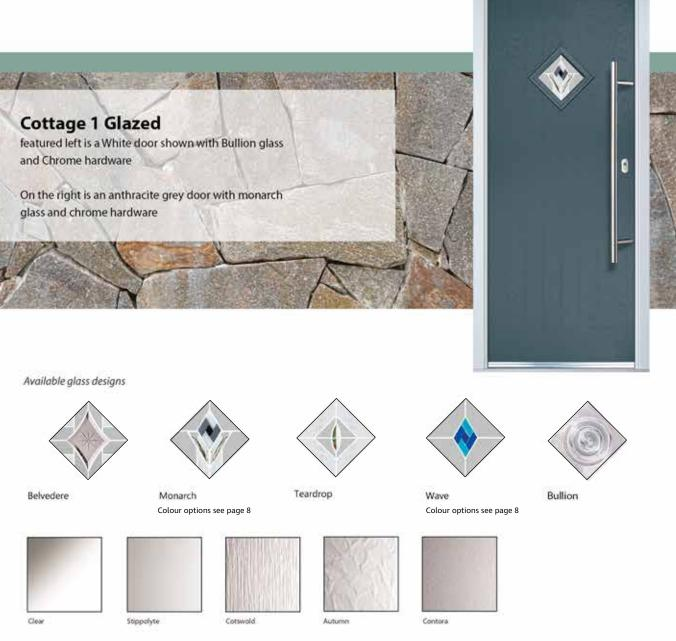




۲

## Belfry door






## St Andrews door



3 panel 1 glazed featured left is an Oak door with Teardrop glass and Gold hardware

On the right is a Chartwell Green door with Autumn glass and Chrome hardware

#### Available glass designs

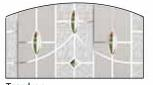
















Cotswold





Wave Colour options see page 8






## Dovecote door









Wave

Colour

options

see page 8



-





Available as left, right or centre models

## Stanley door





and the second

On the right is an oak coloured door

with Chrome hardware

#### Available glass designs



Teardrop



Stanley Solid



Available as left, right or centre models

Stanley Glazed


## Quatford door





the state of the s

#### Available glass designs






options

see page 8











Crystal Bohemia\*

Crystal Harmony\*

Trio Cameo

Heritage

Colour

options see page 8

Diamonds\*




## Knaresborough door






Available glass designs

Belvedere





Teardrop



Cameo Heritage



Colour options see page 8



Available as left, right or centre models

State State State State State

On the right is a Mulberry coloured door shown with Monarch and Wave glass with black tiles and Chrome hardware



## Stirling door









Available glass designs

Sec. 1



Belvedere



Sectional Contraction



Wave

see page 8









Heritage

Teardrop

Monarch Colour options

Colour options see page 8

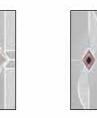
Cameo

## Lindisfarne door



## Cottage 1 glazed Featured left is a Black door shown with Monarch glass with Deco black tile and Chrome hardware on the right is a Red door with with Teardrop glass and Chrome hardware

#### Available glass designs



Belvedere

Wave Colour options see page 8



Teardrop



Monarch

Colour options see page 8

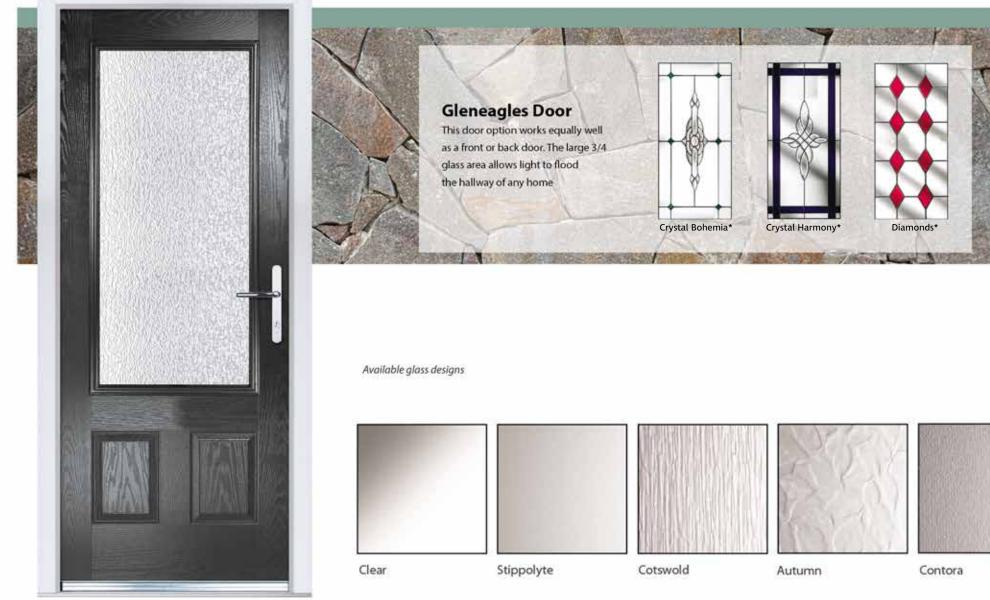


Heritage





## Gleneagles door



Other obscure patterns are available

## Lindisfarne & Fraser doors




#### **Back Doors** Back doors are available in both standard and premium colours with a choice of obscure glazing options as shown

left hand door is shown in Oak with Autumn glass and Gold hardware

Right hand door is shown in White with Integral blind and Chrome hardware

Shown with Enclosed mini blind

Available glass designs



Lindisfarne

## Fire door



#### **Fire Doors**

Our fire doors carry the same aesthetics and high performance as our standard product range, but are manufactured to fully comply with Building Regulations and have been independently tested in accordance with BS 476, Part 22, for a 30 minute fire rating.




#### Designed for your property

Our fire doors have been designed for all types of properties, whether they are flats, shared entrances, or multiple entrance homes where building regulations stipulate that fire rated doorsets are required.

Some key benefits include

- ✓ Virtually maintenance free and long lasting.
- ✓ Made from UV colour stable GRP that will not crack, fade, peel or ake.
- ✓ Resistant to warping, twisting or bowing and will not dent. 3 Secure and durable.
- ✓ 10-year guarantee.

#### External Door Colour (white inside)



#### Frame Colour (white inside)



## Specifications



#### Additional Information\*

Letterbox positions are shown for decorative purposes only – actual letterbox positions need to be confirmed upon order.

All doors shown as external view.

\*Colour options available for this type of glass. Actual aperture positioning may differ from images shown in the brochure.

#### Door Handles

All are available in lever/lever or lever pad. Our products are subject to continuous improvement and occasionally we may need to change hardware specification without prior notification. This will not affect the overall door specification.

#### Anti-Bump Cylinder

Fitted as standard, this anti manipulation cylinders available in Brass or Nickel. To accompany this, a cylinder guard is used to prevent any unauthorised removal or snapping.



## Hardware



With our composite doors comes the opportunity to customize your door to exactly the style you want through the specification of hardware.

From spy holes to hinges, letter plates to numerals and let's not forget the knockers - we offer a chance for you to truly personalize your new door.

Glass adds personality to your door whilst colour, style and finish ensure the ability to complement and enhance any house. With 168 options on style and finish and hundreds more hardware and glass combinations we're confident. you'll find the door you want.



Accessories





Colour Options



Chrome



Cylinder pull-outside



Square knocker - Stainless Steel

Letterbox

30

Spy Hole

Black

Gold

## Environment



## Doing your bit for the environment - and your pocket

We're sure our composite door is a product you'll warm to, especially as it provides up to six times more thermal insulation than a traditional timber door.

Independent testing shows you can expect a composite door to last for up to 35 years – typically longer than any other type of external entrance door with significantly lower maintenance costs than more traditional solutions.

Door Type	Expected Life (Years)	Maintenance
Softwood Door	25	Paint, 5 Years
Hardwood Door	35	Paint, 5 Years
Steel Composite Door	30	Wipe Clean
PVC Composite Door	25	Wipe Clean
GRP Composite Door	35	Wipe Clean
PVC Panel Door	20	Wipe Clean

Information from HAPM (Housing Association Provident Mutual) and BRE (Building Research Establishment).



All the information in this brochure is provided for guidance only and is given in good faith, but without warranty or guarantee of any kind, whether implied or expressed. All colours are a visual representation only. Please ask for samples if you would like to see accurate swatches.