



Legal requirements for internal window blinds

Surveyor and installer guide for made-to-measure blinds

"Make it Safe" says Mum of three, Rachael Maynard



"My daughter, Megan, became entangled in a window blind chain in her bedroom when she was two and a half years old. She spent four days in hospital on a life support machine before we knew she was going to recover. Something as simple as an unrestrained window blind cord or chain can present a real danger to young children but with awareness and by taking some simple actions, any hazard can be eliminated. **Make sure you always Make it Safe.**"

It's the Law!

Which products?

All internal blinds with cords or chains which could create a hazard.

Where?

- All homes
- All public buildings
- Areas of commercial buildings where children aged between 0-42 months are likely to have access or be present

What?

- Limitations on cord and chain lengths
- The installation of safety devices on cords or chains
- Testing of safety devices
- Product warning notices
- Product instructions

The General Product Safety Regulations, 2005 place an obligation on all businesses to supply and professionally install safe products. The revision to BS EN 13120:2009+A1:2014 defines a safe product within these Regulations.

Contents

Introduction	5
Fitting heights	6-7
Blinds with pull cords	8
Blinds with looped cords	9
Blinds with breakaway devices	10
Roman blind lift cords	11
Warning notices	12

make it safe

www.makeitsafe.org.uk



The 2014 changes to the child safety requirements of BS EN 13120:2009+A1:2014 place an obligation on all in the industry to sell and install compliant products.

The requirements affect all homes and all public buildings and possibly some areas of commercial buildings.

Surveyors

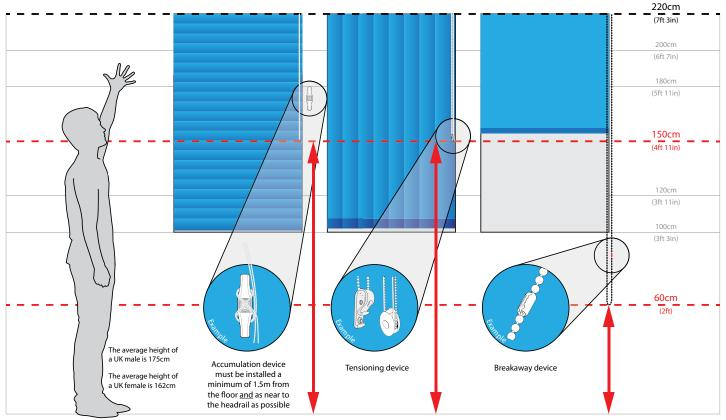
- Sell inherently child safe products first often called Safe by Design - especially if access to the cords is difficult, for example: obstructions or if the client has a disability
- If you have to use a blind that requires safety devices - either integral (built in) or non-integral (require separate fitting) you must advise the customer and agree how and where such devices will be used/fitted

Installers

You must install the blinds as required by the standard.

- Any supplementary safety devices must be securely fitted
- All warnings should be left on the product
- Product instructions must be left with the customer
- The customer should be shown how the blind and safety device(s) work

Maximum cord and chain lengths where fitting height is known

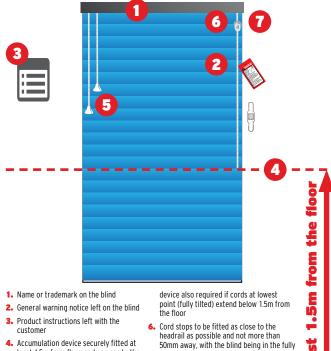


Source: BS EN 13120:2009+A1:2014

Blinds with pull cords

accumulation devices

Examples - Blinds with/without cord locks such as venetian, roman and pleated



- Accumulation device securely fitted at least 1.5m from floor and as near to the headrail as possible
- 5. Non-tangle tassels. An accumulation
- headrail as possible and not more than 50mm away, with the blind being in the fully extended position

R

Õ

뷤

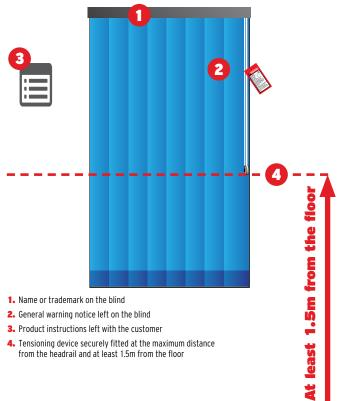
7. If more than two pull cords (and less than 5) a breakaway system is needed (this may also operate as a cord stop - see 6 above).

NB - A blind with pull cords must not be fitted less than 1.5m from the floor

Blinds with looped cords/chains

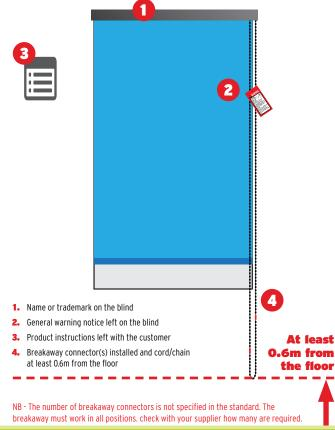
tensioning devices

Examples - Blinds with side chain/cord operation such as rollers, verticals, romans and venetians

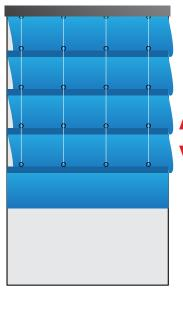


Blinds with breakaway devices

Examples - Blinds with side chain/cord operation where the full length of the cord or chain does not go through the mechanism to fully raise/lower the blind



Roman blind lift cords



If the maximum distance between two consecutive attachment/retention points of inner cords is less than or equal to 200mm <u>and it is not</u> <u>possible to insert the head</u> <u>probe</u> then you should not need a breakaway system.

<= 200mm

If the blind does not meet these criteria a compliant safety system must be used on the lift/rear cords.

Operating cords and chains

The requirements for operating cords and chains will be dependent on the safety device(s) used - see pages 8 to 10.

Warning notices

General warning notice

Wording and size of text is determined by the standard

Non-integral warning notice

Children can strangle if this safety device is not installed. Always use this device to keep cords or chains out of reach of children.

Wording and size of text is determined by the standard

by loops in pull cords, chains, tapes and inner cords that operate the product. Lorvis June uperate the product. To avoid strangulation and entangleme product of the reach of young children. Cords the reach of young children. Cords child's neck. Howe beds, cots and furniture away from window covering cords.

Do not tie cords together. Make sure cords do not twist and create

Warning notice (label) on packaging directed to the consumer

Wording is determined by the standard



British Blind and Shutter Association

PO Box 232, Stowmarket, Suffolk, IP14 9AR		
T: 01449 780444	E: info@bbsa.org.uk	
W: www.bbsa.org.uk	W: www.makeitsafe.org.uk	



The information in this guide is only intended to give general and preliminary guidance to the reader on the General Product Safety Regulations.

The information should not form the basis upon which the reader makes any decisions or conclusions concerning their own rights or their obligations under the General Product Safety Regulations. The BBSA strongly recommends that the reader obtains detailed and specific legal advice from their own legal counsel concerning their position.

No warranty of any kind, whether express or implied, is given by the BBSA in respect of the information or as to the fitness and suitability of the information for any purpose whatsoever. The BBSA cannot guarantee that the standards or regulations will not be subject to change, or how the regulations will be interpreted. The BBSA are not responsible for any errors, omissions, or statements made.

The BBSA are not responsible for any loss, howsoever caused. and whether arising directly or indirectly from reliance upon the information and any recommendations provided by the BBSA to any member of the BBSA or any reader of this material.





Supplied to:

Date:

Company:

www.makeitsafe.org.uk