
HOT LUNCH HOW TO NOTRE DAME CATHOLIC SCHOOL

- 1. VISIT FACTSMGT.COM AND LOGIN TO YOUR FACTS FAMILY PORTAL
 - a. Remember our District Code is ND-IN
 - b. Also remember to be the FACTS
 Financially Responsible Parent logging
 in (this is the parent who does the
 Enrollment /Reenrollment



2. ONCE YOU ARE AT THE HOME PAGE, CLICK STUDENT.





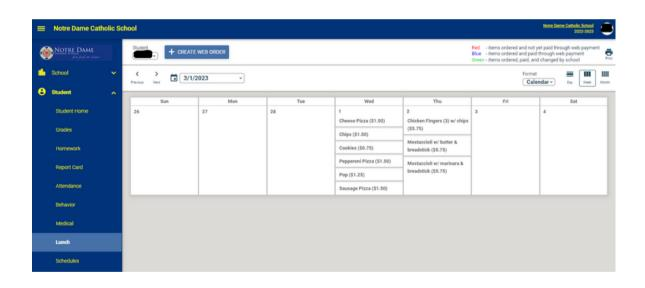




Hot Lunch How To

NOTRE DAME CATHOLIC SCHOOL

- 3. NEXT CLICK ON LUNCH
- 4. NEXT SELECT THE DATE YOU ARE ORDERING FOR ALONG WITH THE STUDENT IF YOU HAVE MULTIPLE CHILDREN. THE FIRST MONTH YOU CAN ORDER IS MARCH.



UP IN THE RIGHT HAND CORNER YOU CAN CUSTOMIZE YOUR VIEW FOR THE WEEK OR BY THE MONTH.



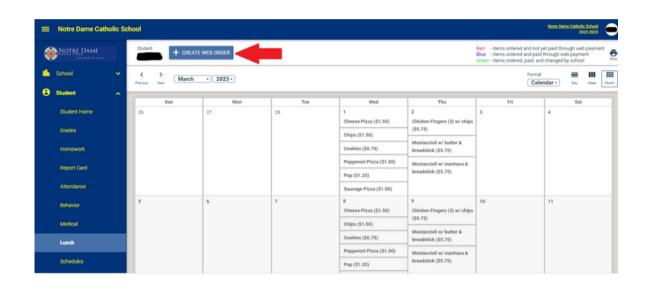






HOT LUNCH HOW TO NOTRE DAME CATHOLIC SCHOOL

5. NEXT YOU WILL CLICK CREAT A WEB ORDER.



6. FROM THERE YOU WILL SELECT THE ITEMS YOU WISH TO PURCHASE AND THEN COMPLETE CHECKOUT. YOU WILL BE BILLED WITH THE PAYMENT INFORMATION YOU PROVIDED WHEN YOU ENROLLED.





