

## Emergency Care Workbook Marine Advanced First Aid



## EMERGENCY CARE WORKBOOK

## Copyright © 2012 The Canadian Red Cross Society

All rights reserved. No part of this publication may be reproduced, stored in a retrieval system, or transmitted, in any form or by any means, electronic, mechanical, photocopying, recording, or otherwise, without prior written permission from The Canadian Red Cross Society. Permission is granted to current Training Partners, currently certified Canadian Red Cross Instructors, and participants of Canadian Red Cross First Aid Programs to reproduce and transmit this publication for the purposes of instructing and completing the Canadian Red Cross First Aid Programs.

This publication is available in English and French.

The terms "he" and "she" have been used throughout the document to ensure representation of both genders.

Composition by JEZ Graphics Illustrations by Scott Mooney

Produced in Canada by: The StayWell Health Company Ltd. 2 Quebec Street, Suite 107, Guelph ON N1H 2T3 A part of Krames StayWell Strategic Partnerships Division 780 Township Line Road, Yardley, PA 19067-4200 USA

## **CONTENTS**

The Responder	1
The Marine Emergency Scene	10
Preventing Disease Transmission	13
Anatomy and Physiology	16
Secondary Survey	20
Choking	26
Respiratory Emergencies	27
Airway and Ventilation in a Marine Environment	34
Circulatory Emergencies	38
Cardiopulmonary Resuscitation	41
Bleeding, Shock, and Soft Tissue Injuries	44
Musculoskeletal Injuries	58
Head and Spine Injuries	62
Chest, Abdominal, and Pelvic Injuries	65
Sudden Illnesses in a Marine Environment	70
Poisoning	73
Heat- and Cold-Related Emergencies	76
Special Populations and Crisis Intervention	79
Childbirth	84
Reaching and Moving People in a Marine Environment	89
Multiple Casualty Incidents	92





## **The Responder**

## **For Your Review**

Read Chapter 1 of *Emergency Care*, then complete the following activities.

## **Key Terms**

Abandonment:
Confidentiality:
Consent:
Critical incident stress management:
Duty to act:
Emergency medical responder (EMR):
Emergency medical services (EMS) system:
First responder:
Good Samaritan laws:
Interpersonal communication:
Medical control:
Medical terminology:
Negligence:
Refusal of care:
Standard of care:



## Do You Know...

1.	List	six	signs	and	symptoms	of	critical	incident	stress:
----	------	-----	-------	-----	----------	----	----------	----------	---------

i	
vi	

## What Would You Do?

Read the following scenario and answer the questions below.

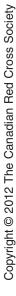
While you are driving to work one morning, you see someone has fallen off his bicycle and seems to be bleeding from his leg quite severely. As you get closer, you notice that the bike is badly damaged and the person has several cuts and scrapes all over him.

1. In this situation, do you have a duty to act? If so, why? If not, why not?

- 2. If you do decide to act in this situation, your first concern should be to:
  - a. Bandage the wounds
  - b. Determine if there are any other injuries you
  - c. Ensure your safety and the safety of any bystanders
  - d. Call work and tell them you will be late
- 3. What types of hazards may be present? What can you do to protect yourself from these?

## **Test Your Knowledge**

- 1. Which of these is not a level recognized by the Paramedic Association of Canada?
  - a. Primary care paramedic
  - b. Initial care paramedic
  - c. Critical care paramedic
  - d. Emergency medical responder
- 2. As a responder, you should have good communication skills. Which of the following people is a responder least likely to need to communicate with?
  - a. The patient and his family
  - b. His partner or co-workers
  - c. Bystanders
  - d. The lawyer of the patient
- 3. When obtaining consent before caring for someone, which of the following do you NOT have to do?
  - a. Have the person sign the Acceptance of Treatment form
  - b. Identify yourself with your name
  - c. Indicate what you think may be wrong and what you plan to do
  - d. State your level of training
- 4. All documentation should be:
  - a. Perfectly handwritten, accurate, and without
  - b. Bulleted, with the diagnosis clearly indicated
  - c. Legible, professional, and complete
  - d. Typed, on time, and signed by the patient
- 5. Ending care of a patient without his consent, or without ensuring that someone with equal or greater training will continue the care, is called:
  - a. Abandonment
  - b. Refusal of care
  - c. Transfer of function
  - d. Competence



- 6. What are the first two critical actions that someone from the general public should take in an emergency?
  - a. Recognize that an emergency exists and begin prompt care
  - b. Recognize that an emergency exists and obtain more advanced medical care
  - c. Obtain more advanced medical care and move the patient out of any hazardous situations
  - d. Transport the patient to a hospital and wait until the family arrives
- 7. Critical incident stress management is a process meant solely for emergency responders who have had to deal with a high-stress incident. T or F
- 8. Which of the following is NOT a common component of a radio system?
  - a. Base station
  - b. Mobile radios
  - c. Global positioning system units
  - d. Repeaters

- 9. If you are speaking with a physician, it is important that you:
  - a. Write down everything he says
  - b. Repeat any orders back to the physician
  - c. Present all information rapidly
  - d. Verify that everything said by the physician is located within your written protocols
- 10. Which of the following should you keep in mind when using a radio?
  - a. Speak slowly and clearly
  - b. Begin speaking at the same time you push the "push to talk" button
  - c. Hold the radio right up to your mouth
  - d. Relay all information you have collected at the scene up to that point



## **The Marine Emergency Scene**

## **For Your Review**

Read Chapters 2 and 24 of *Emergency Care*, then complete the following activities.

## **Key Terms**

Referring to *Emergency Care*, define the following terms:

Confined spaces:	
Emergency move:	_
Hazardous materials:	
Material Safety Data Sheets (MSDSs):	
Workplace Hazardous Materials Information System (WHMIS):	

## Do You Know...

1. What hazards do you see at this scene?



2. What would you do to control this scene?

3. List the five key elements a responder should pay attention to when approaching an emergency scene.

i.			
ii			

iii.			

V.			

## Copyright @ 2012 The Canadian Red Cross Societ

## Fill in the Blanks

 Complete the Table
 Fill in the situations that correspond to each appropriate set of precautions to take.

Situation	Precautions
	a. Check doors before opening them, stay close to the floor, avoid using elevators
	b. Ensure the scene is safe, avoid touching anything unless it hinders care, document everything
	c. Put up reflectors, flares, or lights well back from the scene, for visibility
	d. Look for placards on trans- portation vehicles, clues such as spilled substances, leaking containers, or unusual odours
	e. Get directions from the incident commander; triage appropriately

## What Would You Do?

Read the following scenario and answer the questions below.

You are called to the pump room on a ship to respond to two people who are injured. When you arrive, you notice that it is a confined space and that, during heavy winds, equipment has shifted, causing disarray at the scene.

1. Ideally, what personal	protective	equipment	should
you wear to ensure yo	our safety a	t the scene	?

I.	
ii.	
iii.	

iv.			
V.			

- 2. As you approach the scene, you see a placard indicating a flammable substance is in an adjacent room. Which of the following would be an appropriate action to take?
  - a. Open the doors and investigate what the substance is
  - b. Ensure that the master or a responsible officer has been notified and has given permission to enter
  - c. Have bystanders gather buckets of water in case of fire
  - d. Check to see if gas masks are available
- 3. Appropriate resources are on the scene, dealing with the situation. You are clear to begin necessary treatment. The crew member appears uninjured, and he exits the room on his own power, where another responder tends to him. You now make your way toward the confined pump room. What should be your first step?
  - a. Climb into the room to assess the people
  - b. Ask the people in the room to climb out
  - Ensure the equipment in the room has been stabilized
  - d. Gather people to help you roll the upset equipment upright

## **Test Your Knowledge**

- 1. Which of the following is NOT a primary responsibility of the responder at an emergency scene?
  - a. Ensure safety for yourself and any bystanders
  - b. Gain access to the ill or injured person(s)
  - c. Contact the friends and/or family of the ill or injured person
  - d. Determine any threats to the ill or injured person's life
- 2. If there is a downed electrical wire at an emergency scene, how far away should the bystanders be moved?
  - a. Twice the length of the span of the wire
  - b. There is no specific place to which they should be moved
  - c. Half the distance between the two poles from which the broken wire has been strung
  - d. The distance from the break in the wire to the closest power pole

- 3. If you are in a burning building, which is the best way to get out safely?
  - a. Cover your mouth and nose with a moist cloth and walk to the nearest exit
  - b. Jump out the nearest window
  - c. Cover your mouth and nose with a moist cloth and stay close to the floor
  - d. None of the above
- 4. Which of the following are clues that a hazardous material may be present at an emergency?
  - a. Chemical transport tanks and/or placards
  - b. Clouds of vapour or spilled solids or liquids
  - c. Unusual odours
  - d. All of the above
- 5. An emergency that may overwhelm the capabilities of an EMS system is called:
  - a. Simple Triage And Rapid Treatment (START)
  - b. Triage
  - c. A multiple casualty incident
  - d. Critical incident stress
- 6. The system used to control and direct the resources at an emergency scene is referred to as the:
  - a. Incident command system
  - b. Simple Triage And Rapid Treatment system
  - c. Emergency medical services system
  - d. Dispatch system

- 7. To have an effective plan of action, which of the following are crucial?
  - a. Advanced care training and a large human resource base
  - b. Advance preparation and periodic rehearsal
  - c. A complex medical communication network
  - d. Specialized equipment and vehicles
- 8. When pulling someone out of deep water, it is important to:
  - a. Enter the water and hold onto the person securely
  - b. Yell for help as you wade in to get the person
  - c. Keep as low as possible and use something to reach the person from a stable point
  - d. Both a and b



## **Preventing Disease Transmission**

## **For Your Review**

Read Chapter 3 of *Emergency Care*, then complete the following activities.

## **Key Terms**

Acquired immune deficiency syndrome (AIDS):
Airborne transmission:
Bacteria:
Blood-borne pathogens:
Community-associated MRSA:
Direct contact transmission:
Hepatitis:
Herpes:
Human immunodeficiency virus (HIV):
Immune system:
Immunization:
Indirect contact transmission:
Infection:
Infectious disease:
Influenza:
Meningitis:
Pathogen:
Severe acute respiratory syndrome (SARS):
Tuberculosis:
Vector-borne transmission:
Virus:



# Copyright © 2012 The Canadian Red Cross Society

## Do You Know...

1.		four conditions that must be present for an ection to be transmitted to someone are:
	i.	
	ii.	
	iii.	
	iv.	
2.		five precautions you can take to prevent dise transmission:
	i.	
	ii.	
	iii.	
	iv.	
	V.	
3.		exposure control plan should include the follow- elements:
	i.	
	ii.	
	iii.	

## What Would You Do?

Read the following scenario and answer the guestions below.

You are called to a residence because a 15-year-old teenager is worried about her grandfather, who has fallen and cut his leg. Upon talking to her, you learn that her grandfather has been coughing more than usual, and at times there has been blood on the tissues he uses. She attributed this to his age. As you approach him, he is coughing.

1. What precautions, if any, should you take when caring for the grandfather?

- 2. Aside from the cut on his leg, what ailment might the grandfather be suffering from?
  - a. Meningitis
  - b. Tuberculosis
  - c. Kidney stones
  - d. Chickenpox/shingles
- 3. If someone catches an infection from particles expelled during coughing, what method of disease transmission would this be?
  - a. Direct contact
  - b. Indirect contact
  - c. Vector-borne transmission
  - d. Airborne transmission

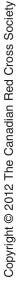
## **Test Your Knowledge**

- 1. Which of the following can be transmitted by airborne particles?
  - a. HIV/AIDS
  - b. Hepatitis and meningitis
  - c. Meningitis and tuberculosis
  - d. Herpes and tuberculosis



- 2. If you think you have been exposed to an infectious disease at an emergency scene, the first step you should take is:
  - a. Go to a hospital to be tested
  - b. Notify your supervisor and any other responder personnel involved
  - c. Determine what type of disease it is
  - d. Contact the Poison Control Centre
- 3. In which of the following cases should you wear full protective equipment (gloves, gown, mask, and evewear)?
  - a. When wiping down a blood pressure cuff after a
  - b. When caring for bleeding that is spurting
  - c. When caring for someone with signs of an infectious respiratory illness
  - d. Both b and c
- 4. Which of the following can be transmitted by contaminated food?
  - a. Tuberculosis and rubella
  - b. Typhus and diphtheria
  - c. Meningitis and hepatitis
  - d. Meningitis and herpes

- 5. Which of the following are basic components of the immune system?
  - a. White blood cells
  - b. Platelets
  - c. Antigens
  - d. Red blood cells
- 6. Immunizations are available for which of the following diseases?
  - a. Hepatitis A and B, polio, and mumps
  - b. Herpes, meningitis, and hepatitis C
  - c. Influenza, rubella, and tetanus
  - d. Both a and c



## **Anatomy and Physiology**

## For Your Review

Read Chapter 4 of *Emergency Care*, then complete the following activities.

## **Key Terms**

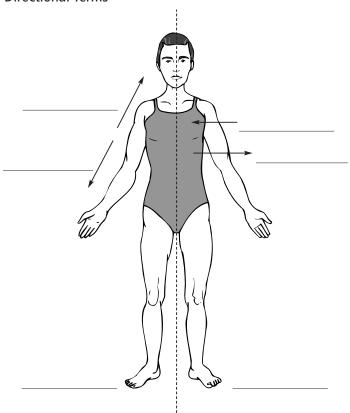
Body system:
Cell:
Circulatory system:
Digestive system:
Endocrine system:
Genitourinary system:
Integumentary system:
Musculoskeletal system:
Nervous system:
Organ:
Respiratory system:
Tissue:
Vital organs:



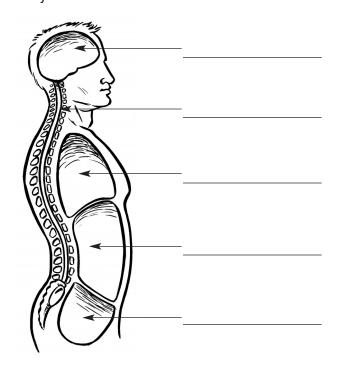
## Fill in the Blanks

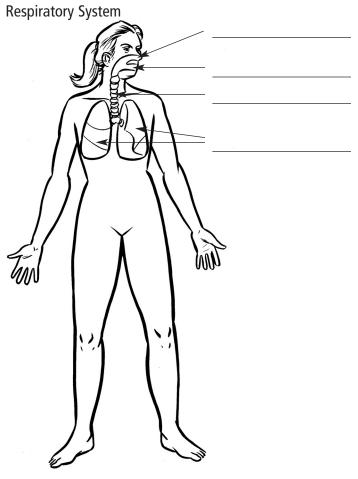
1. Fill in the blanks with the correct body parts and other terminology below.

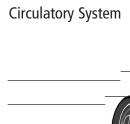
## **Directional Terms**

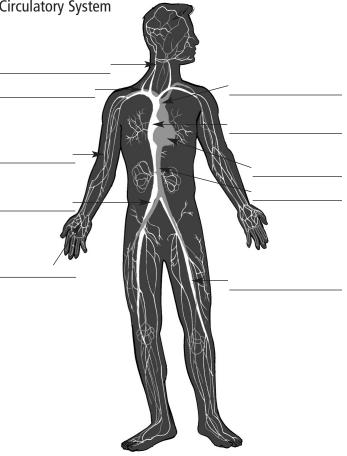


## **Body Cavities**











2. "Anatomical position" is:

## 3. Complete the chart below:

Body System	Major Components	Purpose
		Supplies the body with oxygen through breathing
	Bones, muscles, joints, ligaments, tendons	
Nervous		
		Breaks down food and eliminates waste
Integumentary		
	Heart, arteries, veins, capillaries, blood	
Endocrine		
	Uterus and genitalia	
	Kidneys and bladder	

4. Complete the chart below with the names of each body cavity and the major structures within each cavity.

Body Cavity	Major Structures in the Cavity
a.	
b.	
C.	
d.	
e.	

## What Would You Do?

Read the following scenarios and answer the guestions below.

## Scenario 1

While at work at a machine shop, a man is turning a piece of steel on a lathe. The chuck is not tight enough, and when the tool makes contact with the steel, the steel projects itself toward the man. He puts his arm up to block his face, and the steel makes a deep laceration in the back of his upper arm.

Using correc	ct terminol	logy, de	escribe	the I	ocation	ot
the injury in	relation to	these	other k	oody	structure	es:

a.	Elbow:	
b.	Shoulder:	

2. Is the injury superior or inferior to the pelvis?

3. Which two body systems will interact to alert the man to his injury?

- a. Nervous and respiratory
- b. Endocrine and nervous
- c. Nervous and integumentary
- d. Circulatory and digestive

## Scenario 2

You are called to a school where a teenaged boy is having a severe allergic reaction and has used his prescribed epinephrine auto-injector. He has a MedicAlert® medical identification product around his neck that indicates he has a severe allergy to peanuts. The person sitting beside him in the cafeteria was eating a granola bar.

- 1. Anaphylaxis is a reaction that can affect which of the following body systems?
  - a. Nervous, endocrine, and genitourinary
  - b. Integumentary, endocrine, musculoskeletal, and nervous
  - c. Digestive, respiratory, and genitourinary
  - d. Integumentary, respiratory, cardiovascular, and digestive
- 2. Hives or redness of the skin may be the visual signs of anaphylaxis on the skin. What signs may be present that indicate an effect on the digestive system?



3. Epinephrine opens the airway and stimulates the heart to continue beating. Which two body systems does this indicate that epinephrine affects?

## **Test Your Knowledge**

- 1. The epiglottis prevents liquids and solids from entering what?
  - a. The stomach
  - b. The lungs
  - c. The esophagus
  - d. The intestines
- 2. Where do arteries carry blood?
  - a. From the heart to the body tissues
  - b. From the lungs to the heart
  - c. From the heart to the lungs
  - d. Both a and c
- 3. The integumentary system has many functions. Its main function(s) is(are) to:
  - a. Prevent infection
  - b. Secrete hormones
  - c. Produce white blood cells
  - d. All of the above

- 4. In comparison with the chest, the neck is described as \_\_\_\_\_, whereas the abdomen is described as \_\_\_\_\_.
  - a. Anterior, posterior
  - b. Medial, lateral
  - c. Superior, inferior
  - d. Proximal, distal
- 5. The respiratory system and cardiovascular system work together to:
  - a. Provide oxygen to the cells of the body
  - b. Keep hormones distributed throughout the body
  - c. Regenerate nervous tissue after injury
  - d. Regulate blood flow to the digestive system
- 6. Which of the following is not in the pelvic cavity?
  - a. Rectum
  - b. Spleen
  - c. Bladder
  - d. Reproductive organs
- 7. Which of the following is one of the quadrants of the abdomen?
  - a. Dorsal quadrant
  - b. Superior quadrant
  - c. Upper midline quadrant
  - d. Right lower quadrant



## **Secondary Survey**

## **For Your Review**

Read Chapter 5 of *Emergency Care*, then complete the following activities.

## **Key Terms**

Blood pressure (BP):
Brachial artery:
Carotid artery:
Glasgow Coma Scale (GCS):
Glucometry:
Golden Period:
Head-tilt/chin-lift:
Jaw thrust:
Level of consciousness (LOC):
Load-and-go emergency:
Mechanism of injury (MOI):
Primary survey:
Pulse oximetry:
Rapid body survey:
Respiratory rate:
Secondary survey:
Secondary transport decision:
Signs:
Symptoms:
Transport decision:
Vital signs:



## Do You Know...

1. What are the three parts of the secondary survey?

i. \_\_\_\_\_

II. \_\_\_\_\_

2. If you need to call for further help, what are the seven pieces of information you will need to tell the dispatcher?

i. \_\_\_\_\_

ii. \_\_\_\_\_

iii. \_\_\_\_\_

iv. \_\_\_\_\_

V. \_\_\_\_\_

vi. \_\_\_\_\_

3. If you are not transporting the patient yourself, you will need to obtain more advanced medical care in some cases. List five conditions in which you would do this.

i. \_\_\_\_\_

ii. \_\_\_\_\_

iii. \_\_\_\_\_

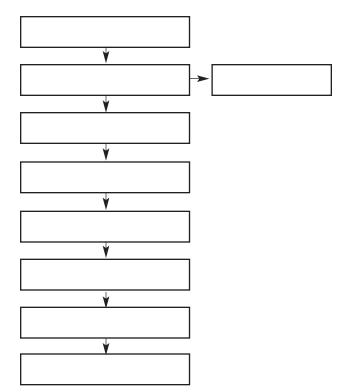
IV. \_\_\_\_\_

4. List the equipment you would ideally have to completely check vital signs.

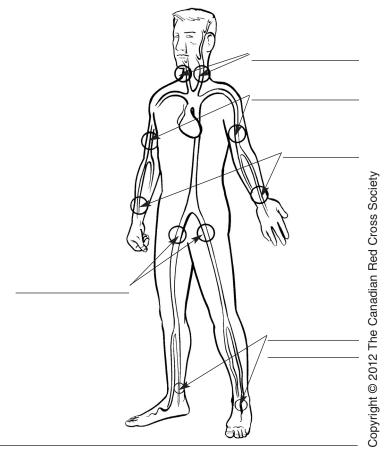
\_\_\_\_

## Fill in the Blanks

 The Assessment Process
 Fill in the boxes to show the steps involved in assessment.



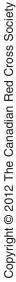
2. Label the pulse points in the diagram.



3. Commonly Used Assessment Mnemonics

mnemonic.

Complete the words or phrases represented by each



Some other assessment mnemonics you may hear in the

## 4. Vital Signs

Fill in the name of the vital sign that corresponds to the number or observation written here.

Vital Sign

## 5. Assess Your Classmates

Fill in the names of your classmates. Then take the following vital signs and fill in your findings for each classmate.

Name	Respirations	Pulse	Skin Characteristics	Blood Pressure	Pupils	
						$\neg$
						$\neg$
						$\exists$
						$\neg$
						$\exists$
						$\neg$
						$\exists$
						$\exists$
						$\neg$
						$\dashv$

## Copyright © 2012 The Canadian Red Cross Society

## What Would You Do?

Read the following scenario and answer the guestions below.

You are called to the local park, where a child has collapsed in the sandbox. The child is not responsive. You confirm that the child is breathing and has a pulse.

1. What are the next three steps you should take?

i.	 	 	
ii.	 	 	
iii.			

2. You check the child's vital signs and find the following. Put an 'X' next to the vital signs that are probably not normal for this child and a 'V' next to those that are probably normal.

Vital Sign	Normal vs. Not Normal
Level of consciousness: unresponsive	
Breathing: 10, shallow, and regular	
Pulse: 100, strong, and regular	
Skin: pale, cool, and clammy	
Blood pressure: 120/60	
Pupils: equal, round, and reactive to light	

- 3. The child's babysitter is able to answer any guestions you have regarding the child. Which of the following questions should you ask her?
  - a. The child's sleeping patterns, eating times, and vaccination records
  - b. The child's allergies, current medications, and the last time the child ate or drank anything
  - c. The child's age, address, and where she goes to school
  - d. The child's medical conditions, activities before the emergency, and normal breathing rate

4. After completing your secondary survey, you perform another vital signs check and observe the following. Put an 'X' next to the vital signs that are probably not normal for this child and a '\section' next to those that are probably normal.

Vital Sign	Normal vs. Not Normal
Level of consciousness: reactive to verbal stimuli	
Breathing: 14, strong, and regular	
Pulse: 100, strong, and regular	
Skin: warm and pink	
Blood pressure: 110/60	
Pupils: equal, round, and reactive to light	

## **Test Your Knowledge**

- 1. If you check capillary refill and the nail bed does not return to normal colour after you release, what does this mean?
  - a. The patient has insufficient circulation
  - b. You pressed on the fingernail too hard
  - c. You did not press on the fingernail hard enough
  - d. The patient's heart is not beating
- 2. Which of the following should you treat before performing a secondary survey?
  - a. A fracture/sprain of the elbow
  - b. An impaled object through the right hand
  - c. Severe bleeding from the left leg
  - d. None of these should be treated until after the secondary survey
- 3. When doing a head-to-toe survey of an unconscious patient, you should:
  - a. Look for medical insurance and check to see if anyone knows what happened
  - b. Inspect the arms first as this can give you a good indication of injuries to the torso
  - c. Ask the patient to take a deep breath in and then exhale
  - d. Inspect the patient using sight and touch
- 4. When surveying the scene, which of the following should you NOT need to ask yourself?
  - a. Is the scene safe?
  - b. Can bystanders help?
  - c. What might have happened?
  - d. Do I have all the right equipment?



- 5. When forming a general impression, which of the following do you NOT need to determine?
  - a. If the patient is ill or injured
  - b. The patient's gender and approximate age
  - c. If the patient takes any medications
  - d. The patient's chief complaint
- 6. Which of the following would indicate a need for more advanced care?
  - a. A 30-year-old woman who has a bruise on her leg from a soccer ball
  - b. A 50-year-old man experiencing numbness and tingling on the right side of his body
  - c. A 10-year-old girl who is crying because of a bee sting
  - d. A 65-year-old man experiencing stiffness in his back after swimming 30 lengths of the pool
- 7. When assessing a child or baby, which of the following should you NOT do?
  - a. Speak loudly and forcefully so she sees that you know what you are doing
  - b. Use the child or baby's name and get down to her eye level
  - c. Approach slowly and allow the child or baby time to get used to you
  - d. Explain what you are doing and allow her to inspect equipment

- 8. What are the purposes of the primary and secondarv survevs?
  - a. Determine if the patient is in shock; identify if the patient is still in shock or if your treatment has
  - b. Identify any hazards that are a threat to those at the scene; determine what else might be wrong with the patient
  - c. Determine the initial vital signs to compare with during later monitoring; identify any allergies or medications the patient might have
  - d. Identify conditions that are an immediate threat to life or could become an immediate threat to life; identify conditions that are not immediately life-threatening

## Sopyright © 2012 The Canadian Red Cross Society

## Choking

## For Your Review

Read Chapter 6 of Emergency Care, then complete the following activities.

## **Key Terms**

Referring to *Emergency Care*, define the following terms:

Airway obstruction:	 	 
•		
Finger sweep:	 	 

## Do You Know...

1. What are	the two	types	of airway	obstruction?
-------------	---------	-------	-----------	--------------

i.				
ii.				

## What Would You Do?

Read the following scenario and answer the questions below.

You are called to a restaurant where someone is choking. More advanced care is also on the way. You arrive to find out the choking person has gone into the washroom to avoid embarrassment. The woman is visibly pregnant and guite far along. She is looking pale and anxious and is making high-pitched wheezing sounds.

- 1. After identifying yourself and explaining what you are going to do, you should:
  - a. Get her to lie on the ground and begin chest compressions
  - b. Stand behind the woman and begin abdominal thrusts
  - c. Do nothing until she stops making sounds
  - d. Stand behind the woman and alternate between five firm back blows and five chest thrusts
- 2. The woman goes unconscious. You protect her head and lower her to the ground. You open her airway using a head-tilt/chin-lift and check for breathing and a pulse. You find she is not breathing but has a pulse. You should:
  - a. Attempt to give her a ventilation
  - b. Check for a pulse
  - c. Begin chest compressions
  - d. Do a finger sweep of the mouth

- 3. At one point, your ventilation goes in and you see the chest just begin to rise. You should:
  - a. Do 30 chest compressions
  - b. Give another ventilation
  - c. Roll her into the recovery position
  - d. Recheck her ABCs
- 4. If you find that the woman is not breathing, but she still has signs of circulation (including a pulse), you should give her one ventilation every three to five seconds. T or F

## **Test Your Knowledge**

- 1. You are giving care for someone who is unconscious and choking. If your FIRST breath does not go in, you should:
  - a. Begin chest compressions
  - b. Attempt another ventilation, with slightly more force
  - c. Do a finger sweep of the mouth
  - d. Re-tilt the head and attempt another ventilation
- 2. When performing back blows and chest thrusts on a conscious choking baby, how should you position the baby?
  - a. On a flat surface such as a table
  - b. Turned on her side for easy access to the back and chest
  - c. Resting on your thigh with the head lower than the body
  - d. Upside down so gravity has the most effect



## **Respiratory Emergencies**

## **For Your Review**

Read Chapter 6 of *Emergency Care*, then complete the following activities.

## **Key Terms**

Acute pulmonary edema:
Anaphylaxis:
Aspiration:
Asthma:
Breathing emergency:
Bronchitis:
Chronic obstructive pulmonary disease (COPD):
Cyanosis:
Emphysema:
Epinephrine:
Hyperventilation:
Metered-dose inhaler (MDI):
Pneumonia:
Pulmonary embolism:
Rescue breathing:
Respiratory arrest:




## Do You Know...

1. What are the signs and symptoms of a breathing emergency?

2. When is it appropriate to stop rescue breathing?

## Fill in the Blanks

1. Fill in the appropriate times below and indicate the significance of each time.



2. Respiratory Emergencies Fill in the type of emergency that corresponds to each description.

Type of Emergency	Description
	An obstruction in the airway
	A narrowing of the air passages
	A disease in which carbon dioxide/oxygen exchange is not effective
	Swelling of the air passages due to a reaction to an allergen
	A disease causing excessive mucous secretions and anti-inflammatory changes to the bronchi
	Breathing faster than normal

## **Test Your Knowledge**

- 1. A person with anaphylaxis may carry a(n):
  - a. Glucometer
  - b. Epinephrine auto-injector
  - c. Pulse oximeter
  - d. Metered-dose inhaler
- 2. General care for any breathing emergency can include:
  - a. Assisting the patient to take her prescribed medication; reassuring the patient
  - b. Performing rescue breathing; giving high-flow
  - c. Making the patient lie down; keeping the patient
  - d. Ensuring the area is well ventilated; performing abdominal thrusts
- 3. After finding no breathing or a pulse and giving two one-second ventilations, what is the next step?
  - a. Check for signs of circulation, including a pulse, for no more than 5 to 10 seconds
  - b. Check for level of consciousness
  - c. Continue rescue breathing
  - d. Begin 30 chest compressions



- 4. If an unconscious patient vomits while you are performing rescue breathing, this is probably because:
  - a. The smell of the mask is bothering the patient
  - b. The head wasn't tilted back appropriately or you were ventilating too forcefully
  - c. The patient had been poisoned and the ventilations caused the stomach to expel the poison
  - d. The lungs are reacting to the positive pressure of the ventilations
- 5. If a patient is wearing dentures and you need to perform rescue breaths, you should:
  - a. Always remove them; they are a choking hazard
  - b. Always keep them in; if you take them out they will most likely get lost or broken
  - c. Leave them in unless they have become loose; having them in will give you a better seal around the mouth
  - d. Check the patient's wallet for a card that expresses what they want a rescuer to do with the dentures in case of emergency

- 6. Breathing emergencies can be life-threatening because:
  - a. The airway is always blocked, not allowing oxygen to get to the lungs
  - b. The process of oxygen getting into the lungs, exchanged into the blood, and getting to the body cells is disrupted
  - c. The lungs are no longer working
  - d. There are no treatments for breathing emergencies



## **Airway and Ventilation in a Marine Environment**

## **For Your Review**

Read Chapters 7 and 24 of *Emergency Care*, then complete the following activities.

## **Key Terms**

Referring to *Emergency Care*, define the following terms:

Bag-valve-mask (BVM) resuscitator:
Endotracheal (ET) intubation:
Flowmeter:
Hypoxia:
Laryngoscope:
Nasal cannula:
Non-rebreather mask:
Oropharyngeal airway (OPA):
Oxygen cylinder:
Oxygen delivery device:
Pressure regulator:
Resuscitation mask:
Suctioning:
Ventilation:
Ventilation devices:

## Do You Know...

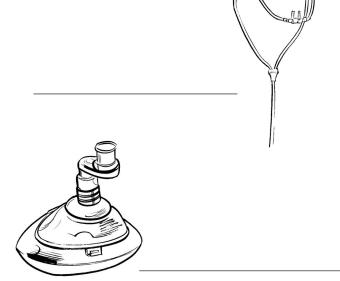
1. What safety precautions should be followed when administering oxygen?

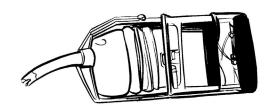
Copyright © 2012 The Canadian Red Cross Society

## Fill in the Blanks

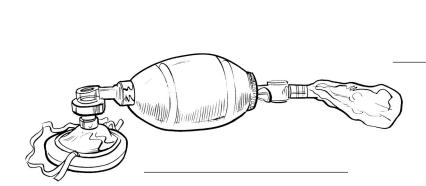
1. Identify the appropriate equipment by filling in the blanks.

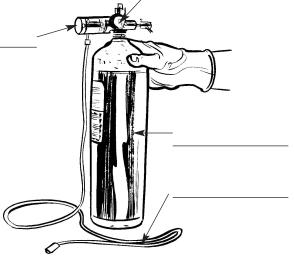






2. Identify the parts of an oxygen tank by filling in the blanks.







## Copyright © 2012 The Canadian Red Cross Society

## What Would You Do?

Read the following scenario and answer the guestions below.

You arrive on deck to find a woman unconscious on the floor. She is not breathing but has a pulse. You have all your oxygen equipment with you.

- 1. After assessing the woman's level of consciousness, you determine that she has no response to pain and is deemed to be unresponsive. You can:
  - a. Insert an oropharyngeal airway
  - b. Start chest compressions
  - c. Take a blood pressure
  - d. Put a non-rebreather mask on the woman
- 2. Which of the following devices would you use in conjunction with oxygen to deliver the highest concentration of oxygen to the woman?
  - a. Non-rebreather mask
  - b. Bag-valve-mask
  - c. Resuscitation mask
  - d. Nasal cannula
- 3. What flow of oxygen should be used in conjunction with ventilations?
  - a. 1–4 lpm
  - b. 4–10 lpm
  - c. 10+ lpm
  - d. More than 25 lpm
- 4. What concentration of oxygen should this woman receive with the device and flow rate chosen?
  - a. 16-20%
  - b. 24-36%
  - c. 35-55%
  - d. 90+%
- 5. How often should you give a ventilation?
  - a. Every second
  - b. Every 3-5 seconds
  - c. Every 5–6 seconds
  - d. Every 10 seconds

## **Test Your Knowledge**

- 1. To select the appropriate oropharyngeal airway, you should:
  - a. Size it from the person's earlobe to the corner of the mouth
  - b. Size it from the person's earlobe to the point of the chin
  - c. Size it from the tip of the person's nose to the front teeth
  - d. Select the one designated for a person of that
- 2. In which of the following cases would you need to assist a person to breathe?
  - a. If the person is coughing and wheezing
  - b. If the person is breathing more than 30 times per minute
  - c. If the person is breathing less than 10 times per minute
  - d. Both b and c
- 3. Immediately after you have completed suctioning using a mechanical suctioning device, you should:
  - a. Keep the person in the recovery position
  - b. Begin chest compressions
  - c. Administer supplemental oxygen
  - d. Reassess ABCs
- 4. When using a resuscitation mask, the best way to keep the airway open is to:
  - a. Tilt the person's head back
  - b. Lift the jaw upward
  - c. Keep the person's mouth open
  - d. All of the above
- 5. Which of the following devices are effective ONLY when used on someone who is breathing?
  - a. Oropharyngeal airway; bag-valve-mask resuscitator; non-rebreather mask
  - b. Resuscitation mask: nasal cannula
  - c. Non-rebreather mask; nasal cannula
  - d. None of the above should be used on someone who is breathing
- 6. Which of the following will cause a risk of explosion if put on the oxygen pressure regulator?
  - a. Carbon dioxide
  - b. Petroleum products
  - c. Water
  - d. Nitrogen



- 7. If someone has a stoma:
  - a. Cover the stoma and ventilate into the mouth
  - b. Attach oxygen tubing directly to the stoma
  - c. Ventilate into the stoma as if it were the person's mouth
  - d. Place the oropharyngeal airway or nasopharyngeal airway into the stoma
- 8. Using a resuscitation mask when giving rescue breaths:
  - a. Reduces the risk of disease transmission between the rescuer and the ill or injured person
  - b. Prevents airway obstruction from occurring
  - c. Reduces the volume of air required to inflate the lungs
  - d. None of the above
- 9. When should the gasket ('O-ring') be placed on the oxygen cylinder?
  - a. After the delivery device has been put on the person
  - b. After the regulator is secured to the oxygen cylinder
  - c. After you have listened for any leaks
  - d. After you have opened the oxygen cylinder for one second

- 10. When manually clearing vomitus from a person's mouth, you should:
  - a. Lift the person into a sitting position and let the mouth drain
  - b. Roll the person to one side and sweep out the mouth
  - c. Do a jaw thrust and sweep the vomitus out
  - d. Do nothing; it is important not to stop ventilations



## **Circulatory Emergencies**

## **For Your Review**

Read Chapter 8 of *Emergency Care*, then complete the following activities.

## **Key Terms**

Angina:
Cardiovascular disease:
Cholesterol:
Circulatory emergencies:
Congestive heart failure:
Coronary arteries:
Dysrhythmia:
Heart:
Heart attack:
Nitroglycerin:
Risk factors:
Stroke:
Transient ischemic attack (TIA):



## Do You Know...

1. If a patient is having chest pain, what six key questions should you ask him about the pain?
i
ii
iii
iv
V
vi
2. What three tests can you perform to assess someone with a suspected stroke?
i
ii
iii
3. Heart attack is to angina as stroke is to
4. List six factors that increase the risk of cardiovascular disease.
i
ii
iii
iv
V
vi
What Would You Do? ead the following scenario and answer the questions

Re below.

You are called to a scene with a man having chest pain radiating into his back and neck. It seems to get slightly better with rest but does not go away completely. He is sitting as comfortably as possible, but he looks pale and is short of breath.

1. Upon interviewing him, you find out that this has happened to him in the past, and his physician has prescribed him "some sort of medication" for when he feels like this. He keeps the medication in his case. You find his case and bring it to him. He takes out a bottle of nitroglycerin. The label identifies it as his, and it has not expired. List three pieces of information you must determine before suggesting he take his nitroglycerin.


- 2. The first dose of nitroglycerin does not relieve the signs and symptoms. You have already obtained more advanced medical care. What is the next step you should take?
  - a. Have him take another dose of nitroglycerin right
  - b. Have him chew some ASA after determining he does not have asthma and has no recent significant bleeding.
  - c. Have him chew some acetaminophen after ensuring he does not have asthma, and has no recent significant bleeding.
  - d. Give chest compressions to assist the blood in circulating through the body.
- 3. List three other actions you would take in caring for this man.

i.	 
ii.	
iii	

4. If this is a heart attack, why is it important that advanced medical care be obtained quickly?

## **Test Your Knowledge**

- 1. Cardiovascular disease is one of the leading causes of death in adults in Canada. T or F
- 2. Some people do not recognize they are having a heart attack because:
  - a. They may have "soft signs" or no pain at all
  - b. The signs and symptoms present the same as having heat exhaustion
  - c. The signs and symptoms of a heart attack go away in less than five minutes
  - d. No one really knows what the signs and symptoms of heart attacks are

- 3. You suspect an older gentleman has had a stroke. He is unconscious but breathing. You should position him:
  - a. On his back
  - b. On his side
  - c. On his front
  - d. In a semi-sitting position
- 4. High blood pressure can be controlled by:
  - a. Taking prescribed medication
  - b. Getting regular exercise and eating a healthy
  - c. Keeping stress levels down
  - d. All of the above

## **Cardiopulmonary Resuscitation**

## **For Your Review**

Read Chapter 8 of *Emergency Care*, then complete the following activities.

## **Key Terms**

Referring to *Emergency Care*, define the following terms:

Asystole:
Automated external defibrillator (AED):
Cardiac arrest:
Cardiopulmonary resuscitation (CPR):
Ventricular fibrillation:
Ventricular tachycardia:

## Do You Know...

1. When is it appropriate to stop CPR?


## Fill in the Blanks

1. Fill in all the missing elements in the chart below.


CPR Chart			
	Adult	Child	Baby
Hand Position:	Two hands on middle of chest	One or two hands on middle of chest	
Compress:			$\frac{1}{3}$ to $\frac{1}{2}$ of chest depth
Breathe:			
Cycle:	30 compressions	30 compressions	30 compressions
Compression Rate:	At least 100 per minute	At least 100 per minute	At least 100 per minute



Draw or describe the various heart rhythms onto the heart monitor paper as follows:



Normal sinus rhythm



Ventricular fibrillation




Read the following scenarios and answer the questions below.


## Scenario 1

You are sent to a house after a frantic mother has called to say her baby isn't breathing. The mother was giving the baby a bath, and she left the baby for just a few moments to get a dry towel from the closet down the hall. When she got back, the baby's face was in the water and the baby wasn't moving. The mother pulled the baby out of the water, and she has just passed the baby to you, telling you to "do something."

- 1. After checking for breathing and a pulse and not finding either, you should:
  - a. Check for a pulse
  - b. Begin chest compressions
  - c. Give two ventilations
  - d. Pick the baby up and begin back blows and chest thrusts



Ventricular tachycardia



Asystole

- 2. Where will you check the baby's pulse?
  - a. At the radial artery in the wrist
  - b. At the brachial artery in the arm
  - c. At the carotid artery in the neck
  - d. In the femoral artery at the groin
- 3. You begin CPR. What ratio of compressions to ventilations would you do?
- tilations would you do?

  a. 5:1
  b. 15:2
  c. 30:1
  d. 30:2

  4. Your partner has calmed the mother and has come to help you with CPR until you can obtain more advanced medical care. One of you resumes compressions while the other does ventilations. What ratio of compressions to ventilations would you do?
  a. 5:1
  b. 15:2
  c. 30:1
  d. 30:2



5. How does the hand position of the person doing compressions change when doing two-rescuer CPR?

### Scenario 2

You and your partner have responded to a cardiac arrest. Your partner has already started CPR, and you are now arriving with the AED. As you approach, you see your partner performing CPR on a young boy of approximately six years of age. You expose his chest and see a MedicAlert® medical identification product around his neck and lying on his chest. The necklace says he has a heart problem.

- 1. What should you do?
  - a. Nothing, as you should not use an AED on a child
  - b. Nothing, as you should not use an AED on someone with a pre-determined heart problem
  - c. Use the AED on the child
  - d. Stop CPR
- 2. Before using the AED on the child, what precautions should you take?

- 3. Upon preparing to put the electrode pads on the child's chest, you notice that the child is quite small, and the two pads are almost touching. You should:
  - a. Use only one electrode pad
  - b. Move the lower electrode pad down further toward the abdomen to make space between the pads
  - c. Do not use the AED on the child
  - d. Put one electrode pad on the chest and one on the back
- 4. The AED analyzes and charges. You ensure everyone is clear and then hit the "shock" button. What is your next step?

### **Test Your Knowledge**

- 1. Children's and babies' hearts usually stop because:
  - a. Their heart is not fully developed yet
  - b. There are a large number of diseases that often affect their heart
  - c. Their brain is not yet fully programmed to regulate the heart's electrical system
  - d. Their breathing stops
- 2. During two-rescuer CPR, the ventilator should:
  - a. Periodically check the effectiveness of the compressions by checking the pulse
  - b. Have the compressor stop every minute to reassess the ABCs
  - c. Give one ventilation every five compressions
  - d. All of the above
- 3. The purpose of CPR is to:
  - a. Restart the heart in someone in cardiac arrest
  - b. Keep oxygenated blood circulating to the vital organs of the body
  - c. Prevent clinical death from occurring
  - d. None of the above
- 4. An AED will shock a heart that is in asystole. T or F
- 5. Which of the following are major factors in determining the success of defibrillation?
  - a. Type of defibrillator
  - b. Time between start of dysrhythmia and defibrillation
  - c. The patient's age
  - d. The number of shocks that can be given in five
- 6. An older adult is found unconscious outside in a cold snowbank. When checking for circulation, you should:
  - a. Check the pulse for no more than 10 seconds
  - b. Warm the patient up before checking for a pulse
  - c. Skip the pulse check and go directly to compres-
  - d. Check the pulse for up to 45 seconds
- 7. The primary signs of cardiac arrest are:
  - a. Unconsciousness and absence of blood pressure
  - b. No breathing and pulse present
  - c. Unconsciousness, no breathing, and no pulse
  - d. Blue around the lips, cool skin, and frothing at the mouth



## **Bleeding, Shock, and Soft Tissue Injuries**

### **For Your Review**

Read Chapters 9, 10, and 12 of *Emergency Care*, then complete the following activities.

### **Key Terms**

Arteries:
Bandage:
Blast injury:
Blood volume:
Burn:
Capillaries:
Closed wound:
Clotting:
Critical burn:
Crush injury:
Direct pressure:
Dressing:
External bleeding:
Full-thickness burn:
Hemorrhage:
Internal bleeding:
Open wound:
Partial-thickness burn:
Pressure bandage:
Shock:
Soft tissues:



Superficial burn:		
Tourniquet:		
Veins:		
Wound:		
Do You Know	5. Matching	g
List the components of blood.     i		line to match each type of shock, on the its cause, on the right.
ii	TYPE	CAUSE
iii.	Neurogenic	Failure of the heart to effectively pump blood to all parts of the body
iv	Psychogenic	Severe lack of blood and fluid in the body
List the three major functions of blood.     i	Septic Anaphylactic	Factors such as emotional stress cause blood to pool in the body in areas away from the brain because of vessels dilating
ii	Cardiogenic	Poisoning caused by severe infections that cause blood vessels to dilate
<ol><li>List the signs and symptoms of severe internal bleeding.</li></ol>	Hypovolemic	Life-threatening allergic reaction to a
J	Respiratory	substance
		Failure of the lungs to transfer sufficient oxygen into the bloodstream
4. List five things you can do to care for shock		Failure of the nervous system to control the size of blood vessels, causing them to dilate
<ol><li>List five things you can do to care for shock.</li><li>i.</li></ol>		
iiiiii		east six signs and symptoms of shock. e the two that are the best early indicators



7. Using the diagram below, draw what you would do to care for this patient. To the side of the diagram, describe any other care you would give that cannot be drawn on the diagram.

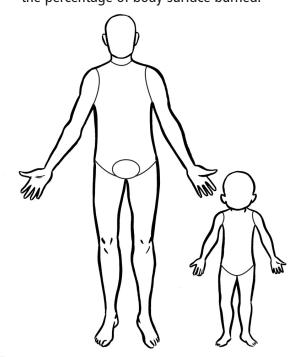


8. What are the four main types of open wounds?

i.	
ii.	 
iii.	
ш.	 
V.	

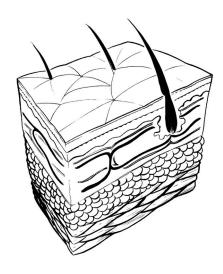
### Fill in the Blanks

1. Estimating the Extent of Burns On the diagrams below, write the percentages that correspond to the various body areas, to represent the percentage of body surface burned.



### 2. Thicknesses of Burns

Using the diagram below, list the two layers of skin. Next, indicate which layers are affected by each of the three thicknesses of burns by drawing an arrow through the correct layers.



### What Would You Do?

Read the following scenarios and answer the questions below.

### Scenario 1

You respond to a call to an open field near a country home, where a man was making a fire to rid his garage of old papers, wood from his latest home improvement project, and some old wooden furniture. He threw some debris in the fire, and, shortly after, there was an explosion. An aerosol can must have gotten mixed in with the material he was burning. He was hit by flying debris and thrown, landing forcefully. As you approach, you notice he is lying on his back, looking anxious and in pain, with a large wound in his left leg, which seems to be bleeding uncontrollably. Your partner takes spinal precautions.

- 1. Before applying direct pressure to the wound, you
  - a. Ensure you have gloves on
  - b. Check his vital signs
  - c. Ask SAMPLE questions
  - d. Conduct a secondary survey



Copyright © 2012 The Canadian Red Cross Society

- 2. While you are conducting a secondary survey, you notice the man is getting drowsy and is complaining of thirst and nausea. You expose his abdomen and notice it is bruised and swollen. This would indicate:
  - a. He has been doing a lot of sit-ups lately
  - b. He has eaten something recently that has made him sick
  - c. He is bleeding internally
  - d. He was burned by the fire
- 3. What other care would you give for this man?

### Scenario 2

You are called to the scene of a motor vehicle collision where a pedestrian was hit in the thigh while crossing the street. The driver of the vehicle is speaking with a law enforcement officer. You find a teenager lying on his back on the ground, propped up on one elbow, wincing in pain.

- 1. You take a set of vital signs and find his pulse to be 130, weak, and rapid, and he has a blood pressure of 86/58. This most likely indicates:
  - a. He may be losing blood internally, and his heart is compensating for this by beating faster
  - b. He has a severe infection that is affecting his cardiovascular system
  - c. He is mad at the driver for hitting him, and his stress level is high
  - d. Nothing is wrong, as these vital signs are normal for a male teenager
- 2. What steps would you take to care for the boy?

- 3. When you take the next set of vital signs, his pulse is 150, weak, and rapid, his breathing is ineffective and at a rate of 30 times per minute, and his blood pressure is 74/42. When you assess his level of consciousness, he does not respond to your voice. What is the next step to take?
  - a. Shake him to wake him up
  - b. Increase the flow of oxygen
  - c. Apply a painful stimulus and look for a response
  - d. Take note of this and move on to checking his pupils
- 4. The teenager begins to gasp for air and then stops breathing. You reassess his ABCs and find he is in cardiac arrest. What is your next step?
  - a. Take his blood pressure
  - b. Recheck his vital signs
  - c. Suction the airway and then increase oxygen
  - d. Begin CPR/AED

### Scenario 3

You are called to the warehouse at your workplace, where one of your co-workers was trying to remove something jammed in the cardboard baler. He got the jam out but did not get his hand out in time, and his hand has been amputated. He is lying on the concrete floor, conscious and in severe pain.

- 1. After ensuring you have the appropriate personal protective equipment on, what should your next step be?
  - a. Perform a secondary survey and look for any other injuries
  - b. Pack the area where the hand was with dressings
  - c. Take a set of vital signs
  - d. Get the hand out of the baler
- 2. Which of the following conditions will the patient likely develop shortly?
  - a. Shock
  - b. Hemothorax
  - c. Angina
  - d. Infection



_
Society
Cross
Red
Canadian
The
2012 The
0
yright

			the	chances	ot	successful	re-
atta	chme	ent?					
I							
ii							

3. What four things should you do to the amputated

I.	
ii.	
iii.	
iv.	

### Scenario 4

An older female cook slips in a cafeteria. As she falls, she reaches out and her hand hits the handle of a pot on the stove. The pot, in which potatoes were being boiled, flips off the stove, and the water lands on the woman, scalding her.

- 1. You note that she has partial-thickness burns covering her face and left arm. She has superficial burns to her right arm. Estimate the percentage of her body that has been burned.
  - a. 9%
  - b. 18%
  - c. 27%
  - d. 36%
- 2. How will you care for these burns?
  - a. Get her to lie in a tub of ice water
  - b. Put cold cloths over the entire burned area
  - c. Put ice on the areas that are the most severely
  - d. Cool the burns immediately to prevent further burning and decrease pain
- 3. This is considered to be a critical burn, and you should obtain more advanced medical care. T or F
- 4. After cooling, what should be put on the burns to keep out air and reduce pain?
  - a. Non-stick sterile dressings
  - b. Sterile occlusive dressings
  - c. Nothing
  - d. More cool cloths

### Test Your Knowledge

- 1. A sign of severe external bleeding is:
  - a. Blood oozing from a wound
  - b. Blood that fails to clot after you have tried to control it
  - c. Blood spurting from a wound
  - d. Both b and c

- 2. Which is NOT involved in the care for severe internal bleeding?
  - a. Obtain more advanced medical care
  - b. Administer supplemental oxygen
  - c. Give the patient sips of water
  - d. Treat the patient for shock
- 3. What are the three types of vessels that carry blood?
  - a. Arteries, capillaries, and veins
  - b. Arteries, alveoli, and veins
  - c. Atria, capillaries, and ventricles
  - d. Arteries, bronchioles, and veins
- 4. If a patient has severe blood loss, the blood pressure should:
  - a. Go up
  - b. Drop
  - c. Remain normal
  - d. Demonstrate an increasing gap between the systolic and the diastolic pressure
- 5. If blood is uncontrollably spurting from a wound, which of the following personal protection items should you wear?
  - a. Gloves
  - b. Gown
  - c. Protective eyewear and mask
  - d. All of the above
- 6. If a patient is severely bleeding internally from a fall, which of the following personal protection items should you wear?
  - a. Gloves
  - b. Gown
  - c. Protective eyewear and mask
  - d. All of the above
- 7. If direct pressure and pressure bandages do not stop the bleeding, which of the following can be used as a last resort, by trained personnel only?
  - a. Arterial clamping
  - b. Tourniquet
  - c. Elastic bandaging
  - d. Hyperbaric recompression



- b. The vital organs are not getting adequate oxgenrich blood
- c. There is not enough blood in the circulatory sys-
- d. Carbon dioxide is not being released from the tissues in large enough quantities
- 9. Why does the skin of someone in shock appear pale and feel cool?
  - a. The heart beats faster; therefore, the body's heat is used as energy
  - b. The heart slows down; therefore, less heat is produced
  - c. The blood vessels constrict in the arms, legs, and
  - d. The body cools itself to conserve energy
- 10. Which of the following situations is likely to lead to shock?
  - a. A teenager damages her spine in a diving inci-
  - b. A worker loses his arm in a piece of farming equipment
  - c. A child who has the flu has been unable to keep fluids down for several days
  - d. All of the above
- 11. In cases of serious illness or injury, shock is usually the final stage before death. T or F
- 12. Someone in shock should be positioned:
  - a. On her back with the head elevated
  - b. Flat on her back
  - c. Sitting in a chair
  - d. On a long backboard
- 13. Which of the following is NOT included in the general care for shock?
  - a. Administer oxygen
  - b. Maintain normal body temperature
  - c. Give assisted ventilations
  - d. Provide rest and reassurance
- 14. You have to identify the specific nature of the illness or injury before you can provide care for shock. T or F

- 15. If an injury causes severe blood loss, this will in turn
  - a. The blood pressure to increase
  - b. The skin to become red and warm
  - c. The heart rate to drop
  - d. The blood volume to drop
- 16. Do not wait for shock to develop before providing care. T or F
- 17. Why is it important to help someone with shock to rest comfortably?
  - a. It may minimize pain
  - b. It reduces the workload on the heart
  - c. It allows the blood vessels to constrict
  - d. Both a and b
- 18. Which of the following is NOT a step in caring for an abrasion?
  - a. Place a sterile dressing over the wound
  - b. Apply ice to the wound
  - c. Cleanse the wound with soap and water
  - d. Rinse the wound under running water
- 19. What is the purpose of a bandage?
  - a. It prevents air from reaching the wound and keeps dressings in place
  - b. It provides a sterile covering for the wound
  - c. It applies pressure to control bleeding and supports injured body parts
  - d. It allows the wound to breathe and prevents infection
- 20. If someone has been struck by lightning, which of the following injuries might you suspect?
  - a. Burns
  - b. Spinal injuries
  - c. Entry and exit wounds
  - d. All of the above
- 21. If a patient has a burn that is black and charred with white tissue in the middle, this is a:
  - a. Superficial burn
  - b. Partial-thickness burn
  - c. Full-thickness burn
  - d. None of the above
- 22. If you bandage a forearm, you should leave the fingers of the hand exposed. T or F

- 23. A woman has dropped a chemical powder on her foot, causing a chemical burn. You should first:
  - a. Brush the dry chemicals off the foot using a gloved hand
  - b. Cool the area with cool running water
  - c. Apply a cold compress to the area
  - d. Cover the area with a non-stick sterile dressing
- 24. You should obtain more advanced medical care in which of the following situations:
  - a. A 35-year-old man with a full-thickness burn on his hand
  - b. A 7-year-old child with a sunburn on his back
  - c. A 72-year-old woman with a blistered burn on her leg
  - d. Both a and c
- 25. A myocardial contusion is:
  - a. A bruise to the heart
  - b. Any bruise located in the torso area
  - c. Any soft tissue injury to the heart
  - d. A rupture of any of the major vessels supplying blood to the heart

- 26. The area around a recent wound is now red and swollen. The area feels warm to the touch. This may indicate:
  - a. A quick healing process
  - b. Severe internal bleeding
  - c. An infection
  - d. A superficial burn
- 27. Which is NOT one of the mechanisms of injury from a blast?
  - a. Shrapnel thrown by the blast
  - b. Poisoning due to fumes released by the blast
  - c. Trauma due to being thrown by the blast
  - d. Injury due to the pressure wave or heat of the blast

## **Musculoskeletal Injuries**

### **For Your Review**

Read Chapter 13 of *Emergency Care*, then complete the following activities.

### **Key Terms**

Bone:
Dislocation:
Distal circulation:
Extremities:
Fracture:
Immobilize:
Joint:
Ligament:
Muscle:
Osteoporosis:
Skeletal muscles:
Splint:
Sprain:
Strain:
Tendon:
Traction:



### Do You Know...

1. Why is it important to check distal circulation and sensation before and after splinting a suspected musculoskeletal injury?

List five common signs and symptoms of most musculoskeletal injuries.

i. \_\_\_\_\_

ii. \_\_\_\_\_\_

iii. \_\_\_\_\_

iv. \_\_\_\_\_

3. List five common signs and symptoms indicating a serious musculoskeletal injury.

i. \_\_\_\_\_

ii. \_\_\_\_\_

iv.

···

4. What are the four general care steps for musculoskeletal injuries?

i. \_\_\_\_\_\_ii. \_\_\_\_\_

iii.

iv. \_\_\_\_\_

5. What are the four general types of splints?

i. \_\_\_\_\_

ii. \_\_\_\_\_

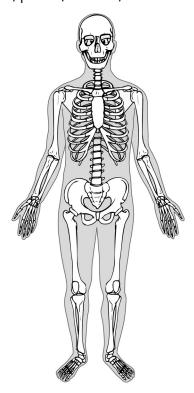
iii.

iv. \_\_\_\_\_

### Fill in the Blanks

1. The Skeleton

On the diagram below, indicate the location of the following structures: femur, pelvis, humerus, clavicle, skull, patella, sternum, ulna.



2. This patient has a broken lower leg. Draw or describe what you would do to treat this patient.



# Copyright @ 2012 The Canadian Red Cross Society

### What Would You Do?

Read the following scenarios and answer the guestions below.

### Scenario 1

You are called to a sports field where a rugby player has just been hit in the legs front on. She is lying on the ground in the middle of the field. The coach is with her, and most of the players from both teams are gathered around.

- 1. As you approach, you notice that one leg is shorter than the other and the foot is pointed outward. This would indicate:
  - a. A hip injury
  - b. A broken ankle
  - c. A broken femur
  - d. Shock
- 2. Which of the following is an appropriate treatment for this injury?
  - a. Apply a traction splint
  - b. Secure the injured leg to the uninjured leg
  - c. Leave the injury as is until the patient must be moved or transported
  - d. All of the above
- 3. List four ways you could check distal circulation and sensation.

i.	
ii.	
iii.	
<b>.</b> .	
iv.	

### Scenario 2

You arrive at the scene where a 13-year-old boy has tripped and fallen on his arm. The forearm appears deformed, and he is in a great deal of pain. He is sitting on the floor holding his arm against his chest.

- 1. Which two bones may be broken?
  - a. Tibia and fibula
  - b. Radius and humerus
  - c. Scapula and clavicle
  - d. Radius and ulna
- 2. When splinting this injury, your splint should:
  - a. Immobilize the elbow and wrist
  - b. Consist of a sling only
  - c. Ensure the arm is straight
  - d. Include traction

- 3. You should secure the arm to the chest after applying a sling. T or F
- 4. After splinting, you notice that the fingers are becoming pale and cool. You should:
  - a. Treat the boy for shock
  - b. Take the splint off and start again
  - c. Loosen any bandages or ties
  - d. Put a mitten or glove on the hand

### **Test Your Knowledge**

- 1. Applying cold to a musculoskeletal injury is helpful because:
  - a. It freezes the skin to numb the pain
  - b. It eases pain and discomfort
  - c. It decreases the temperature of the area to an optimal healing temperature
  - d. It kills any pathogens that may cause infection
- 2. When should you care for musculoskeletal injuries?
  - a. During the primary survey
  - b. When you find them during your secondary sur-
  - c. After the secondary survey
  - d. As soon as the patient identifies them as her main complaint
- 3. Which of the following is NOT a purpose of immobilizing an injury?
  - a. To reduce blood flow to the injured limb
  - b. To lessen pain
  - c. To prevent further damage or injury
  - d. To reduce the risk of serious bleeding
- 4. Which of the following is a basic principle of splint
  - a. Splint the area or joints above and below the injury site
  - b. Check circulation and sensation before and after
  - c. Splint only if you can do so without causing further injury
  - d. All of the above
- 5. When treating a bent knee with a suspected fracture that is painful to move, you should:
  - a. Immobilize it in the position found
  - b. Return it to the normal anatomical position and then immobilize it
  - c. Have the patient extend the leg
  - d. Avoid immobilizing the injury

- 6. A traction splint is appropriate for:
  - a. A clavicle fracture
  - b. A shoulder dislocation
  - c. A femur fracture
  - d. Any ankle injury
- 7. Before immobilizing any injury, you should always:
  - a. Return the limb to the normal anatomical position
  - b. Control any bleeding
  - c. Push any exposed bones back under the skin
  - d. Elevate the injury

- 8. Which of the following patterns is effective for applying pressure to a shoulder or knee?
  - a. Triangular pattern
  - b. Joint hook pattern
  - c. Extremity relief pattern
  - d. Figure-eight pattern
- 9. When using a rigid splint on a forearm, you should:
  - a. Pad the splint to fit any deformities
  - b. Secure the hand and fingers tightly to the splint
  - c. Tie the splint directly over the injured site
  - d. Ensure it extends from the shoulder to the tips of the fingers

## **Head and Spine Injuries**

### **For Your Review**

Read Chapter 14 of Emergency Care, then complete the following activities.

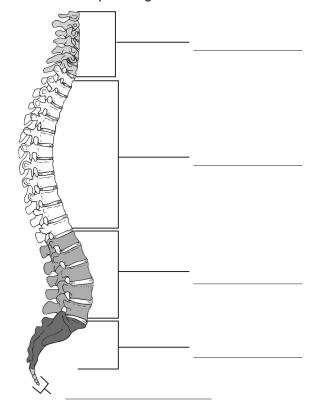
Key Terms
-----------

Cervical collar:	
In-line stabilization:	
Spinal column:	
Spinal cord:	
Vertebrae:	
Do You Know  1. Sequence of Events     Number the following steps in the correct sequence     for immobilizing someone on a long backboard.     (Assume that the patient is lying on his back.)     Position the backboard behind the patient     Secure the thighs to the board     Apply a cervical collar     Ensure the patient is in the correct position         on the board     Immobilize the head to the board         Begin manual in-line stabilization         Check the back for injury         Secure the chest to the board         Secure the legs to the board         Log-roll the patient on his side         Log-roll the patient onto the board         Secure the hips to the board	2. List eight signs and symptoms that indicate some one may have a head and/or spine injury.  i



### Fill in the Blanks

1. The Spinal Regions Label the five spinal regions.



### What Would You Do?

Read the following scenarios and answer the questions below.

### Scenario 1

There is a bar fight in the middle of town. You and your partner arrive and are ushered in by law enforcement personnel. One man is sitting on a stool holding his hand, which is cut and bruised. He has minor cuts on his face and arms. The other man is sitting on a chair, holding his face. Your partner moves towards the man on the stool, and you walk towards the man on the chair. When you look at his face, you see blood coming from his mouth and nose. He also has a black eye. He is having difficulty talking to you as it seems his jaw is broken.

- 1. You should suspect a head and/or spine injury in this situation. T or F
- 2. What is a major concern when there is injury to the mouth or jaw?

- 3. The man has lost two teeth. To control bleeding coming from the gums, you should:
  - a. Have him place a cloth over his mouth
  - b. Have him lean forward and open his mouth
  - c. Give him a rolled piece of gauze to put in the space where the teeth were
  - d. Put the teeth back in the sockets
- 4. If you find the teeth, you should:
  - a. Have the man put them in his pocket
  - b. Put them in a container of milk and keep them with the man
  - c. Discard them
  - d. Put them in a container of alcohol

### Scenario 2

A roofer who was carrying a tool box falls off a ladder to the ground five metres (16 feet) below. He is lying on his back and is not moving. He is conscious. When the tool box came down, a nail fell and is now impaled in the roofer's eye. You also see some small cuts on his face, and there is fluid coming from his ears. His work crew are coming down off the roof to see what is happening.

- 1. What should you do first?
  - a. Immobilize the nail in his eve
  - b. Do a head-tilt/chin-lift and check for normal breathing
  - c. Put him in the recovery position
  - d. Minimize movement of his head and spine
- 2. You have applied manual in-line stabilization and are waiting to obtain more advanced care. The man vomits. What do you do?
  - a. Immediately turn the man's head to one side to drain the vomitus
  - b. Open the man's mouth using a jaw thrust and sweep out the vomitus
  - sweep out the vomitus

    c. Ask one of the crew members to help you log-roll the man to the side and have the crew member roll the upper body while you maintain in-line stabilization

    d. Ask one of the crew members to help you log-roll the man to the side and have the crew member roll the lower body while you roll the upper body

    Why is a closed head injury a life-threatening problem?

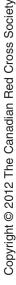
    Emergency Care Workbook 63
- 3. Why is a closed head injury a life-threatening



### **Test Your Knowledge**

- 1. In which of the following cases should you NOT move the head of someone with a spinal injury?
  - a. If there is severe angulation to one side
  - b. If there is resistance when moving the head
  - c. If the patient complains of pain when moving the head
  - d. All of the above
- 2. If someone is bleeding from the scalp and there is a depression in the skull, how would you control the bleeding?
  - a. Apply pressure to the carotid artery
  - b. Apply pressure on the area around the wound
  - c. Apply direct pressure on the wound
  - d. Do not apply any pressure near the wound
- 3. Which of the following situations involving a nosebleed would indicate obtaining more advanced medical care?
  - a. It is caused by high blood pressure
  - b. It is the fourth nosebleed in a one-year period
  - c. It is caused by low blood pressure
  - d. It is the first nosebleed the patient has ever had
- 4. A patient is wearing a hockey helmet with a full face mask. In which of the following cases would you remove the helmet?
  - a. Always remove the helmet right away
  - b. The helmet is putting pressure on the back of the head and is causing a headache
  - c. The helmet interferes with rescue breathing or stabilizing the head in line with the body
  - d. Never remove the helmet

- 5. In which of the following cases would you suspect a head and/or spine injury?
  - a. A conscious woman involved in a motor vehicle collision was not wearing a seat belt
  - b. An unconscious teenager has been pulled out of the water after diving off a cliff near the side of a lake
  - c. A miner's hard hat was cracked after a piece of debris fell on the hat
  - d. All of the above
- 6. A soccer player sustains a possible concussion while out on the field. She says she feels okay now. It is the final game of the championships, and she is the star player. She should:
  - a. Not return to the game
  - b. Go on the field but try not to exert herself too much
  - c. Go back to the game
  - d. Switch positions with the goalie so she won't have to run as much
- 7. A change in which of the following vital signs may indicate a head injury?
  - a. Pupils and level of consciousness
  - b. Pulse and blood pressure
  - c. Breathing rate
  - d. All of the above
- 8. Eye injuries are usually life-threatening emergencies. T or F
- 9. If a neck injury is bleeding severely, you should:
  - a. Apply pressure to the carotid artery
  - b. Apply a pressure bandage, being careful not to constrict the carotid arteries
  - c. Tape a bulky dressing over the wound
  - d. Have the patient lie on his side with the injured side up



## Sopyright © 2012 The Canadian Red Cross Society

## Chest, Abdominal, and Pelvic Injuries

### For Your Review

Read Chapter 15 of *Emergency Care*, then complete the following activities.

### **Key Terms**

Referring to *Emergency Care*, define the following terms:

bdominal aortic aneurysm:
ail chest:
emothorax:
cclusive dressing:
neumothorax:
ternum:
ucking chest wound:
ension pneumothorax:

### Do You Know...

1. Signs and Symptoms

Circle the signs and symptoms most often associated with chest injuries, underline those most often associated with abdominal and/or pelvic injuries, and put a square around those associated with all three.

Nausea and vomiting Thirst Weakness Difficulty breathing (dyspnea) Protruding organs Tenderness in the abdomen Flushed skin Bluish skin **Bruising** 

Pale skin Coughing up blood **Obvious deformity** Pain at the injury site that increases with deep breathing or movement

### What Would You Do?

Read the following scenarios and answer the questions below.

### Scenario 1

You arrive at the scene where a hunter has mistakenly been shot in the chest. He is lying on his back, and there is blood coming through his jacket. He is gasping for air. Upon getting closer, you hear a gurgling sound coming from his rib cage.

- 1. You suspect the bullet has caused a:
  - a. Fractured rib
  - b. Sucking chest wound
  - c. Flail chest
  - d. Kidney perforation
- 2. You expose the chest and see a hole in the man's left side. You do not see any other wounds on the chest or abdomen, nor do you see blood coming from anywhere else. You cover the hole with your gloved hand until you are able to cover the wound with:
  - a. Sterile gauze
  - b. An adhesive bandage
  - c. An occlusive dressing
  - d. A triangular bandage



- 3. Using the covering you chose in the previous guestion, how would you bandage this injury and why?
- 4. If air enters the pleural space, what condition may occur?
  - a. Flail chest
  - b. Hemothorax
  - c. Abdominal aortic aneurysm
  - d. Pneumothorax

### Scenario 2

A teenaged boy has been stabbed in the abdomen. He is conscious, although barely, and is breathing without difficulty. His skin is pale and sweaty, and he is complaining of thirst. You see blood running down his side onto the ground beneath him. As you get close, you see a large wound just above his navel, and there is part of an organ protruding from the wound.

- 1. Which of the following should you do?
  - a. Cover the abdomen
  - b. Administer oxygen
  - c. Remove clothing from around the wound
  - d. All of the above
- 2. When covering the wound, which of the following should you do?
  - a. Apply direct pressure
  - b. Moisten the dressings first
  - c. Reinsert the organs into the abdominal cavity
  - d. Place a layer of plastic wrap on the abdomen first
- 3. The area should be treated as a crime scene. T or F

### **Test Your Knowledge**

- 1. Someone with a pelvic injury should be immobilized on a backboard. T or F
- 2. If someone receives a penetrating trauma about 5 cm (2 in.) below the navel, which organ is most likely to be injured?
  - a. Pancreas
  - b. Gallbladder
  - c. Bladder
  - d. Liver

- 3. A fractured pelvis may lead to the inability to move or feel the legs. What other injury may cause the same condition?
  - a. Injury to the lower spine
  - b. Rupture of the spleen
  - c. Fracture of the femur
  - d. Heart attack
- 4. If you see the abdomen pulsating, you should:
  - a. Count the number of pulses per minute
  - b. Push on the four quadrants of the abdomen to determine the origin of the pulsating
  - c. Treat for shock and internal bleeding
  - d. Roll the patient into the recovery position
- 5. Hemothorax is caused by which of the following entering the pleural space?
  - a. Digestive enzymes
  - b. Blood
  - c. Hematocrit
  - d. Tissue
- 6. When treating someone with a closed abdominal injury, the patient's legs should be:
  - a. Bent with knees pulled towards the chest
  - b. Extended straight
  - c. Raised approximately 15 cm (6 in.)
  - d. Slightly bent with a blanket under the knees
- 7. To treat flail chest, you should:
  - a. Apply bulky dressings to the flail segment
  - b. Tightly bind the patient's arm to the chest
  - c. Have the patient lie on her right side
  - d. Bind the entire chest, ensuring you do not restrict breathing
- 8. If the abdomen is struck with a blunt object, there may be damage to the spleen. This may result in:
  - a. Infection
  - b. Gastroenteritis
  - c. Severe blood loss
  - d. Difficulty breathing (dyspnea)

## **Sudden Illnesses in a Marine Environment**

### **For Your Review**

Read Chapters 16 and 24 of *Emergency Care*, then complete the following activities.

### **Key Terms**

Blood glucose level:
Diabetic emergency:
Epilepsy:
Fainting:
Gastroenteritis:
Glucometer:
Hyperglycemia:
Hypoglycemia:
Insulin:
Kidney stones:
Peptic ulcer:
Peritonitis:
Pharmacology:
Seizure:
Status epilepticus:
Urinary tract infection:



### Do You Know...

 List six situations in which more advanced medical care should be obtained when dealing with a seizure.


2. Find the Errors

Read the following scenario and pick out three errors that this responder has made.

You are called to a scene on the deck of a remote offshore oil rig, where an older woman sits slumped in her chair. The officer tells you that the woman became dizzy and disoriented, and she's now unconscious. Her breathing and pulse are rapid. After questioning her co-workers, you find out that she is diabetic and on insulin. One of the officers says that, when this happened in the past, she gave the woman a glass of juice. You obtain more advanced medical care. You decide not to use any oral glucose because the woman might be hyperglycemic and giving extra sugar might harm her. You conduct a primary survey and then cover her with a light blanket to keep her warm. Even though the woman is unconscious, you pour some water in her mouth as you're concerned she might be dehydrated. You then administer her insulin.

1. What three mistakes did this responder make?

i.	
ii.	
iii.	

### What Would You Do?

Read the following scenarios and answer the questions below.

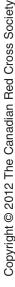
### Scenario 1

A 22-year-old male who works at a loading dock falls to the floor one day and begins to shake uncontrollably. His arms and legs flail about for a short period of time, then he goes flaccid and is lying on the ground unresponsive. You arrive on the scene just as the shaking stops.

- 1. This was most likely:
  - a. A diabetic emergency
  - b. A seizure
  - c. Appendicitis
  - d. Fainting
- 2. What could his co-workers have done prior to your arrival?

- 3. You do a primary survey and determine that his ABCs are all normal. You see no other visible injuries. He is drowsy and disoriented. What stage of the seizure is he in?
  - a. Clonic
  - b. Aura
  - c. Post-ictal
  - d. Tonic
- 4. While taking vital signs, you reach for his wrist to check his radial pulse and feel a bracelet. You see that it is a MedicAlert® medical identification product stating that he has epilepsy. None of his coworkers were aware of this as he is a new employee and kept to himself most of the time. Is there a need to obtain more advanced medical care at this point? Why or why not?

5. With this type of seizure, are there any circumstances in which you would need to obtain more advanced medical care? If so, what are they?



### Scenario 2

On a hot summer day, in the galley on board a tanker ship, a man begins to feel ill. He asks to step out of the galley for a few minutes to catch his breath, which seems more rapid than usual. He sits on the bench on deck with his head in his hands to attempt to stop the dizziness.

- 1. When you arrive on the scene, his breathing is rapid. His skin is pale and moist. During the secondary survey, what questions should you ask him?
- 2. After he answers all your questions, you determine that he has diabetes and that he controls his blood sugar well through diet and exercise. He ate a good breakfast but didn't have a big lunch. He figured it was enough to keep his blood sugar regulated, but he might have miscalculated the fact that he was working in the kitchen for a prolonged period of time and was exerting more energy than usual. You should:
  - a. Give him water to drink
  - b. Give him a sugary substance
  - c. Not allow him to ingest anything
  - d. Get him to take his insulin
- 3. If the man does not improve in five minutes, you should:
  - a. Give him more sugar
  - b. Have him take more insulin
  - c. Obtain more advanced medical care
  - d. Suspect it is not a diabetic emergency

### Test Your Knowledge

- 1. Which of the following would indicate an abdominal problem is more than just a case of gastroenteritis?
  - a. Diarrhea
  - b. Abdominal cramps
  - c. Headache
  - d. Slow pain onset

- 2. Pain and discomfort from conditions such as kidney stones, peptic ulcers, and urinary tract infections most often need:
  - a. Prescribed medication
  - b. Rehydration
  - c. Time to improve
  - d. Surgery
- It is important to diagnose the exact cause of a sudden illness before giving care. T or F
- 4. Which of the following is a device commonly carried by people with diabetes to test their blood sugar?
  - a. Cincinnati scale
  - b. Pulse oximeter
  - c. Glucometer
  - d. There is no such device available to the general public
- 5. Care for fainting should include:
  - a. Waking the person up by putting water on his face
  - b. Loosening restrictive clothing
  - c. Having the person sit up in a chair
  - d. Giving the person warm fluids
- 6. After a banquet, 20 people complain of abdominal cramps and nausea. This indicates the likely problem is:
  - a. Gastroenteritis
  - b. Internal bleeding
  - c. Bowel obstruction
  - d. Spider envenomation



## **Poisoning**

### **For Your Review**

Read Chapter 17 of *Emergency Care*, then complete the following activities.

### **Key Terms**

Absorbed poison:
Depressants:
Designer drug:
Drug:
Hallucinogens:
Ingested poison:
Inhalants:
Inhaled poison:
Injected poison:
Medication:
Narcotics:
Overdose:
Poison:
Poison Control Centre:
Stimulants:
Substance abuse:
Substance misuse:



### Do You Know...

2.

1. Types of Poisons

The following are possible sources of poison. Beside each, write the corresponding letter to indicate if it would cause poisoning by ingestion (A), inhalation (B), injection (C), or absorption (D).

Chlorine bleach		Ticks	
Carbon monoxide		Powdered chemicals	
Alcohol		Spiders	
Chlorine gas		Poison ivy	
Cocaine		Poison sumac	
Snakes		Animal bites	
Heroin			
List five ways to p	revent ι	unintentional poisonin	g.
i			
ii			
iii			

### What Would You Do?

Read the following scenario and answer the questions below.

Your neighbour's wife calls you because her husband is unconscious. She brings you into the house through the inside garage door. You open the door to the sound of the car running, the smell of fuel, and her husband lying on the ground unconscious with no apparent injuries.

- 1. Your first step is to:
  - a. Open the outside garage door and obtain more advanced medical care
  - b. Check his ABCs and begin appropriate treatment
  - c. Turn off the car
  - d. Tell the wife to try to wake him while you gather supplies
- 2. After the air has circulated and it is safe to approach him, you see a half-empty bottle of antifreeze lying near him, and there is a bluish liquid seeping out of his mouth, as well as down the front of his shirt. You should:
  - a. Begin a primary survey
  - b. Give him something to make him vomit
  - c. Contact the local Poison Control Centre
  - d. Both a and c

- 3. You are unable to contact the Poison Control Centre. You should:
  - a. Begin care depending on what you find in the primary survey
  - b. Give him something to make him vomit
  - c. Dilute the poison with water
  - d. All of the above

### **Test Your Knowledge**

- 1. Which of the following is NOT a question to ask regarding a suspected poisoning?
  - a. How much was taken?
  - b. Why was it taken?
  - c. When was it taken?
  - d. What type of poison was taken?
- 2. Which of the following should you call in a suspected poisoning?
  - a. Poison Control Centre
  - b. Nearest hospital emergency department
  - c. Law enforcement personnel
  - d. Local pharmacy
- 3. If someone who has had too much to drink becomes aggressive or threatening towards you, you should:
  - a. Ask anyone around to help you restrain her
  - b. Move away to a safe distance and wait
  - c. Ignore her and continue care
  - d. Try to get the bottle out of her hand to determine what she has been drinking
- 4. Which of the following would differentiate someone who is poisoned from someone experiencing another medical emergency?
  - a. Burns in and around the mouth
  - b. Nausea and vomiting
  - c. Seizures
  - d. Loss of consciousness
- 5. It is important to know exactly what substance the person ingested before providing care. T or F
- 6. Which of the following is a widely misused and abused depressant?
  - a. Nicotine
  - b. Caffeine
  - c. Alcohol
  - d. Cocaine



- 7. For all snakebites, it is important to:
  - a. Keep the affected area below heart level if possible
  - b. Ice the area
  - c. Drain the venom
  - d. Wrap the limb tightly
- 8. A very important step in determining what a patient was poisoned by is:
  - a. Taking the initial set of vital signs
  - b. Conducting the scene survey
  - c. Conducting the primary survey
  - b. Monitoring vital signs

- 9. Which of the following are you likely to find if someone has overdosed on stimulants?
  - a. Slurred speech
  - b. Sudden mood changes
  - c. Hallucinations
  - d. Sweating and chills



## **Heat- and Cold-Related Emergencies**

### **For Your Review**

Read Chapter 18 of Emergency Care, then complete the following activities.

### **Key Terms**

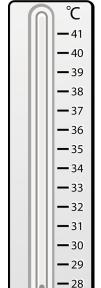
Referring to *Emergency Care*, define the following terms:

Frostbite:	
Heat cramps:	
Heat exhaustion:	
Heat stroke:	
Hypothermia:	

### Fill in the Blanks

1. Fill in the following conditions beside the appropriate body temperature on the thermometer below.

Normal body temperature Heat cramps Heat exhaustion Heat stroke Mild hypothermia Moderate hypothermia Severe hypothermia



2. Signs and Symptoms Fill in the signs and symptoms of each of the following emergencies.

Heat Stroke	Heat Exhaustion	Heat Cramps

3. List five groups of people who are at risk for heator cold-related illness.

ı.	 	 	
ii.			

- iii. \_\_\_\_\_
- iv. \_\_\_\_\_
- V.

## Copyright © 2012 The Canadian Red Cross Society

### What Would You Do?

Read the following scenarios and answer the guestions below.

### Scenario 1

A landscaper is out working on a yard on a hot summer day. He begins to get a headache, which he passes off as a lack of sleep. He keeps working as he has to get this job done in two days. After another half-hour, he feels weak and dizzy and needs to sit down. While he is sitting, his stomach begins to turn. He wipes his forehead, which is sweaty and cool to the touch.

- 1. The landscaper is most likely suffering from:
  - a. Heat cramps
  - b. Heat exhaustion
  - c. Heat stroke
  - d. Heart attack
- 2. What would you do for this man?
- 3. Unfortunately, no one calls for help for him, and after a minute of sitting in the shade and eating a sandwich, he goes back to work. After an hour or so, he feels his heart racing and feels ill again. His skin feels as if it is on fire, and he has stopped sweating. The landscaper is most likely suffering from:
  - a. Heat cramps
  - b. Heat exhaustion
  - c. Heat stroke
  - d. Food poisoning
- 4. How could he have prevented progressing into the latter stage of a heat emergency?

### Scenario 2

A five-year-old boy is out in his yard, building a snow fort with his friend from down the street. His mother has bundled him up as well as possible and is watching him from the front window. The two children are out playing for hours, digging snow, sledding, and running around. It's time for dinner, and the mother calls the children into the house.

- 1. When her son comes into the house, he tells her his tummy and his head don't feel very good. She checks his forehead with the back of her hand and notes that his skin is cool, pale, and moist. The boy is most likely suffering from:
  - a. Frostbite
  - b. Mild hypothermia
  - c. Heat exhaustion
  - d. A cold
- 2. The boy's friend, who is staying over for dinner, is shivering when she comes into the house. She takes off her thin jacket and hangs it on the coat rack. Her lips have a slight blue tinge to them, and her skin is pale. She is most likely suffering from:
  - a. Frostbite
  - b. Poisoning
  - c. Moderate hypothermia
  - d. Mild hypothermia
- 3. What should the mother do for both of these children?
- 4. When caring for her son's friend, she notes that the girl's fingers are very cold and yellowish. When she holds the child's hand in her own, the girl says she can't feel it very well. What should the mother do?
  - a. Soak the hand in warm water until the fingers turn red
  - b. Rub the area until it warms up
  - c. Bandage the cold fingers until they are warm
  - d. Soak the hand in hot water until the fingers turn red
- 5. When bandaging the fingers, gauze should be placed between the fingers. T or F

### **Test Your Knowledge**

- 1. Which is NOT one of the general care steps for a heat-related illness?
  - a. Cool the body
  - b. Minimize shock
  - c. Obtain advanced medical care
  - d. Give fluids
- 2. If someone is suffering from hypothermia, his pulse is most likely:
  - a. Weak and rapid
  - b. Slow and irregular
  - c. Normal
  - d. Rapid and irregular
- 3. If using ice to cool someone suffering from heat stroke, in which of the following places would you NOT need to put ice packs?
  - a. Around the ankles
  - b. In the armpits
  - c. On the neck
  - d. On the abdomen

- 4. If you are doing a primary survey on an unconscious person possibly suffering from hypothermia, for how long should you check the pulse?
  - a. Up to 10 seconds
  - b. Up to 30 seconds
  - c. Up to 45 seconds
  - d. Until you find a pulse
- 5. When warming someone with hypothermia, you should do so:
  - a. Aggressively
  - b. Quickly
  - c. Gradually
  - d. Only after he has stopped shivering
- 6. Refusing to drink water, changing level of consciousness, and vomiting are all signs that:
  - a. The patient has heat exhaustion
  - The patient's condition is worsening and advanced medical care is needed
  - c. The patient has been poisoned
  - d. The patient is progressing from mild to moderate hypothermia



## **Special Populations and Crisis Intervention**

### **For Your Review**

Read Chapter 19 of *Emergency Care*, then complete the following activities.

### **Key Terms**

Active listening:
Alzheimer's disease:
Assault:
Behavioural disorder:
Child abuse:
Developmental disability:
Elder abuse:
Emotional crisis:
Hearing impairment:
Mental disability:
Nonverbal communication:
Physical assault:
Physical disability:
Sexual assault:
Sudden infant death syndrome (SIDS):
Suicide:
Visual impairment:



### Do You Know...

1	What	are	the	five	basic	guidelines	to	follow	when
	assess	ing	a ch	ild?					

i.	
ii.	
iii.	
iv.	
. v.	
V.	

### 2. Matching

Draw a line to match each stage of grief, on the left, with the correct description, on the right.

### Stage of Grief Description

Stage of Grief	Description		
Bargaining	Refusing to accept the fact that		
Anxiety	the situation has occurred		
Acceptance	An unspoken promise of something in exchange for returning to		
Denial/disbelief	the pre-existing condition or an		
Guilt/depression	extension of life		
•	Feelings of worry, uncertainty,		
Anger	and fear		

Pain and discomfort are eased

Expressing verbal or physical

aggression

Placing the blame on oneself

Sign language

## 3. Nonverbal Communication Circle the items that are considered nonverbal communication.

Moving down to Placing your hands on someone's eye level your hips

Asking open-ended Repeating what a patient questions has said

Nodding Smiling

### Fill in the Blanks

1. Fill in the table with the corresponding age range and specific things to consider when assessing that age group.

Age Group	Age Range (years)	Things to Consider
Baby		
Toddler		
Preschooler		
School-aged		
Adolescent		



Body posture

Copyright © 2012 The Canadian Red Cross Society

2. Differences Between Age Groups In the table below, describe differences in the systems listed here in comparison with a normal, middle-aged, healthy adult.

Differences in Children	Body System	Differences in Older Adults
	Musculoskeletal	
	Integumentary	
	Respiratory	
	Nervous	

### What Would You Do?

Read the following scenarios and answer the questions below.

### Scenario 1

You arrive at the local shopping mall to attend to a 78year-old man who tripped and fell in the food court. As you approach, you see that he is conscious and has bruises on his arms. He is lying on the floor holding his arms against his chest and struggling to breathe. He looks up at you when you identify yourself but does not respond verbally. When you ask him a question, he just shrugs and looks puzzled.

1. How will you communicate with the man?

- 2. You expose his chest and see bruising on the right side, at the nipple line. You do not see any other visible signs of injury. You should suspect:
  - a. A broken pelvis
  - b. Congestive heart failure
  - c. A broken rib
  - d. A ruptured kidney
- 3. You take a set of vital signs and get the following: Level of consciousness: alert

Breathing: 24, regular, and shallow

Pulse: 88, regular, and full Skin: flush, warm, moist Blood pressure: 138/86

Pupils: equal, round, and reactive

Which of these vital signs would be normal for someone of this age?

4. List three other complications that may have arisen from his fall due to his age.

i.		
ii.		
iii		

### Scenario 2

A man is standing at a bus stop, waiting to go to work, when a woman approaches, talking to herself in what seems like an animated conversation. Her hair is messy, she is wearing only one shoe, and her sweater, covered in stains, is only half on. He sees a wild look in her eyes. Waving her hands in the air, she tries to engage him in the conversation. When he looks away, she starts screaming and shaking her fist at him in an agitated way. He walks a little bit away from her, takes out his cellphone, and calls for help.

- 1. If you were to arrive at this scene, what would be your main concern?
  - a. Treating any injuries
  - b. Your safety
  - c. Treating for shock
  - d. Assessing vital signs



Copyright © 2012 The Canadian Red Cross Society

- 2. When caring for this woman, it is important to attempt to find out whether the nature of the emergency is behavioural or:
  - a. Psychiatric
  - b. Medically induced
  - c. Stress-induced
  - d. Caused by an underlying injury or illness
- 3. What conditions may lead to an altered mental status?

### Scenario 3

You arrive at the scene of a sexual assault, where you find a 24-year-old woman sobbing and holding her knees to her chest. Her clothes are torn, and she has minor visible scratches on her arms. Her boyfriend has also arrived and is talking to the law enforcement officer.

- 1. You should treat the area as a crime scene. T of F
- 2. Which of the following should you do?
  - a. Have the woman wash herself so you can see if there are any wounds that need care
  - b. Remove the woman's clothing to check for other iniuries
  - c. Cover the woman and keep bystanders away
  - d. Ask the woman about the specifics of the assault
- 3. The woman's boyfriend is finished with the law enforcement officer. He should:
  - a. Remain with the woman to provide emotional support
  - b. Leave the area so she can have privacy
  - c. Help her to go change her clothes and wash her face so she will feel better
  - d. Look around for clues as to what happened

### **Test Your Knowledge**

- 1. Which of the following special problems are more common in children than in adults?
  - a. High fever
  - b. Breathing emergencies
  - c. Injury
  - d. All of the above

- 2. Which of the following is NOT a type of elder abuse?
  - a. Financial
  - b. Substance
  - c. Physical
  - d. Neglect
- 3. If you suspect a child has epiglottitis, you should:
  - a. Put the child in a cool bath
  - b. Examine the throat for discoloration
  - c. Avoid examining the throat
  - d. Take spinal precautions
- 4. Which of the following is NOT a common fear for children?
  - a. Animals
  - b. The unknown
  - c. Strangers
  - d. Illness and injury
- 5. What is difficult to determine when caring for an injured patient with a physical disability?
  - a. The extent of any neurological damage
  - b. Which problems are new and which are preexisting
  - c. Whether to treat for shock
  - d. All of the above
- 6. Which of the following is important to do when caring for someone with a visual impairment?
  - a. Stand directly in front of the patient so she can see your shadow
  - b. Stay very guiet so the patient can hear what else is going on around her
  - c. Speak loudly and enunciate every word so the patient can hear you properly
  - d. Explain everything you are doing, to help alleviate anxiety
- 7. Which of the following is NOT a cause of behavioural or psychiatric disorders?
  - a. Organic
  - b. Endocrine
  - c. Situational
  - d. Psychiatric
- 8. Which of the following is true regarding terminal illness?
  - a. It can happen to anyone at any age
  - b. It is curable with expensive medication and specialized treatment
  - c. It is often a very emotionally charged situation
  - d. Both a and c



- 9. What constitutes a high fever in children, and what is the initial care to give?
  - a. 39°C (102°F); gently cool the child
  - b. 40°C (104°F); treat the child for shock
  - c. 39°C (102°F); give the child ASA
  - d. 41°C (106°F); put the child in an ice bath
- 10. How do a child's normal pulse and respiratory rate compare with those of an adult?
  - a. The pulse is slower, and the respiratory rate is faster
  - b. Both the pulse and the respiratory rate are faster
  - c. The pulse is faster, and the respiratory rate is slower
  - d. Both the pulse and the respiratory rate are slower
- 11. Which of the following is an open-ended question?
  - a. Are you feeling okay?
  - b. What problems are you having?
  - c. Where are you feeling pain?
  - d. Is there someone you want me to contact?
- 12. Which of the following is NOT a behaviour involved in active listening?
  - a. Avoiding criticism or rejection of the patient's statements
  - b. Using open-ended questions
  - c. Repeating back what the patient has said, in your own words
  - d. Saying "I understand" at the end of every sentence someone says

- 13. Crisis management may be needed in which of the following situations?
  - a. When a responder is not able to save a baby from drowning
  - b. When a responder has responded to a plane crash
  - c. When a responder's partner sustains a lifethreatening injury while working at a scene
  - d. All of the above
- 14. When dealing with a scene involving a physical assault, what is your first concern?
  - a. The patient's physical injuries
  - b. Your own safety
  - c. Documenting everything you see for police reports
  - d. The emotional state of the patient and any bystanders
- 15. Which of the following could be considered a common motivation for suicide?
  - a. A bad mark on a school test
  - b. A failed relationship
  - c. A broken ankle
  - d. All of the above



## **Childbirth**

### **For Your Review**

Read Chapter 20 of *Emergency Care*, then complete the following activities.

### **Key Terms**

Abruptio placentae:
Amniotic sac:
Breech birth:
Contraction:
Crowning:
Ectopic pregnancy:
Labour:
Miscarriage:
Placenta:
Placenta previa:
Postpartum bleeding:
Prolapsed cord:
Third trimester bleeding:
Umbilical cord:
Uterine rupture:



## Sopyright © 2012 The Canadian Red Cross Soci

### Do You Know...

Childbirth Positions
 Draw side-view diagrams or describe the positions for a woman in the following three situations.

Normal delivery

Prolapsed cord

Third-trimester bleeding

2. What are the four stages of labour?

i.	
ii.	
iii.	
iv.	

3. Why is a prolapsed cord dangerous?

4. List the complications that could occur during pregnancy. Why are these dangerous to the pregnant woman?

### What Would You Do?

Read the following scenario and answer the questions below.

On a snowy January day, you are called to the fourth floor of your workplace, where a colleague, who is due to go on maternity leave in a week, is having abdominal cramps. She has had them all day, but they seem to be getting worse in the last half-hour, and they keep coming and going. She is sitting in her chair holding her stomach.

- 1. Which of the following questions may you want to ask her?
  - a. Do you think you are going into labour?
  - b. Is this your first pregnancy?
  - c. What are the cramps like?
  - d. Both b and c
- 2. After a few minutes, a gush of clear fluid soaks her pants. This would indicate:
  - a. The placenta is being expelled
  - b. The woman has had a miscarriage
  - c. The amniotic sac has ruptured
  - d. The baby is crowning
- 3. She tells you that the pain lasts a couple of minutes and then goes away for a couple of minutes. Checking your watch, you notice that the pains are actually lasting approximately 70 seconds and are approximately 2 minutes apart. One of your coworkers has obtained advanced medical care, but the snowy roads mean the responders may be delayed. You should:
  - a. Drive the woman to the hospital yourself
  - b. Have the woman lie down
  - c. Pack the vagina with sterile dressings
  - d. Tell her to hold in the baby
- 4. After ensuring the woman has privacy and putting clean blankets under and over her, you apply a non-rebreather mask with high-flow oxygen and put on all appropriate personal protective equipment. You now see that the baby is crowning. The woman has an urge to push and feels as if she needs to have a bowel movement. After the baby is delivered, which of the stages of labour has just ended?
  - a. First
  - b. Second
  - c. Third
  - d. Fourth



- 5. What happens during the next stage of labour?6. Which of the following do you need to assist with the delivery of a baby?
  - a. Clamps or cloth for the umbilical cord; forceps; bag-valve-mask
  - b. APGAR scale; bulb syringe; nasal cannula
  - c. APGAR scale; forceps; clean towels
  - d. Clamps or cloth for the umbilical cord; bulb syringe; clean towels
  - 7. If you see the umbilical cord wrapped around the baby's neck, you should:
    - a. Gently move the cord over the head
    - b. Pull the baby out quickly
    - c. Push the baby back in and then unwrap the cord
    - d. Increase oxygen flow to the mother
  - 8. If a newborn does not begin to cry on its own, you should:
    - a. Begin chest thrusts and back blows
    - b. Flick the soles of the baby's feet with your fingers
    - c. Suction the mouth with a portable suction device
    - d. Begin CPR
  - 9. To control vaginal bleeding after the delivery of the baby, you can:
    - a. Pack the vagina with sterile dressings and elevate the woman's legs
    - b. Massage the abdomen and have the mother assume a semi-sitting position
    - c. Massage the abdomen and encourage the mother to nurse the baby
    - d. Have the mother assume a recovery position
  - 10. The placenta will come out of the vaginal opening:
    - a. Within 20 minutes after the delivery of the baby
    - b. Just before the baby is delivered
    - c. Approximately one hour after the delivery of the baby
    - d. At the end of the fourth stage of labour

### Test Your Knowledge

baby?

Circle the best answer to each of the following questions.

1. How does slow, deep breathing through the mouth help a woman in labour?

6. What are the two priorities of care for a newborn

- a. Aids in muscle relaxation
- b. Distracts her
- c. Provides adequate oxygen
- d. All of the above
- 2. How many stages of labour are there?
  - a. 1
  - b. 2
  - c. 3
  - d. 4
- 3. When you assess a newborn, you find a pulse of 90. You should:
  - a. Begin CPR
  - b. Begin artificial ventilations
  - c. Take a blood pressure
  - d. Treat for shock
- 4. If you see a loop of umbilical cord coming out of the vaginal opening, this is called:
  - a. Prolapsed cord
  - b. Breech birth
  - c. Placenta previa
  - d. Limb presentation
- 5. During which of the following childbirth complications would you place your fingers in a "V" position around the baby's mouth and nose?
  - a. Prolapsed cord
  - b. Breech birth
  - c. Placenta previa
  - d. Ectopic pregnancy

## Sopyright © 2012 The Canadian Red Cross Society

## Reaching and Moving People in a Marine Environment

### **For Your Review**

Read Chapters 21 and 24 of *Emergency Care*, then complete the following activities.

### **Key Terms**

eferring to <i>Emergency Care</i> , define the following terms:	
Body mechanics:	
Chocking:	
Drowning:	
Lifejacket:	
Personal flotation device (PFD):	
Radio medical advice:	
Ship-to-helicopter transfer:	
Ship-to-ship transfer:	
o You Know	3. What are the five points to consider before deciding
1. What are the five basic principles of body mechan-	if you can move someone quickly and safely?
ics used to reduce the risk of injury?	i
i	ii

### D

ii. \_\_\_\_\_

iv. \_\_\_\_\_

2. What are the three general situations in which you may need to move someone before providing care?

i. \_\_\_\_\_

iii. \_\_\_\_\_\_

### What Would *You* Do?

Read the following scenario and answer the questions below.

You arrive at a marina where you see a young girl (approximately 10 years old) about 10 metres (33 feet) out in the water, frantically trying to keep her head above water. There is a small building nearby, where all the boat equipment is kept.

1. What type of equipment should you obtain?



Copyright © 2012 The Canadian Red Cross Society

- 2. What should you keep in mind when you attempt to get the device to the girl?
- 3. The girl loses consciousness just as you are pulling her towards the dock. You are able to reach out and grab her. What should you keep in mind when attempting to reach her?
- 4. You pull her out of the water. What should your next step be?
  - a. Begin CPR
  - b. Begin rescue breathing
  - c. Check the ABCs
  - d. Treat for shock
- 5. You find that the girl is not breathing but has a pulse. You should:
  - a. Begin CPR
  - b. Give her one ventilation every 3-5 seconds
  - c. Give her one ventilation every 5–6 seconds
  - d. Put her in the recovery position

### **Test Your Knowledge**

- 1. As a responder, why is it important to beware of an airbag that did not inflate during a motor vehicle collision?
  - a. It might indicate a head or spine injury
  - b. It might indicate the vehicle is poorly made
  - c. The airbags may still be charged and could inflate at any time
  - d. None of the above
- 2. If someone has fallen through the ice, you should:
  - a. Grab the person's hands and pull him out of the water
  - b. Use a reaching assist for the person to grab onto
  - c. Throw something for the person to grab onto
  - d. Either b or c

- 3. Someone is unconscious and has a suspected head and/or spine injury. You need to move him away from a fire. Which of the following moves should you use?
  - a. Clothes drag
  - b. Extremity lift
  - c. Pack-strap carry
  - d. Any of the above
- 4. In which of the following situations would you move someone before providing care?
  - a. A person has fainted in a narrow hallway and people are unable to get by
  - b. A person is having a seizure on deck and a large group of crew members is gathered around
  - A person is sitting at the steering wheel of a small boat in a slip at the local small craft marina, not breathing
  - d. A person is sitting on a busy pier complaining of breathing difficulties and chest pain
- 5. Which of the following should be done to help stabilize a vehicle from moving while care is being given?
  - a. Chock the wheels
  - b. Put the vehicle in "park"
  - c. Have bystanders stand in front and back of the vehicle and hold it
  - d. Both a and b
- 6. In which of the following cases would you assume a vehicle is unstable?
  - a. It is overturned
  - b. It is on a slippery surface
  - c. It is on a hill
  - d. Always assume it is unstable until it is made to be stable
- 7. If you are required to break a vehicle window to gain access to an injured person, you should first:
  - a. Have the person move to another spot in the vehicle
  - b. Protect the injured person and responders as much as possible
  - c. Have someone squeeze into the vehicle and maintain manual in-line stabilization
  - d. All of the above
- 8. There are many commercial devices on the market to assist in moving an ill or injured person. T or F

Copyright © 2012 The Canadian Red Cross Society

- 9. There are two people at the marina whom you are not able to gain access to due to a nearby downed electrical wire. One person is conscious, the other is unconscious. You could:
  - a. Explain to the conscious person how to begin care for the unconscious person
  - b. Have someone move the wire so you can gain access to the people
  - c. Run and jump into the area beyond the downed wire
  - d. Have the conscious person pull the unconscious person out of the area near the downed wire to where you are standing



## **Multiple Casualty Incidents**

### **For Your Review**

Read Chapter 22 of Emergency Care, then complete the following activities.

Key	<b>Terms</b>

Referring to *Emergency Care*, define the following terms:

Incident command system (ICS):	
Multiple casualty incident (MCI):	
START system:	
Triage:	

### Fill in the Blanks

### 1. Triage Exercise

You are dispatched to a reported collapse of a building, possibly due to an explosion. As you arrive, you see several people lying about. The incident commander tells you to perform triage and follow up with a report.

You survey the scene and begin triage of the 19 patients listed below. Determine their triage category. What is the reason for your decision?

Patient	Injury	Information	Triage Category	Reason for Selection
1	Sucking chest wound	Respirations: over 30 Pulse (radial): absent LOC: alert and oriented	Immediate Delayed Minor Dead/non-salvageable	
2	Five-month-old baby	Respirations: over 30 Pulse (brachial): present LOC: unresponsive	Immediate Delayed Minor Dead/non-salvageable	
3	No apparent injuries	Respirations: under 30 Pulse (radial): present LOC: alert and oriented	Immediate Delayed Minor Dead/non-salvageable	
4	Impaled metal rod in left eye	Respirations: under 30 Pulse (radial): present LOC: alert and oriented	Immediate Delayed Minor Dead/non-salvageable	



Patient	Injury	Information	Triage Category	Reason for Selection
17	Minor cuts and scrapes; injured ankle	Respirations: under 30 Pulse (radial): present LOC: alert and oriented	Immediate Delayed Minor Dead/non-salvageable	
18	Unable to move; no verbal response	Respirations: under 30 Pulse (radial): present LOC: awake but stares into space	Immediate Delayed Minor Dead/non-salvageable	
19	Pregnant female (8 months); abdominal pressure; urge to push; injured leg	Respirations: under 30 Pulse (radial): present LOC: alert and oriented	Immediate Delayed Minor Dead/non-salvageable	

### What Would You Do?

Read the following scenario and answer the questions below.

A responder arrives at the scene of a train derailment near the Alberta/British Columbia border. She is put in charge of triaging one of the cars, which has hopped the track and gone front first into the mountainside. She is given the go-ahead to enter the car as it has been stabilized.

- 1. According to the START system, upon entering the car, what is the first thing she should do?
- 2. She begins triaging. The first patient she assesses receives a black tag. What conditions may she have found to warrant a black tag?
- 3. She encounters a 43-year-old gentleman who is anxious and looks pale. He has a respiration rate of 24, his radial pulse is present, and he is alert and oriented. What colour tag should he receive?
  - a. Black/grev
  - b. Red
  - c. Green
  - d. Yellow

- 4. She has finished triaging the 14 patients in the car and has reported to the incident commander. She goes back to the car to begin treatment while waiting for additional resources. One of the patients on the car who had a green tag is now unconscious. What should she do?
  - a. Begin treating the other green-tagged patients
  - b. Change the now unconscious patient's tag to black and move on
  - c. Reassess the newly unconscious patient and retag appropriately
  - d. Begin treating the unconscious patient immediately

### **Test Your Knowledge**

- 1. Which of the following is NOT checked in the START process?
  - a. Circulation
  - b. Blood pressure
  - c. Level of consciousness
  - d. Breathing
- 2. In which of the following situations would triage be appropriate?
  - a. A single responder arrives at the scene of a fivecar pileup
  - b. A single responder arrives at the scene where a patient has fallen down a flight of stairs and sustained multiple injuries
  - c. Four responders arrive at the scene of a motor vehicle collision involving a pedestrian and three patients in the car
  - d. All of the above



- 3. When checking circulation using the START system, which of the following do you check?
  - a. Femoral pulse
  - b. Carotid pulse
  - c. Brachial pulse
  - d. Radial pulse
- 4. Which of the following is NOT an advantage of the incident command system?
  - a. Divided into large groups of people in each unit who can all work together
  - b. Uses terms commonly understood by all parties involved
  - c. Includes one commander who has the authority to get things done
  - d. Provides one unified command structure
- 5. Once a trained responder assumes the position of incident commander, when can that role be turned over?
  - a. When law enforcement personnel take over
  - b. After the last patient is triaged
  - c. When a responder with more MCI experience takes over
  - d. Whenever she chooses to do so

- 6. After checking for breathing, which you find to be normal, you cannot find a radial pulse. You should:
  - a. Look for the carotid pulse
  - b. Check the level of consciousness
  - c. Colour-code the patient black or grey
  - d. Colour-code the patient red
- 7. The first thing to do in a triage system when using the START system is:
  - a. Locate all the patients
  - b. Clear the area of all patients with only minor problems
  - c. Clear away all debris that could become a hazard
  - d. Care for anyone who has a life-threatening condition