

### S.A.L.T. MISSION STATEMENT

S.A.L.T.'s primary goal is to understand, practice and share all life skills and arts of the ancient world. This is accomplished by regular Skills Meetings and informing the public through various Events.



www.saltskills.com

# saltskills@omail.com

Charlie Tadano, President

Tom Wax, Vice President Laura Robins, Newsletter Editor / Webmaster

Jennifer Ahumada, Secretary

Tamara Tadano, Treasurer

Donna Moses, Events / Bead Chairperson

Volume 14, Issue 11

S.A.L.T. e-NEWSLETTER

NOVEMBER 2023

# S.A.L.T. CALENDAR

NEXT S.A.L.T. SKILLS MEETING

SATURDAY, NOVEMBER 18th 5<sup>th</sup> ANNUAL PORTAL FEST

at SEDAV VAAKI MUSEUM

S.A.L.T. FLINT KNAPPERS & DRUMMING CIRCLE meet at 9 am

# S.A.L.T. DISPLAYS & DEMOS

10 am – 3 pm

S.A.L.T. QUARTERLY BOARD MEETING FOLLOWS (Please bring a dish to share for the potluck Brunch!)

**UPCOMING MEETINGS & EVENTS** Saturday, December 16th SKILLS MEETING at SVM **ANNUAL HOLIDAY PARTY!** 

S.A.L.T. SKILL # 24 - DECORATION - Carve a wooden ornament with Gary December 17th – 20th S.A.L.T. WINTER CAMPOUT

on the old Winter Count Abril property in Maricopa, details to follow.. Saturday, January 20th SKILLS MEETING at SVM

A.L.T. ANNUAL MEMBERSIP MEETING S.A.L.T. SKILLS #1, 2, & 3 Blade, Cordage & Fire & Flintknapping

**REMEMBER TO WEAR YOUR S.A.L.T. SHIRTS** TO ALL MEETINGS AND EVENTS!

All Members make sure Tamara has your name on the membership list for free entry into SVM!

"Unless there is CONTEXT, it's all arts and crafts." Steve Watts





O'ODHAM ARTISANS MUSIC | DANCE | STORYTELLING | BOOK SIGNING KIDS CRAFTS | GALLERY CHAT | FOOD TRUCK



MORE INFORMATION:

. . . . . .

CULTURALCOALITION.COM/PORTALFEST

TCC RAZA DEVELOPMENT

az

HUMANITIES

# S'EDAV VA'AKI MUSEUM

in English it is "Central Platform Mound."



S'EDAV VA'AKI Museum (Pueblo Grande Museum) is an archaeological site once inhabited by the Hohokam culture, just east of downtown Phoenix, next to Sky Harbor International Airport. It's a National Historic Landmark and Phoenix Point of Pride accessible by the Sky Train and the Light Rail. Part of the City of Phoenix Parks and Recreation Department since 1929, it's the largest preserved archaeological site in Phoenix.

4619 E. Washington St, Phoenix, AZ 85034 (602) 495-0901





Starting on the new Mural at SVM!








### LOOK FOR OUR S.A.L.T. POSTER IN THE MUSEUM LOBBY!





### DON'T MISS THE NOVEMBER 2023 S.A.L.T. SKILLS DISPLAYS & DEMOS! Saturday, November 18<sup>th</sup>

### 10 am - 3 pm

S.A.L.T. FLINT KNAPPERS and the S.A.L.T. DRUMMING CIRCLE will meet at 9 am

# S.A.L.T. SKILLS DISPLAYS & DEMOS

### for **PORTAL FEST** 10 am – 3 pm s.a.l.t. quarterly board meeting follows

### (Don't forget a dish to share for the potluck brunch!)

All S.A.L.T. Members are invited to bring their examples of Skills completed or that are works in progress to display and talk about.
























SKILL	Apprentice Level I	Apprentice Level II	Apprentice Level III
1. Cutting Tool	Make a flake and Discoidal Blade	Make flakes from three different rocks and refine the tools	Demonstrate a use or project with the tool
2. Cordage	Make a uniform 3 foot length of cordage	Process three different fibers and make cordage	Demonstrate a use or project with the cordage
3. Friction Fire	Demonstrate one method of primitive fire starting	Forage for materials, construct hand drill or bow drill and make fire	Make a complete Fire Kit to use and display

### SKILL #1 CUTTING TOOL: Level I

Make a flake and discoidal blade.



SKILL #2 CORDAGE: Level I Make a uniform 3 foot length of cordage.



### SKILL #3 FRICTION FIRE: Level I Demonstrate one method of primitive fire starting.



(Beads will be given out to new members when Level I of all three of the above Membership Requirement Skills are completed and dues are paid.)

Remember to bring your own primitive tools and materials to the Monthly Skill Meetings, if you have them. Materials for the Membership Requirement Skills are provided at each meeting for guests and new members.

Also, you are responsible to sign in at meetings and events to be included in the newsletters, etc. and note on the sign-in sheet each level of each skill you complete to be awarded your beads. You need to make a Personal Bead to receive the leather thong for your Skill Beads. Thanks!

# OCTOBER 2023 S.A.L.T. SKILLS MEETING HIGHLIGHTS

### Saturday, October 21, 2023

**Board Members in attendance:** Charlie Tadano, Tom Wax, Laura Robins, Bob Sizemore, Ron & Donna Moses, Jennifer Ahumada, Peter Huegel, and Gary Alves

**Members in attendance:** Arturo Ramirez, Bill Waner, Luis & Noah Ahumada, Carol Schroeter, Jodee & Bingham Hortin, Slyvia Lee, Linda Jolle, Susan Jeffay, Joe Hodges, Marilyn Nolan

### S.A.L.T. FLINT KNAPPERS MEET BEFORE OUR SKILLS CLASS at 9:00 am

SKILL	Apprentice Level	Apprentice	Apprentice Level		
		Level II			
5. Flint Knapping	Demonstrate Core Reduction by Percussion	Use Percussion to produce Bi face Preform	Make primitive tools such as Southwestern Points		



Gary, Bob, Luis, Jennifer, and Carol



S.A.L.T. DRUMMING CIRCLE







Charlie, Joe, and Donna

### S.A.L.T. SKILLS DISPLAYS & DEMOS for INTERNATIONAL ARCHAEOLOGY DAY











Tom Wax







Bill Warner



Bill Warner and Arturo Ramirez







Jennifer Ahumada





Ron Moses







Charlie Tadano







Marilyn Nolan and Linda Jolle

ALWAYS A DELICIOUS POTLUCK BRUNCH!



Thank you to everyone who brought food!

# S.A.L.T. MEMBERS PROJECT / INFO GALLERY

THE BOW DRILL SOCKET by Tom Wax



The Bow-Drill has four parts, (1) The socket, (2) The Bow and cord, (3) Spindle and (4) hearth or fireboard. Here I will only be discussing the Bow-Socket. There are many things you can use for a Bow-Drill Socket in a survival situation that you may come across in the wilderness.



In this first photo you can see all the different things you can use for a Bow-Drill Socket. The bottom of a plastic bottle is usable, and some have a made in dimple for the socket. However, use a bandana or cloth on the outside of the socket because the plastic bottle end can get hot in the hand. A seashell works great with the spindle up inside the Seashell. An aluminum can that is crushed and then a dimple put in the bottom of the can makes a good socket. Use a pointed rock to peck in the dimple.



This is a stone socket. Stone sockets are my favorite material for a bow-drill socket. As in ancient times, you find a pointed stone that is harder than the stone for the socket and peck out a dimple.



Next is wood. If you use wood, it needs to be hardwood for it to last. Soft wood will not last for a long period of time, but will get the job done. I like using Ironwood or Oak for a wood bow-drill socket. The back leg knee bone of a deer, elk, cow, etc. makes a good socket. It already has a dimple made into the bone. I have come across a few on the trail and in the wilderness.



This is one I found when I was hiking on the Arizona Trail. It is an elk bone. Antler can also make a good socket, but you have to put a dimple in it. Things found in the wilderness are only limited to your imagination to use for a bow-drill socket or other things.

### THE NAME, MOCCASIN by Peter Huegel

So where did the word come from?

It has been suggested that the word "moccasin" possibly had its roots in Scotland. The word comes from the Native American mockasin and it was once recorded that Native Americans may have got it from early Scottish settlers speaking in Gaelic and referring to their shoes as "mo chasan" (my footwear).



"Knowledge is not complete until it is passed on." Steve Watts

6

# S.A.L.T. MEMBERS OUT AND ABOUT

### ANTELOPE CANYON with Ron & Donna Moses

A beautiful October morning hike through Secret Antelope Canyon with Donna, Mireille, and Gary #wanderingwithmoses










Gary & Mireille Donna, my favorite tour coordinator takes a break in Secret Antelope Slot Canyon





What an incredible place!

Earth Knack Courses, Classes, and Programs

Independent Living Skills ... More Important Now Than Ever Hands-On, In-Person Instruction ... More Important Now Than Ever Lighthearted Positive Teachings ... More Important Now Than Ever Top Quality Instruction ... Our Specialty Since 1990!



Robin Blankenship, Founder, Owner and Instructor of Earth Knack School Author: How To Play In The Woods (Gibbs Smith, Publisher 2016)

Earth Knack: Stone Age Skills for the 21st Century (Peregrine Books - Gibbs Smith 1996)

P.O.#508 Crestone Colorado 81131 719 256 4909 earthknackschool@gmail.com

http://www.earthknack.com/



#### Visit the Primitive Lifeways Store!

The Primitive Lifeways store is up and running. This month we are featuring new merchandise including beautifully crafted prehistoric replica pottery and jewelry. We are still selling stickers for less than a cup of coffee at Starbucks. By purchasing our new merchandise, you are helping us educate the public on archaeological preservation and the sharing of free information. <u>Click Here</u> to visit our store. Jeff Martin

#### Jeff@primitivelifeways.com





Bulletin of Primitive Technology website at primitive.org. Order back issues, download a complete index of topics and titles, or view the entire first issue and newsletters for free. Don't miss out on this amazing collection of information. It's up and running and ready to take your orders now.

https://www.facebook.com/Backtracks-Keeping-Traditions-Alive-213565755397099/?fref=nF



### PRESCOTT PRIMITIVE LIVING SKILLS Prescott, Arizona

Check out Kiowa Sage on Facebook! Hello friends! It's Kiowa Sage! I started a local meetup group to teach courses on primitive living skills, nature awareness and outdoor survival skills - all of which I've been training in for many years. All classes ranging from two hour workshops, day long classes and multiple day immersion courses. Skills and knowledge bases such as making fire with sticks, edible and medicinal plants, animal trapping and tracking, fiber arts and weaving, basic outdoor survival skills and how to do more with less in the outdoors. Right now I only have a couple classes listed until I acquire more traffic. Check out some of the listings that are available! www.meetup.com

Watch for new listings of classes that are offered, and there will be more to come! -Kiowa Sage



MARK YOUR CALENDARS FOR FEBRUARY 18-24, 2024

**REGISTRATION OPENS NOVEMBER 1, 2023!** 

Winter Count, (started 1995), is part of a family of gatherings that strive to reconnect people with old ways of making fire, tanning hides, forming metal, weaving baskets, hunting, gathering and much more. We teach ancestral skills that were essential to the survival and well-being of all cultures, no matter what continent your ancestors came from. Through the understanding and mastery of these skills, people find that they can connect not only to a simpler way of living life but also to the roots of their heritage and to a pathway to interact more deeply with the natural world.

We provide a camp with some of the best instructors in their fields, teaching what they have learned through experience, experimentation and through source materials. Some of the instructors have spent many years perfecting their crafts. Some have managed archeological sites while others have lived deeply among the wild places, hunting, raising their own food and making their own clothing and tools from the most basic elements. We are a diverse group of people from many experiences, opinions, and family backgrounds, who come together to share what it is that makes us excited about life.

Winter Count is a drug, alcohol, and firearm free event.

Winter Count 505-570-9484 369 Montezuma Avenue, #326, Santa Fe, NM 87501 <u>WinterCountCamp@gmail.com</u> www.WinterCountCamp.com



# 《 ☆ 》 Between The Rivers Gathering 《 ☆ 》 May 27<sup>th</sup> - June 1<sup>st</sup>, 2024





### Email Mullein HERE with any further questions

Between the Rivers Gathering is a week-long educational workshop for learning skills that originated in the stone-age all the way up to modern homesteading. We are an annual event located in Washington State about an hour north of Spokane. We will have a multitude of instructors offering a broad-range of classes all week long. Included will be wilderness survival skills of all kind, basic and homespun living, preparedness and skills of a practical and archeological nature.

We offer hands-on classes in ancestral living and survival, and we also focus on the skills of self-sufficiency and sustainable living to minimize our impact on this planet we all share. Come join our community and experience for yourself what an ancestral skills gathering is all about!

Ancestral Skills for Self-Sufficiency Sponsored by Bridges to the Past 501(c)(3) Northeastern Washington State Ancestral Skills & Self-Sufficiency Gathering

Other Skills Gatherings

8

Btr T-Shirt Burning questions that can't wait? Contact us: patrickf@bridgestothepast.org

Betweentheriversgathering.com

#### BTR LOGO HATS ARE AVAILABLE!



Kandis Larson is making Between the Rivers Gathering Logo Hats and making them available to you! Each hat has a leather patch branded with our BTR logo that we have all grown to love, no two are alike, and have a primitive touch to them.

kandiscreated@gmail.com

509-994-0585 cell . @kandis created (Instagram)



# 36TH RABBITSTICK

in Rexburg, Idaho SEPTEMBER 15 - 21, 2024 Registration opens in February 2024

Rabbitstick Primitive Skills Gathering, held the 3rd week of September in ID, is the premier Backtracks event. Rabbitstick is the oldest of all of the modern primitive skills events and has been the model for most of the events currently running worldwide. Each year we host nearly 150 instructional and support staff who provide a camp with hands-on classes that run 9am-5pm for 5 days for about 400 registered participants. This is an unparalleled opportunity to learn skills and get to know teachers that you can trust. Visit our new website -*rabbitstick.com* - for complete event and registration details.

Backtracks has assembled one of the largest and most complete rosters of primitive skills teachers and practitioners available anywhere. Backtracks is your source for the best instructional staff you'll find at any event. Join us next year!

> <u>www.rabbitstick.com</u> <u>Register On-Line Today</u> <u>Share a Ride Bulletin Board</u> <u>Meet Our Staff</u>

Rabbitstick | (208) 359-2400 | <u>backtracks905@gmail.com</u> societyofprimitivetech@gmail.com



Dear RMS family & friends, ~ Live What You Love ~

All classes held at Reevis Mountain School include hearty meals fresh from the homestead, class supplies, hot showers, and campsite.Camping is free, or stay in a yurpee (\$10 per night per person), single cabin (\$25 per night, sleeps 1), or double cabin (\$50 per night, sleeps 1-2+), availability permitting. We provide complimentary shuttle service from Roosevelt, AZ, or caravan in your own 4X4. Shuttle pickup is at 4 p.m., first day of class. Please see our <u>website</u> to enroll and to get more information

Sign up online!

www.reevismountain.org/classes

Order all your favorite Reevis Mountain Remedies online! www.reevismountain.org/country-store

Blessings, Peter Bigfoot & the RMS Interns





#### **NEED YOUR HELP!**

Jax's Project has been growing by leaps and bounds! He has had the opportunity to touch the lives of 185 Veterans who are transitioning from homeless to healing. If you would like to help, put bags together, supply items, or donate money for supplies, you can partner with Jax in honoring these Veterans.

2 pp and

Please call Tamara if you can help at 602-920-8228. The website is: www.americanveteransranch.org Jax and the Veterans





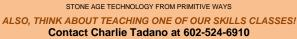


#### ATTENTION S.A.L.T. Members and Associates!

Please send in pictures and articles for this newsletter! Send in information on projects you are working on, information you have found on primitive skills, pictures from trips to archaeological sites, etc.

Send it to saltskills@gmail.com





# 2023 MEMBERSHIP DUES

### **ARE DUE !**

SINGLE \$12.00 & FAMILY \$24.00 (New memberships are pro-rated throughout the year)

Please mail them to S.A.L.T. Treasurer,

TAMARA TADANO 12840 N. 45th Drive Glendale, AZ 85304

Please make the check out to Tamara Tadano

### S.A.L.T. MEMBERSHIP ITEMS

The Tan "Fishing Shirt" Style S.A.L.T. Membership Shirts are available by pre-order. Please contact Charlie Tadano to order your Shirt at 602-524-6910

### NEW BLACK S.A.L.T. T-SHIRTS, LONG SLEEVED SHIRTS, HOODIES





# and S.A.L.T. PATCHES are available!

(Special pricing for members) S.A.L.T. PATCHES \$5.00 each (Memberships receive one free)

> S.A.L.T. CONTACT **INFORMATION:**

Website: www.saltskills.com

e-mail address: saltskills@gmail.com

For MEMBERSHIP information call Charlie Tadano at 602-524-6910 or Bob Sizemore at 520-705-9780 or email saltskills@gmail.com

For EVENTS and BEAD information contact Donna Moses at 602-384-1359 or saltdonna1@gmail.com

For S.A.L.T. e-Newsletter or Website info contact Laura Robins, Editor at 623-533-0847 or e-mail saltskills@gmail.com