

S.A.L.T. MISSION STATEMENT

S.A.L.T.'s primary goal is to understand, practice and share all life skills and arts of the ancient world. This is accomplished by regular Skills Meetings and informing the public through various Events.



www.saltskills.com

Tom Wax, Vice President Jennifer Ahumada, Secretary Tamara Tadano, Treasurer

Laura Robins, Newsletter Editor / Webmaster

Charlie Tadano, President

Donna Moses, Events / Bead Chairperson

saltskills@omail.com

Volume 15, Issue 9

S.A.L.T. e-NEWSLETTER

SEPTEMBER 2024

S.A.L.T. CALENDAR

NEXT S.A.L.T. SKILLS MEETING

SATURDAY, SEPTEMBER 21st

10 am - 2 pm

at SEDAV VAAKI MUSEUM

S.A.L.T. FLINT KNAPPERS / DRUMMING CIRCLE 9am

S.A.L.T. SKILL #9 FINGER WEAVING

with Jennifer Ahumada

UPCOMING MEETINGS & EVENTS

Saturday, October 19th SKILLS MEETING at SVM S.A.L.T. SKILL #15 EDIBLE PLANTS-Mushrooms with Bill Warner

Saturday, November 16th SKILLS MEETING at SVM S.A.L.T. SKILL #17 COOKING-What's for dinner in 1224? with Ron & Donna S.A.L.T. QUARTERLY BOARD MEETING

> Saturday, November 23rd PORTAL FEST at SVM S.A.L.T. Skills Demos & Displays 8 am - 3 pm

Saturday, December 21st SKILLS MEETING at SVM S.A.L.T. SKILL #24 DECORATION – Ornament with Gary Alves
ANNUAL HOLIDAY PARTY / POTLUCK / WHITE ELEPHANT EXCHANGE

Saturday, January 19th SKILLS MEETING at SVM S.A.L.T. SKILLS #1, 2, & 3 Discoidal Blade, Cordage & Friction Fire S.A.L.T. ANNUAL MEMBERSHIP MEETING BEFORE THE **SKILLS CLASS**

> REMEMBER TO WEAR YOUR S.A.L.T. SHIRTS TO ALL MEETINGS AND EVENTS!

> All Members make sure Tamara has your name on the membership list for free entry into SVM!

"Unless there is CONTEXT, it's all arts and crafts." Steve Watts

"SENDING THE PAST INTO THE FUTURE"





SEDAV VA'AKI MUSEUM

in English it is "Central Platform Mound." Pronounced: SUE DOVE VE AWKEY

S'EDAV VA'AKI Museum (formerly Pueblo Grande Museum) is an archaeological site once inhabited by the Hohokam culture, just east of downtown Phoenix, next to Sky Harbor International Airport. It's a National Historic Landmark and Phoenix Point of Pride accessible



by the Sky Train and the Light Rail. Part of the City of Phoenix Parks and Recreation Department since 1929, it's the largest preserved archaeological site in Phoenix.



4619 E. Washington St, Phoenix, AZ 85034 (602) 495-0901











DON'T MISS THE SEPT. 2024 S.A.L.T. SKILLS MEETING

Saturday, September 21st 10 am - 2 pm

(Remember to bring something for the Potluck Brunch!)

S.A.L.T. FLINT KNAPPERS and the S.A.L.T. **DRUMMING CIRCLE** will meet at 9 am

S.A.L.T. SKILL #9 FINGER WEAVING

with Jennifer Ahumada

SKILL	Apprentice Level I	Apprentice Level II	Apprentice Level
9. Finger Weaving / Netting	Make a basic belt out of yarn or cord	Double the size or design of the basic belt or make a knotless bag or net	Make cordage into a belt, bag or fishing net



Looking forward to Jennifer's Finger Weaving Class! She has learned from the best! Here are some great memories of Albert...



2015 Finger Weaving Class with Albert at DVPP



2019 Finger Weaving Class with Albert at PGM

LEVEL I of SKILLS 1, 2 and 3 INSTRUCTION PROVIDED AT EVERY SKILL MEETING DEPENDING ON THE WEATHER...

SKILL	Apprentice Level I	Apprentice Level II	Apprentice Level III
1. Cutting Tool	Make a flake and Discoidal Blade	Make flakes from three different rocks and refine the tools	Demonstrate a use or project with the tool
2. Cordage	Make a uniform 3 foot length of cordage	Process three different fibers and make cordage	Demonstrate a use or project with the cordage
3. Friction Fire	Demonstrate one method of primitive fire starting	Forage for materials, construct hand drill or bow drill and make fire	Make a complete Fire Kit to use and display

SKILL #1 CUTTING TOOL: Level I

Make a flake and discoidal blade.

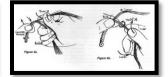





SKILL #2 CORDAGE: Level I

Make a uniform 3-foot length of cordage.







SKILL #3 FRICTION FIRE: Level I

Demonstrate one method of primitive fire starting.







(Beads will be given out to new members when Level I of all three of the above Membership Requirement Skills are completed, and dues are paid.)

Remember to bring your own primitive tools and materials to the Monthly Skill Meetings, if you have them. Materials for the Membership Requirement Skills are provided at each meeting for guests and new members.

Also, you are responsible to sign in at meetings and events to be included in the newsletters, etc. and note on the sign-in sheet each level of each skill you complete to be awarded your beads. You need to make a Personal Bead to receive the leather thong for your Skill Beads. Thanks!

AUGUST 2024 S.A.L.T. SKILLS MEETING HIGHLIGHTS

Saturday, August 17, 2024

Board Members in attendance: Charlie & Tamara Tadano, Laura Robins, Ron & Donna Moses Jennifer Ahumada, Peter Huegel, and Gary Alves

Members in attendance: Carlos Acuna, Luis & Noah Ahumada, Bill Warner, Carol Schroeter, Dalen & Mari Townsend, Russell & Bingham Hortin, Susan Jeffay, Sam Sargent, Mya Borsheim, Teresa McCoy, Tom Adkins, Linda Jolle, Cristina Tatalovich, Carol McGarry, Awak McGarry, and Brian C.

Guests: Jesus & Priscilla Gonzalez

S.A.L.T. FLINT KNAPPERS & DRUMMERS MEET BEFORE OUR SKILLS CLASS at 9:00 am

SKILL	Apprentice Level I	Apprentice Level II	Apprentice Level
5. Flint Knapping	Demonstrate Core Reduction by Percussion	Use Percussion to produce Bi face Preform	Make primitive tools such as Southwestern Points





Luis is becoming quite a flint knapper!

SKILL	Apprentice	Apprentice	Apprentice
	Level I	Level II	Level III
25. Musical Instruments / Games	Take a class and make an instrument or game	Make and learn how to play 1 instrument and 1 game on your own	Demonstrate and display 3 instruments and 3 games



Mari and Tamara



Peter brought his awesome donated artifact displays!

S.A.L.T. SKILL #25 GAMES CORN COB DARTS & DICE GAMES with Ron & Donna Moses and Laura Robins

SKILL	Apprentice Level I	Apprentice Level II	Apprentice Level
25. Musical Instruments / Games	Take a class and make an instrument or game	Make and learn how to play 1 instrument and 1 game on your own	Demonstrate and display 3 instruments and 3 games



S.A.L.T. President Charlie Tadano opened the skills meeting



Ron Moses taught the Corn Cob Darts and Hoop Game Make a corn cob dart and, if you wish, a corn husk hoop target. Compete with other students with your finished dart using an indoor hoop target range. Corn Cob Darts and Hoops is a variation of Hoop and Stick games. These games were (and still are) played by young and old for fun and to teach and practice hunting skills.





4









Donna Moses taught the Two-Sided Dice Game:

Make a set of two-sided seashell dice and scoring sticks. When completed, challenge another student or a team to a game. Two-sided dice games have been used since ancient times for a variety of purposes in addition to being fun to play. Think about our modern use of flipping a coin to see who goes first or who pays? In some cultures, "luck" is a powerful force and winning may determine the outcome of disputes large and small.









Laura brought the materials to make and play Alberts's Dice Games









Finished Games!





Delicious Potluck Brunch as always! Thank you to everyone who brought goodies!

S.A.L.T. MEMBERS PROJECT / INFO GALLERY

At the VERDE VALLEY ARCHEAOLOGY CENTER AND MUSEUM with Ron Moses





These ollas, Spanish for "large pot," are from our museum collection and were used by the Sinagua people who resided in the Verde Valley as well as other Indigenous groups across the greater Southwest.

These jars were primarily used for storage of food items like corn and beans, as well as water. Having an abundant supply of water and storing crops was crucial for sustaining life in the desert during dry periods and other uncertainties. The openings of some ollas were sealed with clay to preserve the food stored inside. Ollas have been found in caves and buried in pueblos across the Verde Valley.

Some are decorated and indicate which region the pot was made, while others are plain. These ollas are reconstructed Verde Red jars, a type of pottery that typically has a smooth surface finish for the exteriors of jars. Ollas have been traded across the Southwest for hundreds of years.

VVAC does not participate in the removal of artifacts from their original resting place, but is a repository for past collections. VVAC also houses artifacts recovered during Cultural Resource Management (CRM) excavations in situations where artifacts or human remains must be removed until repatriation is arranged with the Tribes. VVAC is a NAGPRA (Native American Graves Protection and Repatriation Act) compliant organization. We adhere to the latest guidelines in collection management put in place by the United States Secretary of the Interior.

PINE NEEDLES by Ron Moses

Sorting and cleaning pine needles for a pine needle basket project. Thanks to brother-in-law, Rich Gagner, for letting me forage on the farm.



"Knowledge is not complete until it is passed on." Steve Watts

S.A.L.T. MEMBERS OUT AND ABOUT

JEWEL CAVE NATIONAL MONUMENT In South Dakota, August 2024 by Tom & Diane Wax

Just went to Jewel Čave National Monument in South Dakota. It has the most Calcite formations in the world. Here are some photos from my cellphone, more pictures to come from my camera at a later date. Diane and I was amazed at God's Creation underground.















And at Mount Rushmore!

WIRE WRAPPING CLASSES with Bob Sizemore

As many of you know, I have been crafting wire wrapped jewelry. Now I know that it is not exactly ancient, but it's not new either. The Egyptians were making wire jewelry and decorations as early as the second dynasty (2890- 2686 BCE) And by the medieval period in England tools of wire were in use. Such as wool cards, chain and chain mail etc. One of our goals as salt is to learn how to use our hands again and wire wrapping fits that goal. After numerous requests to teach wire wrapping with the help of SALT member Lanly Le I have been holding classes at the Giving Tree Cafe. I highly recommend the cafe. It has a unique menu and the food is great. If anyone is interested in wire wrapping 101 contact me at 520-705-9780 to be on the waiting list.



Volunteers Needed for City of Phoenix Park Steward Program



The City of Phoenix Park Steward Program is looking for volunteers to help maintain, clean, and preserve our trails. Help make a difference in your community!

Visit <u>volunteer.phoenix.qov</u> to apply or reach out to 602-495-5458 for more information on how to get involved!



36TH RABBITSTICK

in Rexburg, Idaho SEPTEMBER 15 – 21, 2024

REGISTRATION FOR 2024 IS CLOSED!

Rabbitstick Primitive Skills Gathering, held the 3rd week of September in ID, is the premier Backtracks event. Rabbitstick is the oldest of all of the modern primitive skills events and has been the model for most of the events currently running worldwide. Each year we host nearly 150 instructional and support staff who provide a camp with hands-on classes that run 9am-5pm for 5 days for about 400 registered participants. This is an unparalleled opportunity to learn skills and get to know teachers that you can trust. Visit our new website -rabbitstick.com – for complete event and registration details.

Backtracks has assembled one of the largest and most complete rosters of primitive skills teachers and practitioners available anywhere. Backtracks is your source for the best instructional staff you'll find at any event. Join us next year!

www.rabbitstick.com

Register On-Line Today Share a Ride Bulletin Board Meet Our Staff

Rabbitstick | (208) 359-2400 | backtracks905@gmail.com| societyofprimitivetech@gmail.com





more to come!

Bulletin of Primitive Technology website at primitive.org. Order back issues, download a complete index of topics and titles, or view the entire first issue and newsletters for free. Don't miss out on this amazing collection of information. It's up and running and ready to take your orders now.

https://www.facebook.com/Backtracks-Keeping-Traditions-Alive-213565755397099/?fref=Nf

PRESCOTT PRIMITIVE LIVING SKILLS Prescott, Arizona

Check out Kiowa Sage on Facebook!

Hello friends! It's Kiowa Sage! I started a local meetup group to teach courses on primitive living skills, nature awareness and outdoor survival skills - all of which I've been training in for many years. All classes ranging from two hour workshops, day long classes and multiple day immersion courses. Skills and knowledge bases such as making fire with sticks, edible and medicinal plants, animal trapping and tracking, fiber arts and weaving, basic outdoor survival skills and how to do more with less in the outdoors. Right now I only have a couple classes listed until I acquire more traffic. Check out some of the listings that are available! www.meetup.com
Watch for new listings of classes that are offered, and there will be



FALL CAMP for ANCESTRAL SKILLS October 10 – 13, 2024

We are excited to announce that we will be camping this Fall at the Bridges to the Past Campus in Valley, Washington, about 45 miles north of Spokane. Fall Camp will feature instruction in subjects that are appropriate for the season, and for the coming winter that will include food preservation and ethical harvesting, hide collection, tanning and storage, fire making methods and use, basic outdoor cooking, whole animal processing, working with bones, lithics, fibers, metal, wood and feathers, ancestral tools and weaponry, shelters, and more

It's that time again! We're opening Fall Camp registration on Sept 1st

Do note that we will close registration when we reach capacity. This fall time gathering is smaller than BtR so the available tuitions will go quick!

Sign up sooner rather than later if you're interested in attending.

Update: We offer an Indigenous Persons scholarship to attend our gathering. If you're interested in applying, email us for the application form.

There are very limited spaces for **work trade** available- Contact Mullein to apply.

Fall Camp Website

RV and Car Camping spaces are limited!

If you plan on bringing and/or camping in an RV or car you will need to let us know ahead of time by emailing Mullein. Please include the size of RV, trailer, car, truck or vehicle you will be bringing so we can reserve an appropriate space for you.

Update: We can only accommodate RV/rigs up to 38ft
Tent camping space in the main camp is plentiful & encouraged!

Email Mullein HERE

Instructors:

Please check in with Patrick if you would like to teach.

Email Patrick HERE



WINTER COUNT

FEBRUARY 16-22, 2025

REGISTRATION OPENS NOVEMBER 1, 2024

Winter Count, (started 1995), is part of a family of gatherings that strive to reconnect people with old ways of making fire, tanning hides, forming metal, weaving baskets, hunting, gathering and much more. We teach ancestral skills that were essential to the survival and well-being of all cultures, no matter what continent your ancestors came from. Through the understanding and mastery of these skills, people find that they can connect not only to a simpler way of living life but also to the roots of their heritage and to a pathway to interact more deeply with the natural world.

We provide a camp with some of the best instructors in their fields, teaching what they have learned through experience, experimentation and through source materials. Some of the instructors have spent many years perfecting their crafts. Some have managed archeological sites while others have lived deeply among the wild places, hunting, raising their own food and making their own clothing and tools from the most basic elements. We are a diverse group of people from many experiences, opinions, and family backgrounds, who come together to share what it is that makes us excited about life.

Winter Count is a drug, alcohol, and firearm free event.

Winter Count 505-570-9484 369 Montezuma Avenue, #326, Santa Fe, NM 87501

> WinterCountCamp@gmail.com www.WinterCountCamp.com

-Kiowa Sage

May 26th - 31st, 2025





Email Mullein HERE with any further questions

Between the Rivers Gathering is a week-long educational workshop for learning skills that originated in the stone-age all the way up to modern homesteading. We are an annual event located in Washington State about an hour north of Spokane. We will have a multitude of instructors offering a broad-range of classes all week long. Included will be wilderness survival skills of all kind, basic and homespun living, preparedness and skills of a practical and archeological nature.

We offer hands-on classes in ancestral living and survival, and we also focus on the skills of self-sufficiency and sustainable living to minimize our impact on this planet we all share. Come join our community and experience for yourself what an ancestral skills gathering is all about!

Ancestral Skills for Self-Sufficiency Sponsored by Bridges to the Past 501I(3) Northeastern Washington State Ancestral Skills & Self-**Sufficiency Gathering**

> Other Skills Gatherings **BtR T-Shirt**

Burning questions that can't wait? Contact us: patrickf@bridgestothepast.org

Betweentheriversgathering.com

BTR LOGO HATS ARE AVAILABLE!

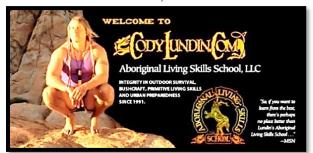


Kandis Larson is making Between the Rivers Gathering Logo Hats and making them available to you! Each hat has a leather patch branded with our BTR logo that we have all grown to love, no two are alike, and have a primitive touch to them.

kandiscreated@gmail.com

509-994-0585 cell . @kandis created (Instagram)

THE MORE YOU KNOW, THE LESS YOU NEED



www.codylundin.com abodude@codylundin.com

Earth Knack Courses, Classes, and Programs

Independent Living Skills ... More Important Now Than Ever Hands-On, In-Person Instruction ... More Important Now Than Ever Lighthearted Positive Teachings ... More Important Now Than Ever Top Quality Instruction ... Our Specialty Since 1990!



Robin Blankenship, Founder, Owner and Instructor of Earth Knack School Author: How To Play In The Woods (Gibbs Smith, Publisher 2016)

Earth Knack: Stone Age Skills for the 21st Century (Peregrine Books - Gibbs Smith 1996)

P.O.#508 Crestone Colorado 81131 719 256 4909 earthknackschool@gmail.com http://www.earthknack.com/





Dear RMS family & friends, ~ Live What You Love ~

All classes held at Reevis Mountain School include hearty meals fresh from the homestead, class supplies, hot showers, and campsite. Camping is free, or stay in a yurpee (\$10 per night per person), single cabin (\$25 per night, sleeps 1), or double cabin (\$50 per night, sleeps 1-2+), availability permitting. We provide complimentary shuttle service from Roosevelt, AZ, or caravan in your own 4X4. Shuttle pickup is at 4 p.m., first day of class. Please see our website to enroll and to get more information Sign up online!

www.reevismountain.org/classes

Order all your favorite Reevis Mountain Remedies online! www.reevismountain.org/country-store

Blessings, Peter Bigfoot & the RMS Interns



Visit the Primitive Lifeways Store!

The Primitive Lifeways store is up and running. This month we are featuring new merchandise including beautifully crafted prehistoric replica pottery and jewelry. We are still selling stickers for less than a cup of coffee at Starbucks. By purchasing our new merchandise, you are helping us educate the public on archaeological preservation and the sharing of free information. Click Here to visit our store.

Jeff Martin

Jeff@primitivelifeways.com


NEED YOUR HELP!

Jax's Project has been growing by leaps and bounds! He has had the opportunity to touch the lives of 185 Veterans who are transitioning from homeless to healing. If you would like to help, put bags together, supply items, or donate money for supplies, you can partner with Jax in honoring these Veterans.

Please call Tamara if you can

help at 602-920-8228. The website is:

www.americanveteransranch.org



ATTENTION

S.A.L.T. Members and Associates!

Please send in pictures and articles for this newsletter! Send in information on projects you are working on, information you have found on primitive skills, pictures from trips to archaeological sites, etc.

Send it to saltskills@gmail.com





STONE AGE TECHNOLOGY FROM PRIMITIVE WAYS

ALSO, THINK ABOUT TEACHING ONE OF OUR SKILLS CLASSES!

Contact Charlie Tadano at 602-524-6910

2024 MEMBERSHIP DUES ARE DUE!

SINGLE \$20.00 or FAMILY \$40.00

Please pay at a Skills Meeting or mail them to S.A.L.T. Treasurer,

TAMARA TADANO

12840 N. 45th Drive, Glendale, AZ 85304

Please make the check out to Tamara Tadano

Or Zelle Tamara at 602-920-8228

S.A.L.T. MEMBERSHIP ITEMS

The Tan "Fishing Shirt" Style S.A.L.T. Membership Shirts are available by pre-order. Please contact Charlie Tadano to order your Shirt at 602-524-6910

NEW BLACK S.A.L.T. T-SHIRTS, LONG SLEEVED SHIRTS, HOODIES





And NEW LEATHER S.A.L.T. PATCHES are available!

(Special pricing for members) S.A.L.T. PATCHES \$5.00 (Memberships receive one free)

S.A.L.T. CONTACT INFORMATION:

Website: www.saltskills.com

e-mail address: saltskills@gmail.com

For MEMBERSHIP information call Charlie Tadano at 602-524-6910 or Bob Sizemore at 520-705-9780 or email saltskills@gmail.com

For EVENTS and BEAD information contact Donna Moses at 602-384-1359 or saltdonna1@gmail.com

For S.A.L.T. e-Newsletter or Website info contact Laura Robins, Editor at 623-533-0847 or e-mail saltskills@gmail.com