

# BUILT-IN UNDERCOUNTER APPLIANCES

6" 12" 15" 18" 19" 20" 24" 30" 36"

















# **BUILT-IN UNDERCOUNTER**

# **APPLIANCES**

6" 12" 15" 18" 19" 20" 24" 30" 36"

All-Retrigerators	4
Refrigerator-Freezers	<b>1</b> 0
Freezers	
Beverage Centers	
Combination Wine/Beverage Centers	
Wine Cellars	22
Icemakers	30
Kegerators	32
Outdoor Refrigeration	34
Integrated & Full-Sized Built-In Choices	36
Popular Options	38




























ALL- REFRIGERATOR-REFRIGERATOR FREEZER

BEVERAGE CENTER

COMBO WINE/ BEVERAGE

ICEMAKER KEGERATOR OUTDOOR

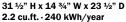






FF1532B SERIES 34" H x 14 34" W x 22 34" D 3 cu.ft. · 255 kWh/year

#### **ALR15B SERIES**





With a deluxe interior, our 15" refrigerator is a great choice for smaller kitchens

#### **PRODUCT FEATURES**

Digital temperature control • Interior fan-forced cooling Adjustable glass shelves • Door storage for tall bottles

Recessed LED lighting • High temperature alarm • Open door alarm Sabbath mode setting • Slotted floor design to store bottles • Factory installed lock Commercially listed to NSF standards • Built-in or freestanding capable

#### **Door Options**









#### **Cabinet Options**















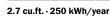


### FF1843B SERIES

34" H x 17 3/4" W x 24" D

#### FF1843BADA SERIES

32" H x 17 3/4" W x 24" D



At just under 18" wide, this refrigerator is perfect for uniquely sized spaces



18"



#### **PRODUCT FEATURES**

Digital thermostat • Interior LED lighting • Interior fan-forced cooling Factory installed front lock • Automatic defrost operation • Adjustable chrome shelves • Sealed back design • Commercially listed to NSF standards Built-in or freestanding capable

#### **Door Options**



**Cabinet Options** 





MODEL: FF1843BIF \*with customer-supplied panel

More choices: FZR











15" WIDE











33" H x 19" W x 17 1/4" D

#### FF195ADA

32 ½" H x 19" W x 17 ¼" D



#### FF195H34

33 %" H x 19" W x 17 1/4" D

3.13 cu.ft. · 259 kWh/yr

Unique shallow depth for easier fit





#### **PRODUCT FEATURES**

Shallow depth under 18" • ENERGY STAR certified for added efficiency Factory-installed lock • Black interior finish • Adjustable glass shelves Door racks for easy storage • LED lighting • Dial thermostat located inside Sealed back • Right angle plug • Professional handle in stainless steel Commercially listed to NSF standards • Built-in or freestanding capable















20" WIDE

**MODEL: FF195** 



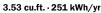






### ALR47B SERIES (Black)

32" H x 19 ¾" W x 22 ½" D



Perfect sized for use under lower ADA compliant counters



**PRODUCT FEATURES** 

Spill-proof glass shelves  $\bullet$  Digital temperature controls

Removable door racks • Clear crisper drawer

3" thick door for improved insulation • LED lighting

Open door & high/low temperature alarms • Sealed back

Right angle plug . Built-in or freestanding capable

#### **Door Options**



#### **Cabinet Options**





**MODEL: ALR46W** 

More choices: R/F





#### FF64B SERIES

34" H x 23 %" W x 23 ½" D 4.6 cu.ft. · 250 kWh/year

Fully featured for convenient storage and available in a variety of finishes to match any kitchen



24" WIDE

24" WIDE

6



### **PRODUCT FEATURES**

Frost-free operation • Digital temperature control • Interior fan-forced cooling Adjustable glass shelves • Recessed LED lighting • Flat door liner or optional door shelf kit • High temperature alarm • Open door alarm • Sabbath mode setting Slotted floor design to store bottles • Right angle plug for flush installation Factory installed lock (base model & CSS option) • Black or stainless steel cabinet Commercially listed to NSF standards • Built-in or freestanding capable

#### **Door Options**



#### **Cabinet Options**





**MODEL: FF64BKSHH** 

More choices:









32 1/2" to 34" H x 23 5/8" W x 23" D

#### **FF61WBIADA SERIES** FF63BKBIADA SERIES

32 " H x 23 5%" W x 23" D

5.5 cu.ft. · 307 kWh/year

Made in Europe with a quality design for the ideal storage conditions



#### **PRODUCT FEATURES**

Spill-proof adjustable glass shelves • Door storage for bottles and condiments • Removable scalloped wine shelf • Automatic interior lighting • Crisper drawer • Cold wall design with hidden evaporator Seamless interior liner for easy cleanup • Built-in or freestanding capable

#### **Door Options**



#### **Cabinet Options**





**MODEL: FF61WBI** 

More choices: R/F







#### **AL54 SERIES**

32" H x 23 5%" W x 22 5%" D 4.8 cu.ft. · 250 kWh/year

Sized at 32" for installation under ADA complaint counters





#### **PRODUCT FEATURES**

Frost-free operation with fan-forced cooling Digital temperature control • Interior LED lighting Sabbath mode setting • Open door & high temperature alarm Door storage • Adjustable glass shelves • Right angle plug Black interior • Factory installed lock • Slotted floor for bottle storage Commercially listed to NSF standards • Built-in or freestanding capable













**MODEL: AL54** 

#### **AL55 SERIES**

31 %" H x 23 1/2" W x 23 3/8" D 4.2 cu.ft. · 250 kWh/yr

ADA complaint height, with a white interior for bright visibility







#### **PRODUCT FEATURES**

No-frost operation with fan-forced cooling • Digital temperature controls Interior LED lighting in a blue hue • High temperature alarm • Door storage Adjustable glass shelves • Right angle plug • Black interior • Sabbath mode setting Factory installed lock • Professional handle • User-reversible door swing Slotted floor for bottle storage • Commercially listed to NSF standards Built-in or freestanding capable

**Door Options** 



**Cabinet Options** 



**MODEL: AL55** 

More choices:







# All-Refrigerators

#### FF642D

34" H x 23 5%" W x 23 5%" D 3.4 cu.ft. · 275 kWh/year

2-drawer refrigerator with panel-ready fronts for a custom look











**MODEL: FF642D** 

#### **PRODUCT FEATURES**

Complete stainless steel construction inside and out • Frost-free operation with fan-forced cooling • Professional style handles Digital temperature control • Interior LED lighting • Sabbath mode setting Open drawer & high temperature alarm • Removable sliding basket Adjustable drawer dividers • Right angle plug • Panel-ready drawer fronts Commercially listed to NSF standards • Built-in or freestanding capable









More choices: FZR







# All-Refrigerators •

#### ADRD24

32"/34 ¼" H x 23 ¾" W x 22 ¾" D 4.8 cu.ft. · 272 kWh/yr

Versatle design for indoor or outdoor use under standard or ADA height counters













24" WIDE

#### **PRODUCT FEATURES**

ENERGY STAR certified performance • Panel-ready design
Complete stainless steel construction • Height adjustable with extra
kickplate for raised height • Approved for outdoor use • Professional handles
Digital controls with easy-to-read display • Removable basket • Drawer dividers
Temperature & open drawer alarms • Sabbath mode setting • Right angle plug
Sealed back • Soft-close glides • Commercially listed to NSF standards
Built-in or freestanding capable

#### **Door Options**

less Panelel Ready



Stainless Steel



# Refrigerator-Freezers

### **ALRF48 SERIES (White)**

32" H x 19 ¾" W x 22 ½" D 2.68 cu.ft. · 259 kWh/yr



32" H x 19 ¾" W x 22 ½" D 2.68 cu.ft. · 259 kWh/yr

ADA compliant height and top-mounted lock for added convenience



20" WIDE

24" WIDE



#### **PRODUCT FEATURES**

Spill-proof glass shelves • Freezer compartment • Factory installed lock Removable door racks  $\bullet$  Clear crisper drawer  $\bullet$  3" thick door for improved insulation LED lighting • Open door & high/low temperature alarms • Sealed back Right angle plug • Built-in or freestanding capable

#### **Door Options**





#### **Cabinet Options**





**MODEL: ALRF49BSSHV** 

More choices:





#### CT661WBI SERIES CT663BKBI SERIES

32 1/2" to 34" H x 23 5/8" W x 23" D

#### CT661WBIADA SERIES CT663BKBIADA SERIES

32" H x 23 5%" W x 23" D

#### 5.1 cu.ft. · 365 kWh/year

Dual evaporator system allows separate cooling of the refrigerator and freezer section





**MODEL: CT663BKBI** 

#### **Product Features**

Spill-proof adjustable glass shelves . Door storage for bottles and condiments • Removable scalloped wine shelf • Automatic interior lighting • Crisper drawer • Cold wall design with hidden evaporator Seamless interior liner for easy cleanup • Built-in or freestanding capable

#### **Door Options**



#### **Cabinet Options**



More choices:



# Refrigerator-Freezers ••



#### SPRF2D5

34" H x 23 ¾" W x 24 ¼" D 4.8 cu.ft. · 418 kWh/year

Made in North America with separate digital controls for each section. Available with a factory installed icemaker







#### **PRODUCT FEATURES**

Stainless steel construction • Frost-free operation with fan-forced cooling Professional style handles • Digital temperature control • Interior LED lighting Interior drawer divider • Control lock function on thermostat Separate refrigerator and freezer section • Built-in or freestanding capable Can be ordered with a factory installed icemaker











**MODEL: SPRF2D5** 



## Refrigerator-Freezers

### FFRF3070B FFRF3075W

34" H x 29 1/2" W x 23 5/8" D 5.4 cu.ft. - 440 kWh/yr

Complete storage convenience with separate compartments for fresh & frozen food



30" WIDE





#### **PRODUCT FEATURES**

**MODEL: FFRF3075W** 

All-in-one design with separate fresh food and freezer sections • Fully frost-free operation with fan-forced cooling Digital temperature control • LED lighting in both compartments • Right angle plug • Factory installed locks for each section Pro style handles • Sabbath mode setting • Open door & high temperature alarms • Slotted floors for bottle storage Sealed back • Adjustable glass and wire shelves • Built-in or freestanding capable

#### **Door Options**


















### FFRF36

34 ¼" H x 35 ½" W x 24 ¼" D

#### FFRF36ADA

31 1/2" H x 35 1/2" W x 24 1/4" D





Versatile design can be used as a refrigerator-freezer or refrigerator-refrigerator



36" WIDE

#### **PRODUCT FEATURES**

All-in-one design with separate fresh food and freezer sections Freezer side can be converted to refrigerator temperature Frost-free operation with fan-forced cooling • Digital temperature control • LED lighting in both sections • Right angle plug Sealed back • Factory installed locks for each section Pro style handles • Commercially listed to NSF standards Built-in or freestanding capable

#### **Door Options**






More choices:





**MODEL: FFRF36** 



#### SCFF1533B SERIES

34" H x 14 34" W x 22 34" D 2.45 cu.ft. - 320 kWh/year

Fully frost-free, this user-friendly all-freezer is designed to match the FF1532B, letting your create a complete set in 30"





#### **PRODUCT FEATURES**

Digital temperature control • Interior fan-forced cooling Adjustable glass shelves • Door storage for tall bottles • Recessed LED lighting High temperature alarm • Open door alarm • Sabbath mode setting Slotted floor design to store bottles • Factory installed lock • Commercially listed to NSF standards • Built-in or freestanding capable

#### **Door Options**



#### **Cabinet Options**





\*with customer-supplied panel & handle

More choices: REF











### **SCFF1842 SERIES**

34" H x 17 3/4" W x 24" D

#### **SCFF1842ADA SERIES**

32" H x 17 ¾" W x 24" D

2.7 cu.ft. · 378 kWh/year

Frost-free operation for minimum maintenance on this unique 18" wide all-freezer







#### **PRODUCT FEATURES**

Digital temperature control • Interior fan-forced cooling

Adjustable glass shelves • Door storage for tall bottles • Recessed LED lighting

High temperature alarm • Open door alarm • Sabbath mode setting

Slotted floor design to store bottles • Factory installed lock

Commercially listed to NSF standards • Built-in or freestanding capable

#### **Door Options**



#### **Cabinet Options**



**MODEL: SCFF1842BSS** 

More choices: REF









20" WIDE

#### ALFZ36 SERIES (White) 32" H x 19 3/4" W x 22 1/2" D



### ALFZ37B SERIES (Black)

32" H x 19 ¾" W x 22 ½" D



2.68 cu.ft. · 266 kWh/yr

Fully featured for convenient storage, with adjustment shelves, door racks, and digital controls



#### **PRODUCT FEATURES**

Spill-proof glass shelves • Removable door racks Digital temperature controls • 3" thick door for improved insulation LED lighting • Open door & high/low temperature alarms Sealed back • Right angle plug • Built-in or freestanding capable

#### **Door Options**







### **Cabinet Options**





**MODEL: ALFZ37B** 

More choices: REE



#### **SCFF53BSS SERIES**

34" H x 23 5%" W x 23 1/2" D 4.7 cu.ft. · 390 kWh/year

Available with a factory installed icemaker





#### **PRODUCT FEATURES**

Frost-free operation • Digital temperature control Interior fan-forced cooling • Adjustable chrome shelves

Recessed LED lighting • High temperature alarm

Open door alarm • Sabbath mode setting • Right angle plug for flush installation Factory installed lock (base model & CSS option) • Black or stainless steel cabinet Commercially listed to NSF standards • Built-in or freestanding capable

#### **Door Options**



#### **Cabinet Options**





**MODEL: SCFF53BSS** 

More choices:









#### SCFF532D

34" H x 23 5%" W x 23 5%" D 3.5 cu.ft. · 405 kWh/year

Deluxe interior with adjustable drawer dividers, sliding basket, temperature & open drawer alarm, and Sabbath mode setting







#### **PRODUCT FEATURES**

Complete stainless steel construction inside and out • Frost-free operation with fan-forced cooling • Professional style handles Digital temperature control Interior LED lighting • Sabbath mode setting • Open drawer & high temperature alarm Removable sliding basket • Adjustable drawer dividers • Right angle plug Panel-ready drawer fronts • Commercially listed to NSF standards Built-in or freestanding capable







More choices:







# Beverage Centers

#### **SCR1225B**

34 3/8" H x 11 1/8" W x 22 3/8" D

Unique 12" width offers added beverage storage in small commercial spaces



**12**" WIDE





### **PRODUCT FEATURES**

Digital temperature control • Interior fan-forced cooling • Slide-out wooden or chrome shelves . Interior lighting . Factory installed lock . Black cabinet User-reversible door swing • Stainless steel trimmed glass door • Pro style handle Commercially listed to NSF standards • Built-in or freestanding capable









**MODEL: SCR1225B** 

More choices:



#### SCR1536BG

33 %" H x 14 ¾" W x 22 ¾" D 2.45 cu.ft. · 245 kWh/year

#### **ALBV15**

31 1/2" H x 14 3/4" W x 23 1/2" D 2.3 cu.ft. · 270 kWh/yr



Store beverages and white or sparkling wine in an easy fit that matches our 15" line



#### **PRODUCT FEATURES**

Digital temperature control • Stainless steel trimmed glass door • Pro style handle Interior fan-forced cooling Recessed LED lighting • High temperature alarm Open door alarm • Sabbath mode setting • Factory installed lock Commercially listed to NSF standards • Built-in or freestanding capable









**MODEL: SCR1536BG** 













#### CL181WBV

34" H x 17 1/2" W x 23 1/2" D 2.9 cu.ft. · 255 kWh/yr

True elegance with a seamless stainless steel door trim







**MODEL: CL181WBV** 

**18**" WIDE

#### **PRODUCT FEATURES**

Seamless stainless steel trimmed glass door • Digital controls • White LED lighting Black interior • Adjustable spill-proof glass shelves • Slotted floor Sabbath mode setting • Open door & temperature alarms • Fan-forced cooling Sealed back • Right angle plug • Professional handle • Commercially listed to NSF standards • Built-in or freestanding capable



#### **Cabinet Options**









#### **SCR1841B** 34 ¼" H x 17 ¾" W x 23 ½" D

SCR1841BADA





2.7 cu.ft. · 270 kWh/year Great for storing beverages and white or sparkling wine under the counter







#### **PRODUCT FEATURES**

Digital thermostat • Interior LED lighting • Interior fan-forced cooling • Factory installed front lock • Automatic defrost operation • Stainless steel trimmed glass door • Pro style handle • Adjustable shelves • Sealed back design • Commercially listed to NSF standards Built-in or freestanding capable

#### **Door Options**





#### **Cabinet Options**



**MODEL: SCR1841B** 

More choices: REF FZR









# Beverage Centers



33" H x 19" W x 17" D

#### SPR4890SADA 32 ½" H x 19" W x 17" D



#### SPR4890SPNR

33 %" H x 19" W x 17 3/4" D

3.13 cu.ft. · 259 kWh/yr Unique shallow depth for easier fit







19" WIDE



#### **PRODUCT FEATURES**

Shallow depth under 18" • Glass door with seamless stainless steel trim Approved for outdoor use • Factory-installed lock • Adjustable glass shelves LED lighting • Dial thermostat located inside • Sealed back Right angle plug • Professional handle in stainless steel Commercially listed to NSF standards • Built-in or freestanding capable

#### **Door Options**







More choices: REF





**MODEL: SPR4890S** 

#### AL57G

32" H x 23 5%" W x 22 5%" D 5 cu.ft. · 270 kWh/year



Sized at 32" for installation under ADA complaints counters



24" WIDE

#### **PRODUCT FEATURES**

Dual zone operation for red and white wine • Stainless steel trimmed user-reversible glass door • Stainless steel trimmed wooden shelves Recessed LED lighting • Digital thermostat with LED readout for each section • Professional style handle • Factory installed lock Commercially listed to NSF standards • Built-in or freestanding capable

#### **Door Options**



#### **Cabinet Options**





**MODEL: AL57G** 

More choices: REF



# **Beverage Centers O**



#### **SCR2466B**

34 1/4" H x 23 1/2" W x 23 3/8" D

#### **ALBV2466**

31 %" H x 23 ½" W x 23 %" D



4.2 cu.ft. · 295 kWh/yr

Meets both residential and commercial standards







#### **PRODUCT FEATURES**

ADA or standard height choices • Glass door with seamless stainless steel trim Digital controls with wide range for beverages or food • Factory installed lock Adjustable chrome shelving • Slotted floor • LED lighting • Professional handle Sabbath mode • Temperature alarm • Commercially listed to NSF standards Built-in or freestanding capable

#### **Door Options**







More choices:





Shown: ALWC532PNR Wine Cellar with matching ALBV2466PNR Beverage Center finished with custom door panels

**MODEL: SCR2466B** 

# Combination Wine/Beverage Centers

#### **ALFD24WBV**

32"/33 1/2" H x 23 3/8" W x 22 3/4" D 4.6 cu.ft.

Use under 32" height for ADA applications, with adjustable legs and a kickplate cover for standard height





#### **PRODUCT FEATURES**

French door design with two separate temperature zones Adjustable from 32" to 33 1/2" high with kickplate cover included Seamless stainless steel trimmed glass doors Digital controls for each zone Factory installed locks • Combination of wooden wine shelves and glass beverage shelves • LED lighting • Open door and high temperature alarms Fan-forced cooling • Sabbath mode setting • Sealed back • Right angle plug









**MODEL: ALFD24WBV** 

#### CL242WBV

34 ½" H x 23 %" W x 23 %" D 5.1 cu.ft.

Ultra thin doors with seamless stainless steel door trim and low-e glass





#### **PRODUCT FEATURES**

French door design with two separate temperature zones • Seamless stainless steel trimmed low-e glass doors • Digital controls for each zone • Factory installed locks Combination of stainless steel trimmed wood and wire shelves • LED lighting in a white hue • Open door and high temperature alarms • Fan-forced cooling Sealed back . Right angle plug



**Cabinet Options** 



**MODEL: CLFD242WBV** 

More choices:



# **Combination Wine/Beverage Centers**



#### **SWBV3067B**

34 3/8" H x 29 1/2" W x 22 1/2" D 5.8 cu.ft.

Add more options to vour undercounter space by storing both wine and beer in this unique combination model







30" WIDE

#### **PRODUCT FEATURES**

Dual zones for red wine or white wine and beer storage Automatic defrost with fan-forced cooling • Digital temperature control Interior LED lighting • Black interior and exterior cabinet • Factory installed locks for each section • Stainless steel kickplate • Seamless stainless steel trimmed glass doors • Commercially listed to NSF standards Built-in or freestanding capable

Door





More choices:





#### **MODEL: SWBV3067B**

#### **SWBV3071**

34" H x 29 1/2" W x 23 1/2" D

Wood trimmed shelves for a classic look under the counter







**MODEL: SWBV3071** 

30" WIDE

#### **PRODUCT FEATURES**

French door design with two separate temperature zones Digital controls • Factory installed locks • LED lighting in a white hue Adjustable wooden shelves • Adjustable wood-trimmed black wire shelves Slotted floor • Professional handles • Sabbath mode setting Fan-forced cooling • Open door and high temperature alarm Right angle plug • Sealed back • Built-in or freestanding capable

Door

SUMMIT APPLIANCE DIVISION FELIX STORCH, INC. ISO 9001:2015 CERTIFIED

## Wine Cellars

#### **SWC007**

32  $\mbox{$\frac{1}{4}$}$ " H x 5  $\mbox{$\frac{7}{8}$}$ " W x 20  $\mbox{$\frac{7}{8}$}$ " D 7 Bottles



Perfect for filling in leftover undercounter spaces with a fully featured solution for wine storage







#### **PRODUCT FEATURES**

ADA compliant height • Digital temperature control • Interior fan-forced cooling Recessed LED lighting • Stainless steel trimmed glass door • Pro style handle Open door & high temperature alarm • Sabbath mode setting • Right angle plug Sealed back for easier cleanup • Angled floor for open bottle storage User-reversible door swing • Black cabinet • Built-in use only







**MODEL: SWC007** 

#### **SWC1224B**

34 %" H x 11 %" W x 22 %" D 21 Bottles

At just 12" wide, the SWC1224B makes great use of space in an elegant design



22



#### **PRODUCT FEATURES**

Digital temperature control • Interior fan-forced cooling
Slide-out wooden or chrome shelves • Interior lighting
Factory installed lock • Black cabinet • User-reversible door swing
Stainless steel trimmed glass door • Pro style handle
Commercially listed to NSF standards • Built-in or freestanding capable











**MODEL: SWC1224B** 

### Wine Cellars 🛭

#### **SWC1535B**

33 %" H x 14 ¾" W x 22 ¾" D 33 Bottles

#### **ALWC15**

33 ½" H x 14 ¾" W x 22 ½" D 33 Bottles



Keep your collection stored in style with this fully featured, user-friendly wine cellar





#### **PRODUCT FEATURES**

Digital temperature control • Stainless steel trimmed glass door • Pro style handle • Interior fan-forced cooling Recessed LED lighting High temperature alarm • Open door alarm • Sabbath mode setting Factory installed lock • Commercially listed to NSF standards Built-in or freestanding capable

#### Door

#### **Cabinet Options**



















MODEL: SWC1535B

### CL15WC

34 1/2" H x 15" W x 23 3/8"D 34 bottles

Ultra thin doors with energy efficient low-e glass and elegant seemless stainless steel door trim





15" WIDE

#### **PRODUCT FEATURES**

Ultra thin low-e glass doors • Seamless stainless steel trim Digital controls • Factory installed lock • Stainless steel trimmed wooden shelves LED lighting in a white hue • Open door and high temperature alarms Fan-forced cooling • Sealed back • Right angle plug • Built-in or freestanding capable

Door

#### **Cabinet Options**





More choices:





**MODEL: CL15WC** 

#### CL18WC

34" H x 17 1/2" W x 23 1/2" D 29 bottles

Seamless stainless steel door trim for elevated style







#### **PRODUCT FEATURES**

Seamless stainless steel trimmed glass door • Digital controls White LED lighting • Black interior • Adjustable spill-proof glass shelves Slotted floor • Sabbath mode setting • Open door & temperature alarms Fan-forced cooling • Sealed back • Right angle plug • Professional handle Commercially listed to NSF standards to NSF-7 • Built-in or freestanding capable

Door









**MODEL: CL18WC** 

More choices:



#### SWC1840B • SWC182Z

34 ¼" H x 17 ¾" W x 23 ½" D 34 Bottles • 28 Bottles

### SWC1840BADA • SWC182ZADA 🛵

32" H x 17 ¾" W x 23 ½" D 34 Bottles • 28 Bottles

Convenient 18" size offers more capacity in a narrow footprint



24" WIDE

### **PRODUCT FEATURES**

Dual or single zone option • Digital thermostat • Interior LED lighting Interior fan-forced cooling • Factory installed front lock • Automatic defrost operation Stainless steel trimmed glass door • Pro style handle • In black finish Adjustable wine shelves Sealed back design . Commercially listed to NSF standards • Built-in or freestanding capable





**Cabinet Options** 



More choices: REF FZR )









**MODEL: SWC182Z** 




#### **SWC24GKS**

34 1/4" H x 23 3/8" W x 23 3/4" D 42 bottles

Modern style and convenience with fingerprint-free door trim in black stainless steel







#### **PRODUCT FEATURES**

Seamless black stainless steel door trim in fingerprint-free matte finish French door design with two separate temperature zones Digital controls for each zone • Factory installed locks Stainless steel trimmed wooden shelves • LED lighting in a white hue Open door and high temperature alarms • Active charcoal filtration system Professional handles • Fan-forced cooling • Sealed back • Right angle plug Built-in or freestanding capable









#### **CLFD24WC**

34 1/2" H x 23 1/8" W x 23 3/8" D 42 bottles

Low-e glass door in a seamless stainless steel trim for luxury built to last





#### **PRODUCT FEATURES**

French door design with two separate temperature zones Seamless stainless steel trimmed low-e glass doors • Digital controls for each Factory installed locks • Stainless steel trimmed wooden shelves LED lighting in a white hue • Open door and high temperature alarms Fan-forced cooling • Professional handles • Sealed back • Right angle plug Built-in or freestanding capable

Door

**Cabinet Options** 



More choices:

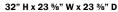


**MODEL: CLFD24WC** 

#### SWC530BLBIST

34 1/4" H x 23 5/8" W x 23 3/8" D

#### **SWC530BLBISTADA**





Fully featured for dual zone storage and available in a lower ADA compliant height



24" WIDE

#### **PRODUCT FEATURES**

Dual zone operation for red and white wine • Stainless steel trimmed user-reversible glass door • Stainless steel trimmed wooden shelves Recessed LED lighting • Digital thermostat with LED readout for each section • Professional style handle • Factory installed lock Built-in or freestanding capable

Door

**Cabinet Options** 







**MODEL: SWC530BLBIST** 

#### SWC532BLBIST

34 ¼" H x 23 ½" W x 23 ¾" D

#### ALWC532

31 %" H x 23 ½" W x 23 %" D



### 46 bottles

Commercial approved design with heavy duty full extension shelving





#### **PRODUCT FEATURES**

ADA or standard height choices • Glass door with seamless stainless steel trim Digital controls • Full-extension shelving on ball-bearing glides Stainless steel trimmed black wire shelves • Factory installed lock Slotted floor • LED lighting • Professional handle • Sabbath mode Temperature alarm • Commercially listed to NSF standards Built-in or freestanding capable





**Cabinet Options** 





**MODEL: ALWC532** 

More choices:



24" WIDE

### Wine Cellars !



#### CL24WC2

34 ½" H x 23 %" W x 23 %" D **46 Bottles** 

Smooth gliding shelves and gently tinted low-e glass door bring modern elegance to your wine collection





#### **PRODUCT FEATURES**

Dual zone operation for red and white wine • Seamless stainless steel trimmed low-e glass door • Digital controls for each section Factory installed front lock • Stainless steel trimmed wooden shelves LED lighting in a white hue • Open door and high temperature alarms Fan-forced cooling • Professional handle • Sealed back • Right angle plug


**Cabinet Options** 





**MODEL: CL24WC2** 





Optional shelving allows (SHELFKIT532) you to safely store produce in your SWC532BLBIST or ALWC532 wine cellar

#### SCR610BLCH

34" H x 23 5/8" W x 23 1/2" D 20 bottles

Commercial grade design with heavy duty steel shelves that lets you display champagne & sparking wine



24" WIDE



#### **PRODUCT FEATURES**

Stainless steel shelves specially sized for wider champagne & sparkling wine bottles • Angled shelving design for label display Stainless steel interior walls for true durability • Glass door with stainless steel trim • LED lighting in a blue hue • Digital controls • Factory installed lock • Professional handle • Fan-forced cooling • Sealed back Right angle plug • Commercially listed to NSF standards Built-in or freestanding capable

#### **Door Options**









More choices:







**MODEL: SCR610BLCH** 

#### SCR610BLX

34" H x 23 5/8" W x 23 1/2" D 40 bottles

Our commercial "X" series shelving creates the look of a classic wine cellar with the added convenience of more temperature control





#### **PRODUCT FEATURES**

Unique diamond style shelving in stainless steel • Rubberized shelf trim in black finish . Stainless steel interior walls for true durability Glass door with stainless steel trim • LED lighting in a blue hue • Digital controls • Factory installed lock • Professional handle • Fan-forced cooling Sealed back • Right angle plug • Commercially listed to NSF standards Built-in or freestanding capable

#### **Door Options**







**MODEL: SCR610BLX** 

More choices:







34 3/8" H x 29 1/2" W x 22 1/2" D **66 Bottles** 

Seamless door trim brings true elegance under the counter







MODEL: SWC3066B

30" WIDE

#### **PRODUCT FEATURES**

Dual zones for red and white wine storage • Wooden shelves in modern black finish • Automatic defrost with fan-forced cooling Digital temperature control • Interior LED lighting • Black interior and exterior cabinet • Factory installed locks for each section Seamless stainless steel trimmed glass doors • Commercially listed to NSF standards • Built-in or freestanding capable

Door



More choices: R/F





#### **SWC3668**

34 1/4" H x 35 3/8" W x 23 1/2" D

#### SWC3668ADA

31 1/2" H x 35 3/8" W x 23 1/2" D



Generous storage capacity with dual zone versatility







36" WIDE

#### **PRODUCT FEATURES**

Dual zones for red or white wine storage • Digital temperature control Interior fan-forced cooling • Recessed LED lighting • Seamless stainless steel trimmed glass doors • French door swing • Wooden shelves in jet black finish • Factory-installed front locks • Sealed back for easier cleanup Black cabinet • Built-in or freestanding capable

**MODEL: SWC3668ADA** 

Door



More choices: R/F



#### **BIM680SPUMP**

33 5%" H x 14 7%" W x 22 5%" D

#### 62 lbs. clear ice/day

Available with an internal pump or as a gravity drain system, the versatile BIM680S icemakers can be used inside or outdoors in any home or commercial setting









#### **PRODUCT FEATURES**

Complete 304 grade stainless steel exterior • Weatherproof design for outdoor use User-reversible door swing • Internal pump or gravity drain system Produces gourmet style bell-shaped cubes • Frost-free operation Must use with drain • Sealed back for easier cleanup • Ice scoop included Made in South Korea • Commercially listed to NSF standards Built-in or freestanding capable

#### **Door Options**



#### **Cabinet Options**





**MODEL: BIM680SPUMP** 

### BIM44G

33" H x 14 1/2" W x 23 1/2" D

#### **BIM44GADA**

32 3/8" H x 14 1/2" W x 23 1/2" D



#### 50 lbs. clear ice/day

Available in standard or ADA compliant height, the BIM44G units are ENERGY STAR certified as commercial batch-type icemakers



**15**"



#### **PRODUCT FEATURES**

Internal pump • Insulated storage bin helps keep ice frozen longer Clear ice production • Automatic defrost operation • Must use with drain Black or stainless steel cabinet • Commercially listed to NSF standards Built-in or freestanding capable

#### **Door Options**



#### **Cabinet Options**



More choices:



\*Note: Default door swing is LHD. For a traditional right hand door swing, add option "RHD" when ordering



**MODEL: BIM44G** 

#### **BIM25H34**

33 ¾" H x 15 1/8" W x 21" D

#### **BIM25H32**

32 ¼" H x 15 ½" W x 21" D



#### 12 lbs. crescent ice/day

Drainless operation offers a more efficient performance, with the flexibility to install in virtually any space







#### **PRODUCT FEATURES**

No drain or pump required • Lower storage compartment Insulated storage bin • Complete 304 grade stainless steel exterior Manual defrost operation • User-reversible door swing • Right angle plug Sealed back for easier cleanup • Manual defrost operation Ice scoop included • Built-in or freestanding capable

#### **Door Options**









### **BIM18**

34 1/4" H x 17 3/4" W x 24" D

#### BIM18ADA

31 %" H x 17 ¾" W x 24" D



8 lbs. crescent ice/day Unique 18" width for standard of ADA compliant spaces







#### **PRODUCT FEATURES**

No drain or pump required • Insulated storage bin Frost-free operation • Factory installed lock • Digital temperature controls Extra chrome shelves • Sealed back • Built-in or freestanding capable

#### **Door Options**



#### **Cabinet Options**



More choices: REF













#### **SBC15 SERIES**

34 1/4" H x 15" W x 22 1/2" D (1) 1/6 keg • 280 kWh/yr

Just 15" wide for an ideal fit in home bars







#### **PRODUCT FEATURES**

Holds a 1/6" (sixtel) keg • Tap kits for beer, wine, coffee, or kombucha Digital controls • Wide temperature range • Factory installed front lock Tap cool system • Stainless steel floor cover • Guard rail & caster set included 2-piece stainless steel drip tray • Chrome shelves included • Sealed back Pro style handle • Commercially listed to NSF standards • Built-in or freestanding capable

#### **Door Options**







**MODEL: SBC15BEER** 











#### SBC677BI SERIES

34 ½" H x 23 5%" W x 25 ¾" D  $(1) \frac{1}{2}$ ,  $(1) \frac{1}{4}$  or  $(2) \frac{1}{6}$  kegs • 308 kWh/year

Our most deluxe residential beer cooler utilizes fully frost-free operation and innovative tap construction to reduce foam and serve beer at its best







#### **PRODUCT FEATURES**

Standard unit holds a full half keg (TWIN models hold two 1/6 kegs) Complete tap kit with 5 lb.  ${\rm CO_2}$  tank and regulator  $\bullet$  Sankey American tap and draft arm included • Interior digital thermostat • Innovative cold pipe draft system keeps beer colder and reduces foam • Factory installed front lock • 2-piece stainless steel drip tray • Durable guard rail in brushed stainless steel Interior • LED lighting Stainless steel interior floor • Designer kickplate in stainless steel • Black cabinet 2 glass shelves included to convert to a refrigerator • Built-in or freestanding capable

#### **Door Options**







**MODEL: SBC677BI** 





34 1/4" H x 23 3/4" W x 25" D  $(1) \frac{1}{2}$ ,  $(2) \frac{1}{4}$  or  $(3) \frac{1}{6}$  kegs • 308 kWh/year

Solidly constructed with a commercial grade design, the SBC6950S series offers a versatile, durable option for outdoor spaces









24" WIDE

#### **PRODUCT FEATURES**

Holds a full half keg, two quarter slims, or three sixtels Weatherproof design with a complete 304 grade stainless steel exterior Available with beer, wine, or cold brew coffee tap kits • Professional handle horizontally mounted across the door • Digital controls with a display in Celsius or Fahrenheit • Factory installed front lock • Self-closing reversible door Casters included for portable use • Hammered aluminum interior Stainless steel floor cover • Open door & high/low temperature alarms

LED interior lighting • Sealed back • Built-in or freestanding capable

Door





### **SBC58BLBIADA SERIES** SBC56GBIADA SERIES (GLASS)

32 1/4" H x 23 5/8" W x 23 1/2" D (1) 1/4 or (2) 1/6 kegs

The industry's only kegerator designed to fit under lower ADA compliant counters!







#### **PRODUCT FEATURES**

Holds two 1/6" (sixtel) kegs • Complete tap kit with 5 lb. CO2 tank and regulator • Sankey American tap and dual tap draft arm included • Dial thermostat • White interior and switchable light for improved visibility • Interior CO2 tank holder for added space savings Stainless steel floor cover • Guard rail included for neater service 2-piece stainless steel drip tray • Stainless steel or glass door Built-in or freestanding capable • Commercially listed to NSF standards

#### **Door Options**







More choices: REF



**MODEL: SBC58BLBIADA** 



**MODEL: SBC6950STRIPLE** 

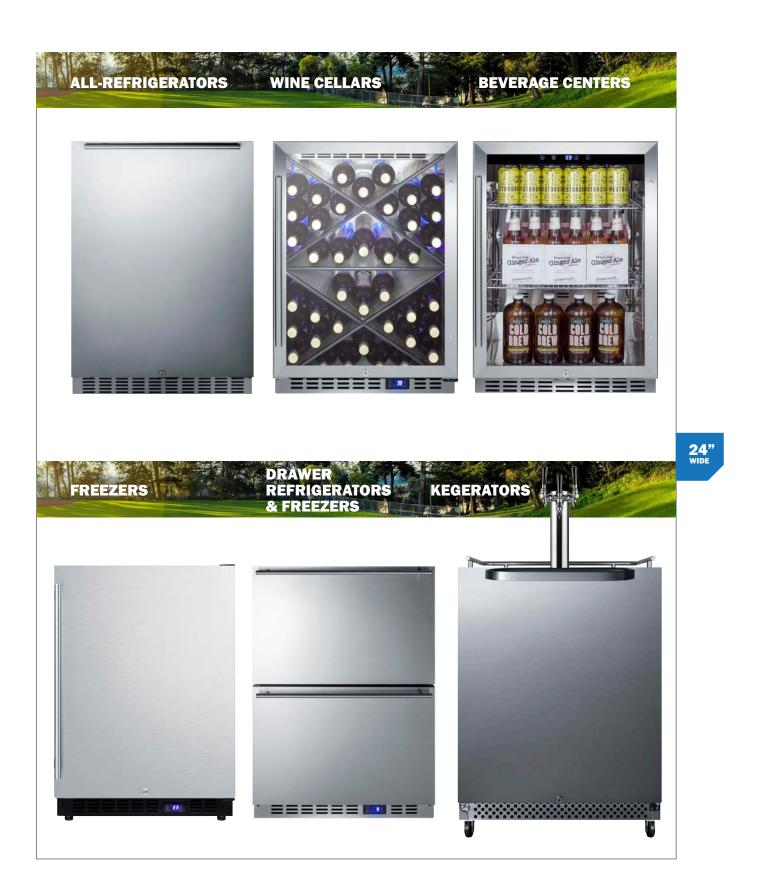
# **Outdoor Refrigeration**

Our selection of weatherproof refrigeration is available in a range of sizes and styles, all with 304 grade stainless steel construction for long-lasting use in any season. Learn more at summitappliance.com/outdoor or request a catalog detailing our full outdoor lineup.





# **Outdoor Refrigeration**



# **Built-In Fully Integrated Appliances**

In addition to our extensive line of undercounter appliances, Summit offers a range of refrigeration and cooking models designed for built-in or fully integrated installation.



EUROPEAN SPEED OVENS

24" WIDE BUILT-IN MICROWAVES

24" & 30" OVER-THE-RANGE MICROWAVES

30" WIDE GAS WALL OVENS MADE IN ITALY



CMV24 18" H x 23 ½" W x 21 %" D



**OTR24** 15 1/8" H x 23 3%" W x 13 3/4" D



MHOTR24SS 16 ¾" H x 23 ½" W x 16 ¾" D



**SGW030SS** 27" H x 29 ½" W x 22 5%" D

#### BOTTOM FREEZER REFRIGERATORS



#### \* More choices in larger & smaller sizes

#### **FULL-SIZED BUILT-IN WINE CELLARS**



**SWC1127B** 55 34" H x 23 1/2" W x 26 1/2" D



**SWCP2163**69 ½" H x 23 ½" W x 26 ½" D

#### **FULLY INTEGRATED WINE CELLARS**



**VC28S** 18 1/8" H x 23 1/4" W x 22 1/8" D



**VC60D** 34 %" H x 23 ¼" W x 22 %" D

#### **DISHWASHERS: 18" & 24"**



**DW18SS4ADA** 32 1/4" H x 17 1/4" W x 22 3/8" D



**DW2435SSADA** 32.0" H x 23.5" W x 22.38" D

<sup>\*</sup> More choices in larger & smaller sizes

# **Energy Saving Door Tints**

All Summit glass door models can be customized with our unique tinted door option. Available in five different styles, Summit door tints provide added protection by rejecting UV rays and reducing glare.

#### **MIRROR (OPTION T1)**



Nearly opaque tint offers maximum energy savings and a unique mirrored look

SOLAR ENERGY REJECTION 85%

GLARE REDUCTION 87%

UV REJECTION 99%

VISIBILITY 12%

#### **DARK SMOKE (OPTION T1S)**



Reflective film with a near opaque look offers high energy savings

SOLAR ENERGY REJECTION 74%

GLARE REDUCTION 83%

UV REJECTION 99%

VISIBILITY 15%

#### **MIDNIGHT BLUE (OPTION T2)**



Reflective film in deep blue finish for high energy savings and moderate interior visibility

SOLAR ENERGY REJECTION 69%

GLARE REDUCTION 69%

UV REJECTION 99%

VISIBILITY 28%

### **LIGHT BLUE (OPTION T3)**



**T2** 

**T3** 

**T4** 

38



Similar look in a lighter hue with more interior visibility

SOLAR ENERGY REJECTION 54%

GLARE REDUCTION 47%

UV REJECTION 99%

VISIBILITY 48%

### **LIGHT SMOKE (OPTION T4)**





Subtle, nearly transparent tint for moderate protection and full interior visibility

SOLAR ENERGY REJECTION 29%

GLARE REDUCTION 26%

....

UV REJECTION 99%

VISIBILITY 67%

### **Custom Door & Handle Finishes**

Create the perfect look under the counter with our assortment of custom door finishes and designer handle options.



