

| AREA STATEMENT | |
|--|--------------------------|
| Fotal Site Area | To be advised |
| 3uilt up Area | 147045 SQ FT |
| SETBACKS CONSIDERED Front Rear ∟eft Right | 50' 50' 30' 30' |

SITE PLAN - OPTION 1

1" = 100'-0"

| ^{theet Name:} SITE PLAN - OF | |
|--|-----------------------------|
| ^{Sheet Id:} A101 | |
| Date: | Scale: As indicated @11x17" |
| | |



| | | andelle * - |
|-------------------------------|--------|----------------|
| | | |
| | | |
| neet Name: Option 1 - Viev | v 01 | N |
| heet ld: A102 | | |
| ate: | Scale: | @11x17" |





AREA STATEMENT

| al Site Area | To be advised |
|-------------------------------|--------------------------|
| t up Area | 101060 SQ FT |
| BACKS NSIDERED nt ir | 50' 50' 30' 30' |

SITE PLAN - OPTION 2

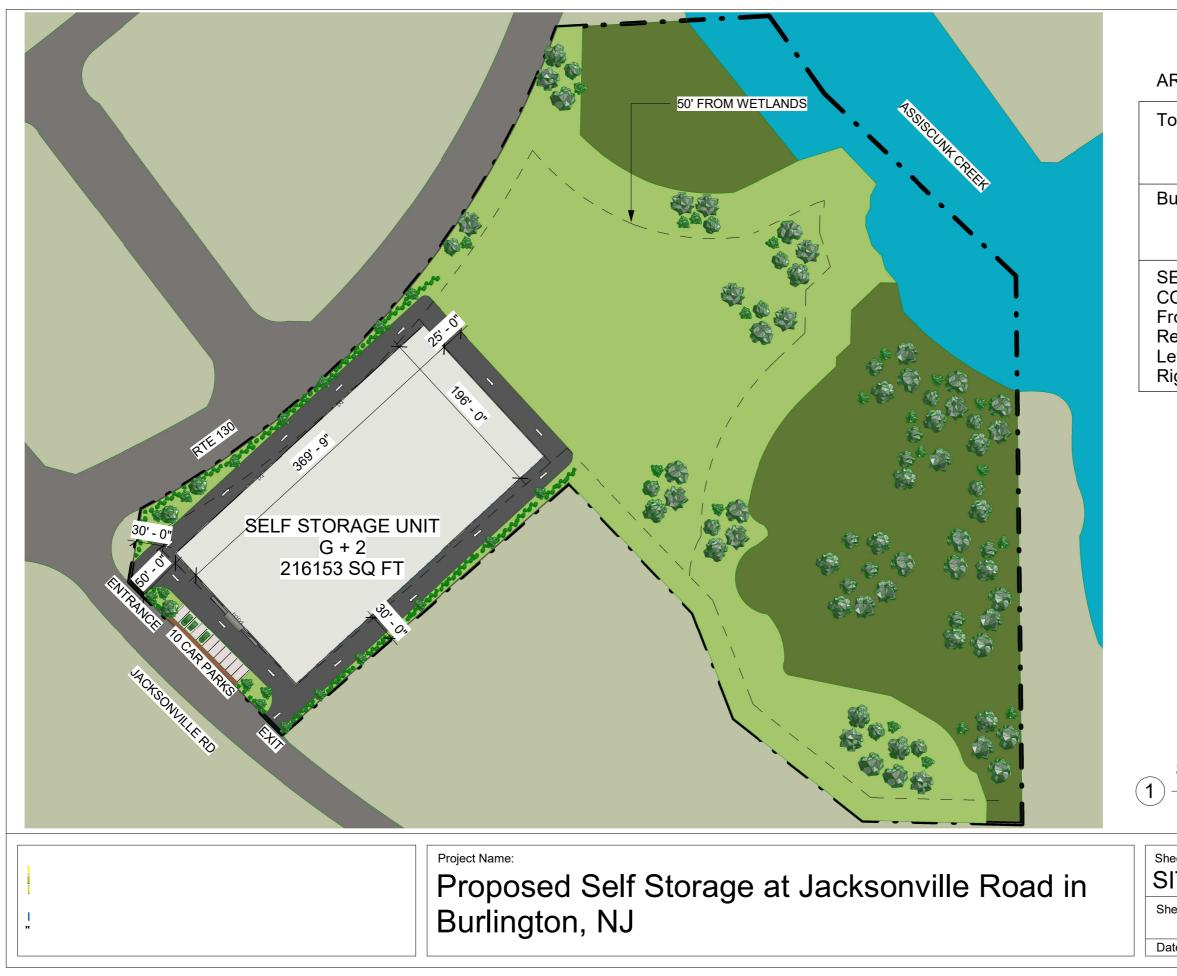
Sheet Name: SITE PLAN - OPTION 2 Sheet Id: A104 Date: Scale: As indicated @11x17"



| | | # ³¹ |
|-------------------------------|--------|-----------------|
| | | |
| | | |
| | | |
| | | |
| neet Name: Option 2 - View | 01 | |
| heet ld: A105 ate: | Scale: | @11x17" |
| | 1 | |








AREA STATEMENT

| Fotal Site Area | To be advised |
|--|--------------------------|
| Built up Area | 216153 SQ FT |
| SETBACKS CONSIDERED Front Rear ∟eft Right | 50' 50' 30' 30' |


SITE PLAN - OPTION 3

1" = 100'-0"

| neet Name: SITE PLAN - OF | ντιο | N 3 | N |
|------------------------------|--------|------------|-------------|
| heet ld: A108 | | | |
| ate: | Scale: | As indicat | ted @11x17" |



| peet Name: Option 3 - View 01 | |
|----------------------------------|--|
| heet Id: A109 | |
| ate: Scale: 12" = 1'-0" @11x17' | |



| peet Name: Option 3 - View 02 |
|---|
| heet ld: A110 ate: Scale: 12" = 1'-0"@11x17" |
| |