



PINEY WOOD MODEL A FORD CLUB

VOLUME 48 - ISSUE 11 --- November - 2022

Inside This Issue

PWA Web Address: www.pineywoodmafc.com

From the President's Desk	2	Fireball Pumpkin Pie	19
Oct. Meeting Minutes	3	Tech Corner	20
October Events	4		22
Christmas Invitation	12	For Sale	24
Texas Tour	13	Supporting Friends who support PWA	28
PWA Membership Form	14	PWA Club History	30
What's on the Calendar	15	International Order of the Rubber Chicken	31
Sunshine Report	17	2022 Officers and Chairpersons	32
Coats for the Winter Mode	18	•	

MOTTO

To promote and stimulate the preservation, restoration, and maintenance of the Model A Ford automobile

QUALIFICATIONS

Any person sincerely interested in the Model A Ford automobile and the purpose of this club shall be eligible for membership as an active member.

The Ford Squeaks Page 1 of 32

From the President's Desk

By: David Teale



Dear Model A Friends,

Happy Thanksgiving everyone! November is finally here. I hope everyone had a chance to participate in at least one of the tours this past couple of months. The weather is starting to turn so get that last bit of mileage recorded and enjoy the great drives.

Our regular club meeting will be on November 8th at Valley Ranch. We will be voting on our officers and committee members for 2023. Nominations for board members and officers is always welcome and we will be collecting recommendations up to the last minute. Please reach out with your nominations or if you are willing to volunteer for a position. Our board of directors will take your information. Please contact them before our next meeting so we have an updated list to review. Do not worry about the position. All of us are still here and willing to help. Can't wait to see the results. It's our people that make the club exciting and fun.

Remember to contact Susan Cherry and RSVP for the PWA Christmas Party. The party is December 10th at the Walden Yacht Club and it's just around the corner. The deadline for signup is December 1st so don't wait. You don't want to miss out on a great event. A special thanks goes to Susan for organizing this event each year.

If you haven't already paid your club dues, it's time again. We are hoping to have all of the dues collected by the end of the year to help us with tour expenses. Please plan to bring your \$25 to the club meeting.

Check your emails for Rich's updates on mileage. As you know, we have a MAFCA award we are shooting for to win. Even if you didn't signup for the contest, please provide Rich with your mileage information. We are a driving club, so I am hoping to see some new records this year.

The Tomball Holiday Parade is approaching fast on November 19th right after our regular meeting at Valley Ranch. Make a note on your calendars. Another really fun event followed by a club lunch at Goodson's in Tomball. Stay tuned for more detailed information. I am looking forward to seeing everyone soon.

Let's Hit the Road!

The Ford Squeaks Page 2 of 32

PWA Meeting Minutes – October 8, 2022

Piney Wood Model A Club October 8, 2022 Meeting Jim & Kathy Hartzog's Home

President David Teale opened the meeting at 10:08.

Mitzi Shaddix led the group in prayer and David led the group in The Pledge of Allegiance.

Mitzi made a motion to accept the September meeting minutes and Ron seconded the motion. The motion passed.

David reminded everyone that it was getting close to the end of the year and Rich Haut would be looking for members' 2022 miles driven. Some members signed up for the MAFCA Mileage Award where you try to reach a goal of 800 miles per year.

There's a signup sheet on the table for Texas Tour Committees. Please sign up to help.

2023 Dues are due.

The club is looking to fill several Officer and Board Member positions for 2023. If you're interested or have a suggestion, please see a board member.

Susan Cherry said an email will be coming out reminding everyone the Christmas Party will be the second Saturday of December at the Walden Yacht Club. She may have Sweetheart Tour information in November.

David thanked Jim and Kathy Hartzog for hosting the off-site meeting and Craft Bazaar.

Kathy told everyone that she and Delores Ross prepared snacks for everyone.

Ron Cherry reminded everyone that the group going to the Gulf Coast Tour in Beaumont would leave from the Kroger on FM 1488 Friday morning, October 14, 2022 at 9:00. We would drive through Splendora and then to Liberty for lunch. He and Susan would meet up with the group along the way. On Sunday, October 16, 2022 the trip home will be straight back on Hwy 90.

Elaine Bullard gave a few directions for how the Craft Bazaar would work.

After the meeting, a successful Craft Bazaar was held and enjoyed by all.

The Ford Squeaks Page 3 of 32

October Events 2022

By: Troy Walling

The Month of October was a very busy month
for all the members of our Club.
Some joined the Gulf Coast in Beaumont
Others the Autumn Trails in Winnsboro
One in the Peanut Festival in Grapeland
With Leisurely Drives up the Natchez Trace and Blue Ridge Parkway
Our Club was well-represented in many areas of the state



Spindletop near Beaumont, Texas

The Ford Squeaks Page 4 of 32



A beautiful Line up of Model A's



A welcome break for lunch

The Ford Squeaks Page 5 of 32



A great time was held by all on the Gulf Coast Tour



Model A's on the Autumn Trails Weekend

The Ford Squeaks Page 6 of 32



Models A's touring around Winnsboro



Model A's in the Autumn Trails Parade

The Ford Squeaks Page 7 of 32



Autumn Trails is not complete without Homer



Tex and Charlie (Scarecrow) Willis conversing with Jeff Boyles

The Ford Squeaks Page 8 of 32




Piney Wood A's represented at the 76th Grapeland Peanut Festival



A nice turnout for the 76th Grapeland Peanut Festival

The Ford Squeaks Page 9 of 32



The Bulliard's are cruising the Natchez Trace



The Ford Squeaks Page 10 of 32



The Bulliards Cruising the Blue Ridge Parkway



Thanks to all of our club members for sharing their experiences and Love of the Model A's with others

The Ford Squeaks Page 11 of 32

Piney Wood Model H Ford Club Christmas Party



Come Join the Party!

We'll have food, it'll be fun, and there will be surprises, all in one place.

Saturday December 10, 2022 11:00 AM - 2:00 PM

Place: Walden Yacht Club

13101 Melville Dr.

Montgomery, TX 77356

The Menu will consist of:

- Filet & Pork Loin
- **Buttery Mashed Potatoes**
- Green Beans
- Dinner Roll
- Dessert
- Water & Ice Tea

\$45 per Club Member Cost:

\$50 per Guest

Christmas Attire Dress:

Cash Bar Available

Please List all attendees		1.1
		\$
		\$ \$
		\$\$
	Total	Ś

Please mail this reservation form and your check made payable to Piney Wood Model A Ford Club to: Susan Cherry 1719 Chestnut Ridge Rd Kingwood, TX 77339

Reservations will also be accepted at club meetings. All reservations due by December 1, 2022

The Ford Squeaks Page 12 of 32

2023 Texas Tour WE NEED YOU!



- ✓ Meal Planning
- ✓ Route Planning
- ✓ Hotel Selection
- √ Conference Center
- ✓ Event Planning
- ✓ Entertainment

- ✓ Event Logo
- ✓ City Liaison
- ✓ Much More

See Troy Walling or David Teale for details

The Ford Squeaks Page 13 of 32

Piney Wood Model A Ford Club (PWA) Membership Application

One Year Family Membership \$25.00 Renewal dues are delinquent after December 31st

Membership is open to anyone who owns, drives, or just appreciates the Model A Ford. PWA recognizes any year, make or model of the Model A Ford from 1928 to 1931. Membership in the *Model A Ford Club of America* (MAFCA) is REQUIRED to become a member of PWA in accordance with our by-laws. Every member of PWA enjoys the same rights, including the right to vote and to hold office in PWA.

Date of Application	Dues being paid for year	(January 1 – December :	31)
	() Renewing members, what y		
	at he had a substant been	Birthday: Month	= 1
tallie			
ipouse		Birthday: Month	Day
Address		Anniversary: Month	Day
city	State Zip	Email	
Phones: Home	Cell	Cell (spouse)	
Children under 18 years of age	b		
Names		Birthday: Month Day	
-		Birthday: Month Day	
-		Birthday: Month Day	
What is your MAFCA member	number?	required for PWA membership	
Are you a member of any other			
Are you a member or any othe	automobile clubs:		
Model A's Owned: YEAR, MOD	EL BODY STYLE CONDITIONS		
vioue a 3 owned. TEAK, MOD	EC, BODT STILE, CONDITION		
1			
2			
3.			
4			
-			
		* 1 -0 - 0 - 0 - 0 - 0 - 0 - 0 - 0 - 0 -	
5 *Condition: O=original, R=resto	ored, B=being restored, M=modified,	A=apart	

Make Check Payable to: Piney Wood Model A Ford Club

Mail to: Perry Jones

19207 Stanton Lake Dr. Cypress, TX 77433 281-844-0951

The Ford Squeaks Page 14 of 32

What's On The Calendar?

By: Ron Cherry, PWA VP & Tour Coordinator

2022 PWA Calendar of Events

Jan 8 Jan 8 Jan 11 Jan 22	Monthly Breakfast at Harris County Smokehouse PWA Board Meeting following breakfast Monthly Meeting at Valley Ranch Barbeque Journey to the Edge – Edge General Store Tour
Feb 12-13	Annual Sweetheart Tour – LaSalle Hotel in Bryan, TX
Feb 19	Monthly Breakfast at Magnolia Diner
Feb 19	Monthly Meeting at Bullard's Home following breakfast
Mar 5	Monthly Breakfast at Lynn's Table in Old Town Spring
Mar 8	Monthly Meeting at Valley Ranch Barbeque
Mar 12	Annual Safety Check at Copperfield Automotive
Mar 12	Lunch at Romero's Las Brazas following Safety Check
Mar 18	Weekday Tour to Bruce's Rod Shop in Spring, TX
Apr 1-3	Poor Boy Tour in Hallettsville, TX
Apr 9	Monthly Breakfast at Harris County Smokehouse
Apr 9	Monthly Meeting at Ed Holtgraver's Home
May 7 May 10 May 14	Tour to Wings & Wheels Fly-in at Pioneer Flight Museum in Kingsbury, TX Monthly Meeting at Valley Ranch Barbeque Monthly Breakfast at Denny's (2920 at TC Jester)
Jun 4	Monthly Breakfast at Magnolia Diner
Jun 4	Monthly Meeting at the Blaszczak's Home
Jun 12 – 17	MAFCA National Convention and Texas Tour in Kerrville, TX
Jun 25	Visit Spring Cypress Assisted Living Center
Jul 2	Monthly Breakfast at Lynn's Table in Old Town Spring
Jul 4	Woodlands Independence Day Parade
Jul 12	Monthly Meeting at Valley Ranch Barbeque
Jul 15	Weekday Tour to Lone Star Mushrooms in Tomball, TX

The Ford Squeaks Page 15 of 32

Aug 6 Aug 13 Aug 13	Monthly Breakfast at Denny's (2920 at TC Jester) Annual Ice Cream Social at Spring Creek Forest Clubhouse Monthly Meeting immediately following Ice Cream Social
Sep 3 Sep 4 Sep 10 Sep 12 Sep 13 Sep 22 Sep 24	Monthly Breakfast at Magnolia Diner St. Mary's Church Picnic, High Hill, Texas Hummingbird Festival at Kleb Woods Nature Preserve Guy's Night Car Show at Champion Forest Baptist Church Monthly Meeting at Valley Ranch Barbeque Weekday Tour to Lanier Theological Library – DATE CHANGE Gulf Coast Region AACA Hot Dog & Ice Cream Social
Oct 8	Monthly Breakfast at Harris County Smokehouse
Oct 8	Monthly Meeting at Hartzog's Home following breakfast
Oct 8	Annual Craft Fair & Fundraiser at Hartzog's Home
Oct 14-16	Gulf Coast Tour to Beaumont, TX
Oct 21-23	Autumn Trails Antique Car Weekend in Winnsboro, TX
Nov 5	Monthly Breakfast at Lynn's Table in Old Town Spring
Nov 8	Monthly Meeting at Valley Ranch Barbeque
Nov 19	Tomball Holiday Parade (Date Confirmed)
Dec 3	Monthly Breakfast at Magnolia Diner
Dec 10	Annual Christmas Party at Walden Yacht Club

Reminder <u>Piney Wood Membership Fees are Due Now</u> Please send them in today

The Ford Squeaks Page 16 of 32

Sunshine Report

By: Perry Jones, Sunshine Coordinator



Jane Rivers	11/1
Marion Hertzback	11/5
Kristen Brock	11/8
Mitzie Costello	11/10
Armand Casarez	11/12
George Williamson	11/15
Jim Hartzog	11/21
Sheila Williamson	11/23
Rich Haute	11/24
Rex Turner	11/25
Alicia Stevenson	11/29
Ed Holtgraver	11/30







Roger and Tavie Minson	11/1
Jim and Kay Baccus	11/6
Walter and Joyce Whatley	11/9
Dan and Rosetta Kuncts	11/10

The Ford Squeaks Page 17 of 32

Fashionably Speaking

By Fern Davis

Coats For The Winter Mode - 1928-1929



The Fashion Files - Page 84

vet evening capes.

The Ford Squeaks Page 18 of 32

Taste of Home



Fireball Pumpkin Pie

This fireball pumpkin pie recipe takes the traditional fall dessert to a whole new level. Try adding whipped cream or cinnamon on top for some added sweetness. — Taste of Home Test Kitchen, Milwaukee, Wisconsin

TOTAL TIME: Prep: 25 min. Bake: 45 hour + chilling

YIELD: 8 servings.

Ingredients

2 large eggs, room temperature

1 can (15 ounces) pumpkin

1 cup half-and-half cream

3/4 cup sugar

1/4 cup packed brown sugar

3 tablespoons Fireball cinnamon whiskey

1/2 teaspoon pumpkin pie spice

1/4 teaspoon salt

Pastry for single-crust pie (9 inches)

Sweetened whipped cream and cinnamon, optional

Directions

1. Preheat oven to 425° In a large bowl, combine the first 8 ingredients; beat until smooth. Line a 9-in. pie plate with pastry; trim and flute edges. Pour filling into crust.

2. Bake 15 minutes. Reduce heat to 350°. Bake 45-50 minutes longer or until crust is golden brown and top of pie is set (cover edges with foil during the last 15 minutes to prevent overbrowning if necessary). Cool on a wire rack for 1 hour. Refrigerate overnight or until set.

3. If desired, serve with whipped cream and sprinkle with cinnamon.

© 2020 RDA Enthusiast Brands, LLC

The Ford Squeaks Page 19 of 32

TECH FOR YOUR MODEL A FORD

Exhaust Pipe Leak Prevention

By Dennis Rogers

tion to technical editor Roger Kauffman on what of the manifold. It should have about the same type of gaskets can be used successfully to pre- amount of engagement with the manifold all the vent leaks in the exhaust pipe at the connection way around the circumference. You can usually to the manifold. Roger's answer, a little on the wiggle the pipe a little if there is some misalignbrief side, was that no gasket is needed if the alignment is correct. I agree with that but would pipe clamp to get enough movement. With evelike to expand on that a little and add the word rything in place, secure the clamp on the pipe. "fit" along with alignment.

up the flare a little on the end of the pipe. The clamp always seems to close, crimp or distort the flared end of the pipe and is a source of leaks. When reassembling, I (gently) support the pipe with a jack under the pipe. It takes three hands to hold the pipe in place and install the clamp if you don't use a jack. With the jack holding the pipe up, you can get your head in close

The latest issue of Model "A" News had a questo look at the alignment of the pipe with the end ment. If it's bad you may have to loosen the tail I'd also like to stress the importance of using Any time I take an exhaust pipe loose from the original type bolts with brass nuts. Regular nuts manifold, I take a ball peen hammer and open will strip a lot easier when tightening and they are a bear to take off later if you have to remove them - you usually break the bolt.

> I learned this method after a few years of cussing leaky Model A exhaust connections and trying a number of methods that didn't work. Since learning this method, I have not had any problems with leaks.

Volume 64 Issue 11

THE ACCELERATOR

TECHNICALLY SPEAKING

GASOLINE SEDIMENT BOWL

Have you ever installed a new glass sediment bowl assembly or removed the glass bowl to clean out the sediment and found that it leaked after you put it back together, even though you used a new cork gasket? This is not an uncommon experience. The problem lies in the fact that the cork gaskets sold today are porous and the gasoline filters right through them. I recently encountered this problem on a customer's brand new as-



By removing the glass bowl and doing the following I was able to stop the leak.

Sit the glass bowl upright on a level surface; then fit the filter screen in the recess of the bowl. Using a little adhesive like silicone cement will help to keep it in place.

Now apply silicone adhesive either blue or clear to all surfaces of the cork gasket. Place the gasket on top of the glass bowl containing the filter screen. Wait a minute or two, then carefully install the assembly in the correct place in the filter. Adjust the bale and tighten.

TINY TIP: Condenser problems (by Joe Fox, Western Lake Erie A's)

While driving my Model A recently, the engine abruptly shut off for a few seconds before starting back up again on its own. Weird, right! I was concerned, but everything seemed OK, so I kept going. Next time out, it happened again. I tried 'jiggling' the pop-out switch, etc... nothing. Then, after a few seconds, it started and all was OK again. I was really concerned now. I noticed that other accessories still worked, so that eliminated the fuse and wiring to the terminal box. During a subsequent brake test (very close to home) it shut off and did not restart! Got out my VOM (always carry one!) and went through a logical test to find the problem. Boiled down to coil or condenser. So I removed the condenser and found that the ground tab had become unsoldered from the body of the condenser! I was able to pull it right off! Replaced it and it fired right back up. Could have gotten hot enough under the hood to loosen the solder, but my guess is that it was a 'cold joint' right from the start. Either way, it's a good idea to check that tab when installing a new condenser or when experiencing ignition problems.

Also, you can check a condenser with your VOM! Some have a setting specifically for this purpose, and it will read directly in microfarads (μF). There is some question as to the acceptable reading, but somewhere between 200 and 300 µF is generally OK. You can also use the Ohm scale... check Youtube or Google to find detailed instructions for this procedure.

Hopefully there is one (somewhat hidden) takeaway here... If you have a problem with your car, don't just start guessing and 'throwing parts at it'. Use a logical progression of troubleshooting steps to pinpoint the problem, THEN fix it!

The Ford Squeaks Page 20 of 32



PAGE 17

Jim's Tech Tip — Ignition Cam Screws

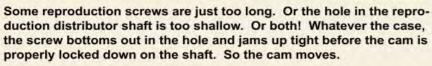
BY JIM CANNON

I have helped a few Model A owners with an unusual problem: For no reason at all, their distributor goes "out of time". They lose power and have to limp home. They reset the timing and the car runs great again, but after a while the same thing happens and they limp home. Gremlins? No.



The problem is that the ignition cam screw may not hold the cam down tightly to the distributor shaft. After a bit of driving, the cam rotates into a more and more "retarded" position and the engine loses power.

In spite of getting out a big screw driver and tightening the screw as much as possible, the cam still moves on them. Why is this? The SCREW that they are using is too long for the hole that is drilled and tapped in the top of the distributor shaft.





The simple fix is to add a washer under the head of the cam screw. Now the cam will get locked down well before the screw bottoms out in the hole. You also want to inspect the underside of the cam; it should have ridges that help lock it down on the shaft. Once the screw is tight, put the rotor on the cam and gently try to turn it on the distributor shaft. It should not move.

If you or a friend encounters this problem with the engine going out of time, I hope my little Tip does the trick for you.

Jim Cannon

copywrite Frisco illustrationsOf com/89401 Have a Model A Day



Roger and Geena went to their financial advisor and received this advice:

Tve crunched the numbers in your retirement account. It is time to figure out which of you will be wearing the mask and which will be driving the getaway car."

REMEMBER: When you bury a body, cover it with endangered plants; it's illegal to dig it up.

The Utah Valley Model A Club, 1537 W. Meadow Ln., Mapleton, UT | utahvalley modelaclub.org | Look for us on Facebook

The Ford Squeaks Page 21 of 32

Bonnie's Bits of Yesteryear

Bonnie Penfield

Who Came Up with 7-UP?

The original drink we now call 7UP was created in October 1929 (just a few short weeks before the infamous stock market crash) by a company owned by Charles Leiper



Grigg. This drink was introduced under the name "Bib-Label Lithiated Lemon-Lime Soda." Definitely not a catchy name. Which is why the name was quickly changed to "7UP – Lithiated Lemon-Lime." Still not catchy, but both names have a fascinating and descriptive word – *Lithiated*.

If you guessed that some form of Lithium was actually used in the drink, you guessed correctly. The original formula contained lithium citrate. Although this seems weird now, at the time7UP was created, Lithium was believed to have a positive effect on a person's overall mood. In fact, when this drink was first put on the market, Lithium was promoted as a key ingredient in its advertising. The drink was said to boost your spirits and make you happier. Since it made its debut



during the depression, most Americans would gladly do anything that could potentially lift their spirits - even if only for a little bit. By the mid to late 1940s, 7UP became the best-selling soft drink in the world.

8

Sentember 2022

The Steering Column

The Ford Squeaks Page 22 of 32

So, why is it called 7UP? Although a common question, there is no obvious or even official answer. But one popular theory is that there were originally only seven ingredients – which could explain the **7** – but what about the **UP**? That part of the name is actually a slam at the other popular soda manufacturer. Coke was selling their soda in 6-ounce bottles only. So Grigg <u>upgraded</u> his soft drink to a 7-ounce bottle of soda. From a marketing perspective, that was a mastermind coup over their main competitor. Today 7UP is currently owned by Keurig Dr Pepper in the United States, and Pepsi in the rest of the world.





Disclaimer: Some materials printed in this magazine may be borrowed from other publications; we wish to thank other clubs for sharing their magazines with us. We are happy to share our articles for publication in other club's magazines. Where known, the sources will be included.

The Ford Squeaks Page 23 of 32

FOR SALE

By Rex McConnel 1930 Coupe with Rumble Seat Excellent condition with Varco Trunk and two side spares Chicle Drab and Copra Drab

For Information call 936-760-9624 or email trishmpeterson@comcast.net









The Ford Squeaks Page 24 of 32

FOR SALE

Webber Carburetor Model 3236Setup for your Model A includes everything needed Choke Cable, exhaust header cast iron collector, 12-volt fuel pump, pressure regulator Fuel line and gauge with mounting bracket.

Asking price \$900 or best offer
The original cost was over \$1200 plus shipping
Please contact David Van De Bogert at **262 325 5206**Or Gregg Zulinski **936 521 9287**







The Ford Squeaks Page 25 of 32

For Sale

By Bill Krumel
1929 Briggs fordor Leather Blind back
This a second-owner car from Nebraska
Beautiful restoration in 1994







The Ford Squeaks Page 26 of 32



For inquiries, please contact

Bill Krumel at 281-455-6205 Doug at 281-786-7187

Some More Funnies

As a teenager I thought growing old Would take a lot longer!

I told my wife she should embrace her mistakes. So she hugged me! Ouch!!!


The Ford Squeaks Page 27 of 32

Supporting Friends Who Support PWA

The following advertisers provide support to our club and the Model A community

Dear Members,

It is very important that we, as a club, support the companies who advertise in our newsletter & directory. Please let them know when you order parts or material, or if you have work done, that you saw their ad in your club newsletter and/or directory.



Web Site: www.snydersantiqueauto.com
E-Mail: Don@SnydersAntiqueAuto.com

Snyder's Antique Auto Parts, Inc. 12925 Woodworth Road New Springfield, OH 44443-9753

Toll-Free! Orders/Info: 888-262-5712 • Fax: 888-262-5713



Web Site: <u>www.brattons.com</u>

Brattons Antique Auto Parts, Inc.

1606 Back Acre Circle Mount Airy, MD 21771

 Order Toll Free:
 800-255-1929

 Fax Toll Free:
 800-774-1930

 Information:
 301 829-9880



Web Site: www.mikes-afordable.com
E-Mail: mike@mikes-afordable.com

Mikes "A"Ford-Able Parts

124 Model A Drive Maysville GA 30558

Phone: (706) 652-3866 • Fax: (706) 652-2492



Web Site: www.snjparts.com

E-Mail: smithjones@spiritcom.net

snjparts@gmail.com

Smith and Jones Antique Auto Parts

60 Wisconsin Street West Columbia, SC 29170

Phone: (800) 422-1928 • Fax: (803) 822-8477

The Ford Squeaks Page 28 of 32

Gulf Coast Powder Coating

8140 CAROLYN SANTA FE, TEXAS 77517

(409) 925-3262 (409) 770-3228

GCPOWDERCOATING@GMAIL.COM

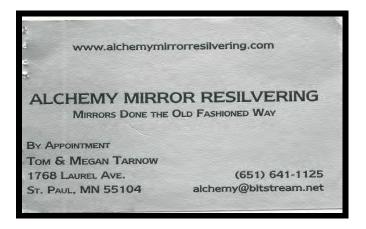














The Ford Squeaks Page 29 of 32



AFTER 43 YEARS LETS LOOK BACK AT SOME PWA CLUB HISTORY

The Following Article, By Gwyn Machacek, Entitled "CRANKED UP IN 1977", Was Published In Our September 1995 & July 2012 Newsletter By Paul Lewis:

"For several years there was talk between Model A'ers about trying to form a Model A Club North of Houston and in Montgomery County. Four people said, "Let's try". Notices were posted everywhere in the Spring, Woodlands, and Conroe area telling of the first gathering to be held August 9, 1977 at the Gulf State Auditorium in Conroe. Those four people were Keith Jenkins, Buddy Moore, Larry and Gwyn Machacek.

Eight families attended the gathering and they all said, "Let's give this club a try". Officers were selected and then one of the big topics of discussion was what can we call ourselves. Suggestions such as; Conroe A's, Montgomery County Motometers, Piney Wood A's, Big Thicket A's and Rambling A's were suggested. It was suggested that a name would be picked at the September meeting. Everyone then browsed through the display of literature on the Model A that Keith Jenkins and Larry Machacek had set up.

At the second meeting the name Piney Wood Model A Ford Club (Piney Wood A's, for short) was chosen and a Newsletter's name of "The Ford Squeaks" was selected. Moreover, the club grew by 4 new members.

By the end of 1977, the newly formed club had 16 families. They were Bryant Baugus, Donald & Cindy Chrisner, John & Judy Davidson, Monte Fine, Jerry Fisher, Thomas Gilbert, Dick Hand, Keith & Marlene Jenkins, Benny Klekar, Tom & Joan Lowery, Larry & Gwyn Machacek, Donald Mog, Buddy & Sandy Moore, Guy & Betty Nightingate, Harold & Carolyn Smith, and Thomas Wilkerson.

The following year (1978) saw the club becoming a chapter of the Model A Ford Club of America (MAFCA). Years later, in 1983, the club became a region in the Model A Restorers Club (MARC). "THE REST IS HISTORY."

At our 35th Anniversary luncheon July 14, 2012, we all receive a souvenir print out of all the Piney Wood A's meeting minutes for 1977. The club today has far surpassed any vision our founding fathers might have had 35 years ago.

We all should be proud of that as we tack on the future years to come and, be very thankful for that meeting held on August 9, 1977 when "Let's Give This Club A Try" received enough "Yes" votes.

The Ford Squeaks Page 30 of 32

The International Order of the Rubber Chicken

By: Dan Kundts, Chairman of the Board

the International Order of the Rubber Chicken-Rules, Regulations and Other Silly Stuff-



At a meeting of the international Order of the Rubber Chicken Society (IORCS), the following rules and silly things have been agreed to and enacted upon. The infamous Rubber Chicken is to be fan and full of frivolity. The purpose of these rules is to provide consistency and fairness for those persons desiring (or not) to acquire the scandalous Rubber Chicken.

Rule #1

If your car causes an unscheduled stop while on tour-

Rule #2

If, while on tour, you delay the group from leaving on time (excepting for bringing donuts & coffee)-

Rule #3

If, after meeting with the group, you have a trailer (or modern car) problem, causing the others to stop alongside the road or be delayed. The first (aka: the Fred Rule)

Rule #4

Rule #5 Passing the Chicken On. Procedures on how to give the chicken away

Rule #5-a

To pass the chicken on to another, the current chicken holder must be on said tour.

Rule #5-b. While broken-down on the side of the road, it is NOT advisable to hand over, throw to or put the chicken inside the broken-down car or its owner or driver. Nor is it advisable to stand alongside any broken-down car taunting the car's owner with the chicken. It also not advisable to have a photo with you standing next to the broken vehicle giving a thumbs-up jester (Dorothy Rule). Injury for violating these Rules is at the current chicken holder's own risk.

Rule #5-c. It is appropriate to pass the chicken at any meal once faces have turned from red and steam is no longer venting from ears, -Or- At any chapter meeting. -Or- If the new recipient requests it (while on the side of the road).

Rule #6

All chapters should name their chicken. It is most appropriate to name the chicken after a member so deserving because of the regularity or quantity of times he/she has had the honorable chicken bestowed up him/her.

Rule #7

Out of respect, the Rubber Chicken shall be honorably retired once its head or both legs has fallen off.

Rule #8

Each chapter should appoint a Colonel Chicken whose job shall be to determine all disputed matters. His/her word is final and not open to debate.

Rule #9

Life Time Achievement Award. The Rubber Chicken shall be permanently given to he/she who run their Model A out of gas while on tour (known as the Pruett Rule of "Don't worry, I have plenty of gas". This is not debatable! Note: an appropriate cubber chicken Mardi-gras necklace may be given in lieu of the original rubber chicken.

The Ford Squeaks Page 31 of 32

2022 Piney Wood Model "A" Ford Club Officer(s) & Chairperson(s)

President:

David Teale dwteale@comcast.net

Vice President & Tour Director:

Ron Cherry ron.cherry2@gmail.com

Secretary & Advertising:

Elaine Bullard elainebulliard53@yahoo.com

Treasurer:

Frank DeLucia frankdelucia@att.net

Board of Directors:

Art Shaddix (1) jashaddix@yahoo.com
Perry Jones (1) jones_perry@hotmail.com
Chris Fredona (2) CFredona@att.net

Susan Cherry (2) rosesandoldlace@gmail.com

Jim Blaszczak (Past President)

Audit:

Tammie Jones (1) jonestg@hotmail.com

Membership & Email Coordinator:

Perry Jones (jones_perry@hotmail.com)

Newsletter:

Troy Walling (troy.39@sbcglobal.net)

National Reporter:

Jackson Garrison. garrisonja427@gmail.com

MAFCA, MARC & MAFFI Representative:

Jackson Garrison. garrisonja427@gmail.com

Safety Coordinator:

Perry Jones (jones_perry@hotmail.com)

Chicken Fraternity, Chairman of the Board:

Sunshine Coordinator:

Mitzi Shaddix mitzishaddix@gmail.coml

Apparel & Accessories:

Marion Hertzbach bearing1@gmail.com

Librarian:

Dan Kundts kundts@Yahoo.com

Technical Seminars:

David Teale dwteale@comcast.net

50 - 50 Drawing:

Sergio Fernandez sergiofernandeztxgmail.com

Christmas Party Committee:

Susan Cherry rosesandoldlace@gmail.com

Mileage Keeper:

Rich Haut richhaut@gmail.com

Media Chairperson:

Alex Brock asbrock@me.com

Community Involvement (OME):

Paul Gross paulgross@earthlink.net

Lady A Activities Coordinator(s):

Kathy Hartzog <u>kathy_cypress@yahoo.com</u>

Model A Tool Crib:

Frank DeLucia frankdelucia@att.net



All newsletter mail should be sent the Editor at address:

The Ford Squeaks - Piney Wood Model A Ford Club

Troy G Walling 40410 Cimarron Way Magnolia, TX 77354

troy.39@sbcglobal.net

"The Ford Squeaks" is the official monthly publication of the Piney Wood Model A Ford Club, Inc. This club is a local chapter of the Model A Ford Club of America (MAFCA), a region of the Model A Restorers Club (MARC), The newsletter is mailed to members, prospective members, and editors of similar publications in exchange for their newsletter. Its purpose is to provide the members with information regarding club activities, upcoming events, Model 'A' restoration and maintenance. Members may publish non-commercial ads at no cost for Model A related items: For Sale, Wanted or Trade. They are also invited to submit articles of interest or information to be published in the newsletter. Material must reach the Editor by the 20th of the month to insure publication in the next month's issue. Membership dues in the Piney Wood Model 'A' Ford Club are \$25.00 per year. Annual membership is required in MAFCA. MAFCA dues are \$50.00 per year (subject to change). Membership applications are available from the Club Membership Director or from our website (www.pineywoodmafc.com). The Piney Wood Model 'A' Club meetings are held on the 2nd Tuesday of every month (except December) at 7:00PM at the Valley Ranch Bar-B-Que & Grill Restaurant, at the corner of Spring Cypress & Tomball Parkway (FM249). Other clubs are encouraged to use articles & info from "The Ford Squeaks" as long as credit is given.

The Ford Squeaks Page 32 of 32