Q3 Training Programme/Course Name:

ANSWER C	HOICES	RESPONSES	
Data Storytelling		100.00%	3
TOTAL			3
#	OTHER (PLEASE SPECIFY)	DATE	
	There are no responses.		

Q4 Intake:

ANSWER CHOICES	RESPONSES	
June 2019	100.00%	3
TOTAL		3

#	OTHER (PLEASE SPECIFY MONTH/YEAR)	DATE
	There are no responses.	

Q5 Course Objectives:

Answered: 3 Skipped: 0



	VERY POOR	POOR	FAIR	GOOD	EXCELLENT	TOTAL	WEIGHTED AVERAGE
How would you rate the extent the course objectives have been achieved during the training?	0.00%	0.00%	0.00%	66.67%	33.33%	3	4.33

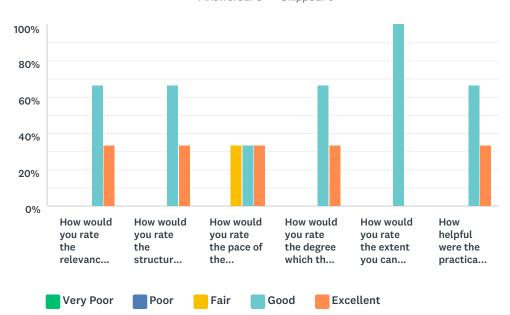
Q6 The effectiveness of the training programme:



	VERY POOR	POOR	FAIR	GOOD	EXCELLENT	TOTAL	WEIGHTED AVERAGE
Did the course content meet your expectations?	0.00%	0.00%	0.00%	66.67% 2	33.33% 1	3	4.33
How would you rate the extent which the course has enhanced your job performance from now on?	0.00%	0.00%	0.00%	33.33% 1	66.67% 2	3	4.67

Q7 The content of the training programme:

Answered: 3 Skipped: 0



	VERY POOR	POOR	FAIR	GOOD	EXCELLENT	TOTAL	WEIGHTED AVERAGE
How would you rate the relevance of the course content to your job?	0.00%	0.00%	0.00%	66.67% 2	33.33% 1	3	4.33
How would you rate the structure, sequencing and focus of the course content?	0.00%	0.00%	0.00%	66.67% 2	33.33% 1	3	4.33
How would you rate the pace of the training programme?	0.00%	0.00%	33.33% 1	33.33% 1	33.33% 1	3	4.00
How would you rate the degree which the course content have increased your knowledge and understanding of the topic?	0.00%	0.00%	0.00%	66.67% 2	33.33% 1	3	4.33
How would you rate the extent you can practically apply what you learnt during the training to your daily work?	0.00%	0.00%	0.00%	100.00%	0.00%	3	4.00
How helpful were the practical exercises/examples in reinforcing concepts taught during the training?	0.00%	0.00%	0.00%	66.67% 2	33.33%	3	4.33

Q8 Trainer(s):

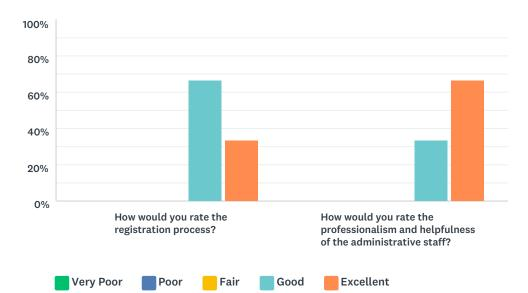
Answered: 3 Skipped: 0



	VERY POOR	POOR	FAIR	GOOD	EXCELLENT	TOTAL	WEIGHTED AVERAGE
How was your overall experience with the trainer(s)?	0.00%	0.00%	0.00%	66.67% 2	33.33% 1	3	4.33
How knowledgeable was the trainer(s) on the subject matter?	0.00%	0.00%	0.00%	66.67% 2	33.33% 1	3	4.33
How able was the trainer(s) at handling questions that were asked?	0.00%	0.00%	0.00%	66.67% 2	33.33% 1	3	4.33

Q9 Administration:

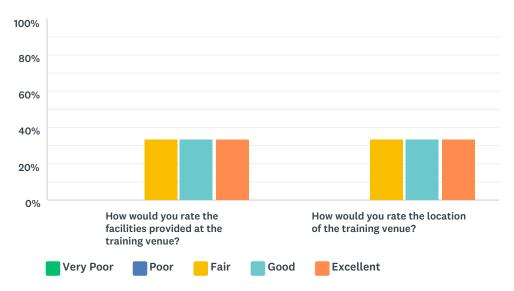
Answered: 3 Skipped: 0



	VERY POOR	POOR	FAIR	GOOD	EXCELLENT	TOTAL	WEIGHTED AVERAGE
How would you rate the registration process?	0.00%	0.00%	0.00%	66.67% 2	33.33% 1	3	4.33
How would you rate the professionalism and helpfulness of the administrative staff?	0.00%	0.00%	0.00%	33.33% 1	66.67% 2	3	4.67

Q10 Training Environment and Facilities:

Answered: 3 Skipped: 0



	VERY POOR	POOR	FAIR	GOOD	EXCELLENT	TOTAL	WEIGHTED AVERAGE
How would you rate the facilities provided at the training venue?	0.00%	0.00%	33.33% 1	33.33% 1	33.33% 1	3	4.00
How would you rate the location of the training venue?	0.00%	0.00%	33.33% 1	33.33% 1	33.33% 1	3	4.00

Q11 What was the most interesting thing that you learned from this training programme and why?

#	RESPONSES	DATE
1	how to choose charts and how to design. New approach	6/28/2019 4:45 PM
2	Less is more where sometimes beautiful visual will not hit the audience	6/28/2019 4:41 PM
3	Learn new things to get insight from data and focus to audience	6/28/2019 4:34 PM

Q12 What was the least interesting thing that you learned from this training programme and why?

#	RESPONSES	DATE
1	group assignment is not relevant in training	6/28/2019 4:45 PM
2	Principal.	6/28/2019 4:41 PM
3	How to visualize using any suggested tool	6/28/2019 4:34 PM

Q13 How do you anticipate to use the skills and knowledge you gain from the training programme?

#	RESPONSES	DATE
1	presenting data for buy-in	6/28/2019 4:45 PM
2	better presentation	6/28/2019 4:41 PM
3	For my presentation and dashboard (system)	6/28/2019 4:34 PM

Q14 Other Comments:

#	RESPONSES	DATE
1	Prayer room should be located nearer. Food is nice	6/28/2019 4:34 PM