
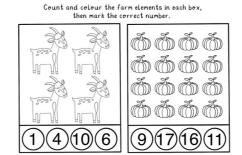



### ACTIVITY BOOK











This is a work of fiction. Names, characters, places, and incidents either are the product of the author's imagination or are used fictitiously. Any resemblance to actual persons, living or dead, events, or locales is entirely coincidental.

#### Printed in the UK

Copyright © 2021 by Martyn J. G. Ware

All rights reserved. No part of this book may be reproduced or used in any manner without written permission of the copyright owner except for the use of quotations in a book review. For more information: contact@hatman.co.uk

www.hatman.co.uk

Written by Martyn J. G. Ware Book illustrations by Lydia Farahat www.lydiagracestudios.com

### www.hatman.co.uk

also by Hatman:









### about the author



Hatman, poet, performer and children's book writer. Born in 1975, raised in London, England, but now resides in the leafy suburbs of Leicester. He has been working with young people for over 30 years. Hatman is also the father to 5 fantastic children who provide regular inspiration for his stories and poems.

Hatmans writing talent was first discovered at the age of 7 when he won his first class poetry competition. He has since gone on to write and perform in schools, colleges and on the London poetry scene over the last 30 years.

His work as an educator in SEN schools have led him to develop inclusive stories incorporating words and actions. His first book 'Moo went the cow' was a start of a new genre of books to include Makaton signs to relay the story..

As a dyslexic author, Hatman provides inspiration to to children and adults with his Positive Poetry which he aims to #InspireHumanity

### about the Illustrator



Lydia Farahat is a free-lance illustrator and arts, health & wellbeing practitioner. She illustrates for children's books and animated productions, and manages an online shop.

Lydia also runs a variety of art workshops for children, women and vulnerable people, as she has a passion for helping others develop their creativity.

You can find her work on www.lydiagracestudios.com or follow along with her tutorials on www.youtube.com/c/LydiaGraceStudios











## WWW.HATMANSHOP.COM

**NOW OPEN** 


www.hatmanshop.com





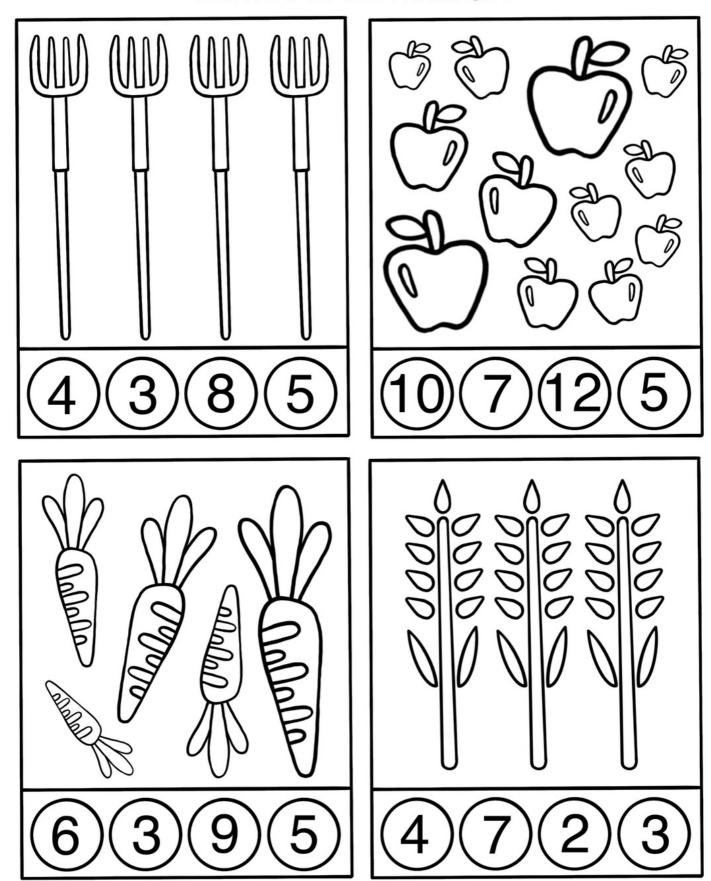
### Sleep under the stars

Colour the stars with 4 points yellow and those with 5 points orange




## COUNT & MARK

Count and colour the farm elements in each box, then mark the correct number.




## FORM MOZE


Can you help the farmer feed his chicks?





## COUNT & MARK

Count and colour the farm elements in each box, then mark the correct number.














Name: Date:



Can you help cow get to the trough?



#### Name:

### On the farm Match the sign

Draw a line matching the signs to the farm animals and vehicle







Pig













Goat







### SPOT THE DIFFERENCE

FIND 10 DIFFERENCES










### On the farm Matching

Draw a line to match the number with the correct number of farm elements



## FORM MOZE


Can you help the farmer feed his chicks?



### ON THE FARM

### Cut, sort and paste the names under the correct animal




















Dog

Cat

Cow

Birds


Butterfly

Pig

Rooster

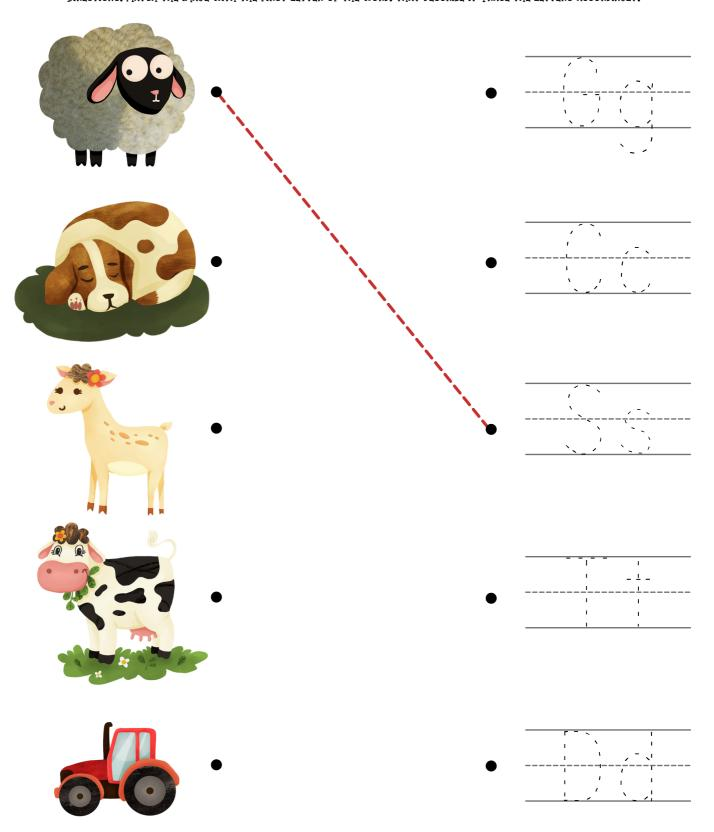
Sheep

Goat




# On the farm Match & Write

DIRECTIONS: MATCH THE IMAGE WITH THE FIRST LETTER OF THE WORD. THAT DESCRIBE IT TRACE THE LETTERS ACCORDINGLY.








## On the farm


Date:

### Match my shadow

Draw a line to help each animal or object find its shadow.









Name: Date:

# ON THE FARM TRACE THE NUMBERS


	•	•	•





### On the Farm Rhyming Words

Circle the word that rhymes with the word inside the box.



Pig

Leg

Wig

Cow

Red

How

Dog

Rod

Frog

Barn

Farm

Lane

Goat

Soap


Boat

Sheep

Leek


Beep







### ON THE FARM - WRITING

TRACE THE WORDS THEN WRITE THEM IN THE SPACE NEXT TO IT.








## ON THE FARM COUNT


Instructions: Write the total of each picture in the box below:





## FORM MOZE


Can you help the farmer feed his chicks?





### ON THE FARM - PATTERNS

#### IT'S PAT TASTIC

DIRECTIONS: COMPLETE THE PATTERNS BY CUT AND PASTING THE CORRECT PICTURE IN THE BOX.








# ON THE FARM ALPHABETICAL ORDER

Write the following words in alphabetical order:

Cow		
Tractor	2	
Rooster	3	
Goat	4	
Sheep	5	
Bird	6	
Goat	7	
Farmer	8	






Name:	Date:	

### ON THE FARM ABC ORDER

Directions: Cut out the words and glue them in the boxes in ABC order.



Goat


Rooster


Sheep

Cow

**Farmer** 

**Butterfly** 







## My first FARM

### ACTIVITY BOOK

Look inside

