


Pavers with EverBold $^{\rm @}$ Stay-True Technology









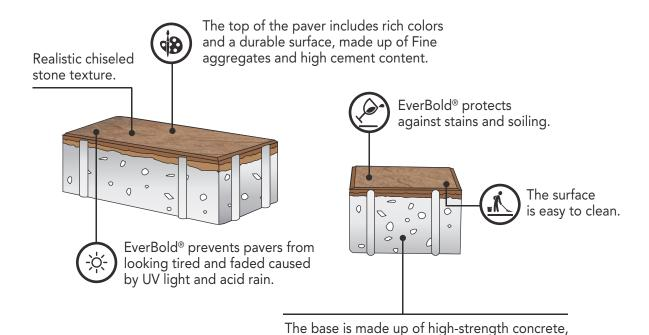


MADE **TO LAST**

The Sierra Collection is designed for outstanding durability, so you can have peace of mind every time you step outside.

The Sierra Collection with EverBold® stay-true technology enriches the paver color depth, extends color fastness over time, increases stain resistance, makes cleaning easier and has been laboratory proven to add UV protection that will keep your pavers looking like the day they were installed for many years.

THE EverBold® **DIFFERENCE**



providing long-lasting compressive strength.

RICH COLORS

Laboratory color results after pavers were exposed outdoors for over 3 years.



Without EverBold® With EverBold®



ACID RAIN

EverBold® improves resistance to acid rain which contributes to paver fading and general wear.



Without EverBold® With EverBold®

STAIN RESISTANT

EverBold® protects against stains, like mustard, wine, ketchup and coffee as tested below.

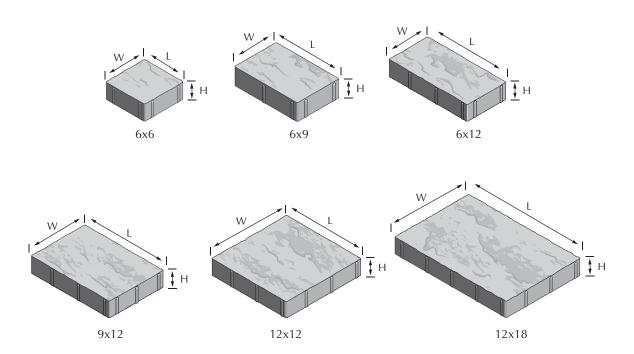






VERSATILE SHAPES

Available in six versatile shapes and sizes to create a variety of laying pattern options.



Name	Metric Units	U.S. Customary Units	Weight	Units/Pallet	Sq. Ft./Pallet
6x6	148mm W x 148mm L x 60mm H	5.83" W x 5.83" L x 2.375" H	7 lbs	448	108
6x9	148mm W x 223mm L x 60mm H	5.83" W x 8.78" L x 2.375" H	9.4 lbs	280	100
6x12	148mm W x 298mm L x 60mm H	5.83" W x 11.73" L x 2.375" H	13.5 lbs	224	108
9x12	223mm W x 298mm L x 60mm H	8.78" W x 11.73" L x 2.375" H	18.75 lbs	160	115
12x12	298mm W x 298mm L x 60mm H	11.73" W x 11.73" L x 2.375" H	20 lbs	128	122
12x18	298mm W x 448mm L x 60mm H	11.73" W x 17.64" L x 2.375" H	37.5 lbs	64	92
For design consideration add 1.5mm or .06" to the W and L dimensions to allow for the spacers.					

REALISTIC CHISELED FACE DESIGN

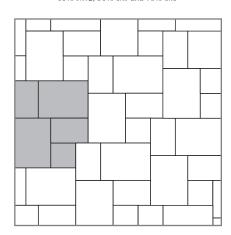
The chiseled face design and subtle color blends add to the look of natural stone.



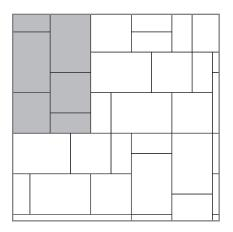
VARIETY OF PATTERNS

For larger images of these patterns please visit basalite.com/products/ sierra-collection.


Sierra Collection 3 Piece Pattern #1 60% 9x12, 30% 6x9 and 10% 6x6



Sierra Collection 3 Piece Pattern #2 50% 12x18, 33% 12x12 and 17% 6x12

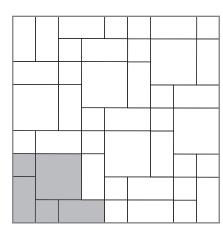


Sierra Collection 3 Piece Pattern #3 38% 9x12, 38% 6x9 and 24% 6x6

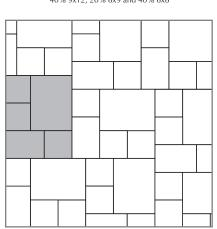


Sierra Collection 3 Piece Pattern #4


40% 12x12, 40% 6x12 and 20% 6x6



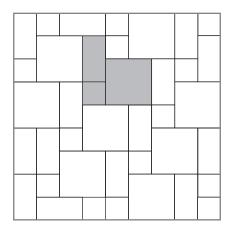
Sierra Collection 3 Piece Pattern #5 40% 9x12, 20% 6x9 and 40% 6x6



Sierra Collection 3 Piece Pattern #6 50% 12x12, 38% 6x9 and 12% 6x6



Sierra Collection 3 Piece Pattern #7 57% 12x12, 29% 6x12 and 14% 6x6



Sierra Collection 3 Piece Pattern #8

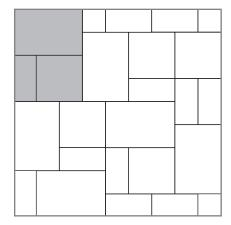
50% 12x18, 33% 12x12 and 17% 6x12

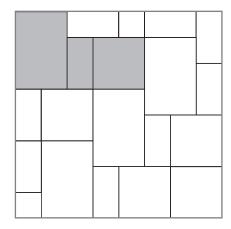
Sierra Collection 3 Piece Pattern #9

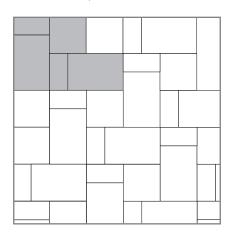
50% 12x18, 33% 12x12 and 17% 6x12

Sierra Collection 3 Piece Pattern #10

60% 12x18, 20% 12x12 and 20% 6x12







Sierra Collection 3 Piece Pattern #11

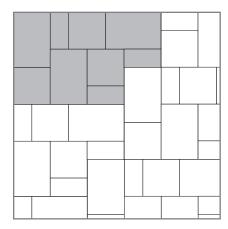
50% 12x18, 33% 12x12 and 17% 6x12

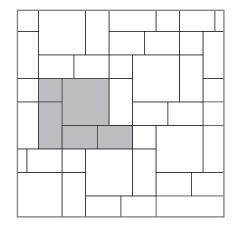
Sierra Collection 4 Piece Pattern #1

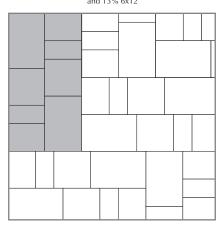
40% 12x12, 20% 6x12, 30% 6x9 and 10% 6x6

Sierra Collection 4 Piece Pattern #2

40% 12x18, 27% 12x12, 20% 9x12 and 13% 6x12









Sierra Collection 4 Piece Pattern #3

40% 12x12, 20% 6x12, 30% 6x9 and 10% 6x6



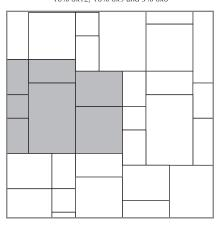
Sierra Collection 6 Piece Pattern #1


40% 12x18, 13% 12x12, 20% 9x12, 13% 6x12, 10% 6x9 and 4% 6x6



Sierra Collection 6 Piece Pattern #2

32% 12x18, 21% 12x12, 16% 9x12, 10% 6x12, 16% 6x9 and 5% 6x6







605 Industrial Way Dixon, CA 95620 800-776-6690

11888 West Linne Rd. Tracy, CA 95376 800-776-6690

1201 Golden State Blvd. 355 Greg Street Selma, CA 93662 559-896-0753

Sparks, NV 89431 775-358-1200

ALBERTA • BRITISH COLUMBIA • CALIFORNIA • COLORADO • IDAHO • NEVADA • OREGON • WASHINGTON • WYOMING

©2018 Basalite® Concrete Products, LLC. All trademarks ® are registered trademarks. BA578 15,000 12/10/2018









