

How to Draw a Bat



Start with an oval shape. It's best to start with pencils so ou can erase laer.



Draw 2 arms sticking out on each side. This will be the start of the wings.




Draw lines down from the ends of the arms.




Draw 2 more lines down from the ends of each arm like fingers.



Connect the bottoms of all the fingers to the body with upside-down U shapes.



Add Feet.



Add triangle ears and a face. And trace over pencil lines with pen.

