How to Draw Maud the Koala



1 Draw a pillow shape.



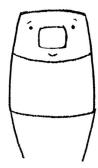
2 Make a tiny dot in the center.




3 Draw a curved line going thru the dot.




4 Draw a big square nose, 2 dotty eyes, eyebrows and a mouth.




5 The legs start at the corners of the pillow shape.




6 The feet are ovals.
Draw lines to show pants and socks.



7 The arms start at the neckline.



8 Maud has three fingers and a thumb on each hand.



Start at the top corners and add big bushy ears.

