
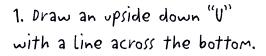
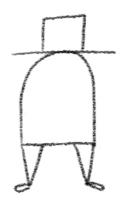

How to Draw a Leprechaun



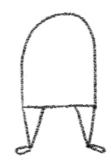




3. Draw a square on top for a hat and a line for the brim.




5. Add 2 arms.



2. Make 2 skinny triangles for legs and add some feet.



4. Give him some hair, a beard and a face.



6. Give your leprechaun a pot of gold and a rainbow!