
How to Draw a Penguin



1. Draw an big upside down U.




2. Draw a line across the bottom.


Then draw a smaller upside down
U inside like shown.




3. Add two dotty eyes and a triangle for a beak.



4. Add two wings. And three toes for each foot.



5. Connect the toes.



6. Now draw some penguin Friends and have a penguin party!